**Contra Costa County** 

# Area Plan

July 1, 2024 to June 30, 2028



## **Employment & Human Services Department**

Area Agency on Aging 400 Ellinwood Way, Pleasant Hill, CA 94523 925-229-8434

https://ehsd.org/elderly-disabled/area-agency-on-aging/



Intentionally Left Blank

## **Table of Contents**

2024-2028 4-YEAR AREA PLAN REQUIRED COMPONENTS CHECKLIST	3
AREA PLAN UPDATE (APU) CHECKLIST	4
TRANSMITTAL LETTER	5
SECTION 1. MISSION STATEMENT	6
SECTION 2. DESCRIPTION OF THE PLANNING AND SERVICE AREA (PSA)	6
SECTION 3. DESCRIPTION OF THE AREA AGENCY ON AGING (AAA)	14
SECTION 4. PLANNING PROCESS & ESTABLISHING PRIORITIES	
SECTION 5. NEEDS ASSESSMENT & TARGETING	19
SECTION 6. PRIORITY SERVICES & PUBLIC HEARINGS	
SECTION 7. AREA PLAN NARRATIVE GOALS & OBJECTIVES	
SECTION 8. SERVICE UNIT PLAN (SUP)	29
SECTION 9. SENIOR CENTERS & FOCAL POINTS	57
SECTION 10. FAMILY CAREGIVER SUPPORT PROGRAM	
SECTION 11. LEGAL ASSISTANCE	
SECTION 12. DISASTER PREPAREDNESS	66
SECTION 13. NOTICE OF INTENT TO PROVIDE DIRECT SERVICES	69
SECTION 14. REQUEST FOR APPROVAL TO PROVIDE DIRECT SERVICES	70
SECTION 15. GOVERNING BOARD	
SECTION 16. ADVISORY COUNCIL	72
SECTION 17. MULTIPURPOSE SENIOR CENTER ACQUISTION OR CONSTRUCTION COMPLIANCE REVIEW	75
SECTION 18. ORGANIZATION CHART (SAMPLE)	76
SECTION 19. ASSURANCES	77
ATTACHMENT A. CONTRA COSTA MPA LOCAL PLAYBOOK STRATEGIES	84
ATTACHMENT B. FOCUS GROUP FEEDBACK SUMMARIES	87

## 2024-2028 4-YEAR AREA PLAN REQUIRED COMPONENTS CHECKLIST

To ensure all required components are included, "X" mark the far-right column boxes. Enclose a copy of the checklist with your Area Plan; submit this form with the Area Plan due 5-1-24 only

Section	Four-Year Area Plan Components	4-Year Plan
TL	Transmittal Letter – Can be electronically signed and verified, email signed letter or pdf copy of original signed letter can be sent to areaplan @aging.ca.gov	
1	Mission Statement	
2	Description of the Planning and Service Area (PSA)	
3	Description of the Area Agency on Aging (AAA)	
4	Planning Process & Establishing Priorities & Identification of Priorities	
5	Needs Assessment & Targeting	
6	Priority Services & Public Hearings	
7	Area Plan Narrative Goals and Objectives:	
7	Title IIIB Funded Program Development (PD) Objectives	
7	Title IIIB Funded Coordination (C) Objectives	
7	System-Building and Administrative Goals & Objectives	
8	Service Unit Plan (SUP) and Long-Term Care Ombudsman Outcomes	
9	Senior Centers and Focal Points	
10	Title III E Family Caregiver Support Program	
11	Legal Assistance	
12	Disaster Preparedness	
13	Notice of Intent to Provide Direct Services	
14	Request for Approval to Provide Direct Services	
15	Governing Board	
16	Advisory Council	
17	Multipurpose Senior Center Acquisition or Construction Compliance Review	
18	Organization Chart	
19	Assurances	

PSA	7	
-----	---	--

## AREA PLAN UPDATE (APU) CHECKLIST

Check one: ☐ FY25-26 ☐ FY 26-27 ☐ FY 27-28

Use for APUs only

AP Guidance Section	APU Components (Update/Submit A through G) ANNUALLY:	Check if Included
n/a	A) Transmittal Letter- (submit by email with electronic or scanned original signatures)	
n/a	B) APU- (submit entire APU electronically only)	
2, 3, or 4	C) Estimate- of the number of lower income minority older individuals in the PSA for the coming year	
6	D) Priority Services and Public Hearings	
n/a	E) Annual Budget, should match Org. Chart	
8	F) Service Unit Plan (SUP) and LTC Ombudsman Program Outcomes	
11	G) Legal Assistance	

AP Guidance	APU Components (To be attached to the APU)	Mark C	Mark N/C for Not	
Section	Update/Submit the following only if there has been a CHANGE to the section that was not included in the 2024-2028 Area Plan:	Changed	Changed	
1	Mission Statement			
5	Needs Assessment/Targeting			
7	AP Narrative Objectives:			
7	System-Building and Administration			
7	Title IIIB-Funded Programs			
7	<ul> <li>Title IIIB-Program Development/Coordination (PD or C)</li> </ul>			
7	Title IIIC-1 or Title IIIC-2			
7	Title IIID-Evidence Based			
7	HICAP Program			
9	Senior Centers and Focal Points			
10	Title IIIE-Family Caregiver Support Program			
12	Disaster Preparedness			
13	Notice of Intent to Provide Direct Services			
14	Request for Approval to Provide Direct Services			
15	Governing Board			
16	Advisory Council			
17	Multipurpose Senior Center Acquisition or Construction			
18	Organizational Chart(s) (Must match Budget)			
19	Assurances			

#### TRANSMITTAL LETTER

## 2024-2028 Four Year Area Plan/ Annual Update

Check <u>one</u> : ⊠	FY 24-25	☐ <b>FY 25-26</b> [	☐ FY 26-27	FY 27-28

AAA Name: <u>Contra Costa County</u>	PSA <u>7</u>
--------------------------------------	--------------

This Area Plan is hereby submitted to the California Department of Aging for approval. The Governing Board and the Advisory Council have each had the opportunity to participate in the planning process and to review and comment on the Area Plan. The Governing Board, Advisory Council, and Area Agency Director actively support the planning and development of community-based systems of care and will ensure compliance with the assurances set forth in this Area Plan. The undersigned recognize the responsibility within each community to establish systems in order to address the care needs of older individuals and their family caregivers in this planning and service area.

1.			
	Federal Glover	Date	
	Chair, Board of Supervisors		
2.			
	Jill Kleiner	Date	
	President, Advisory Council on Aging		
3.			
	Marla Stuart	Date	
	Director, Employment & Human Services		

<b>PSA</b>	7	
<b>P5A</b>	7	

### **SECTION 1. MISSION STATEMENT**

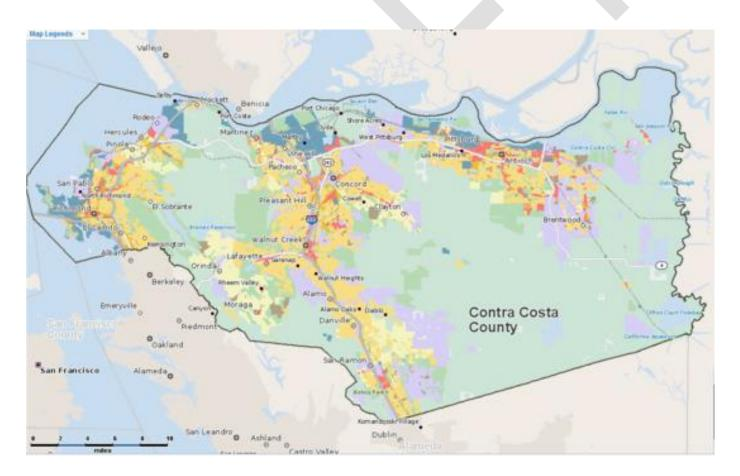
The mission of the Contra Costa County Area Agency on Aging (AAA) is to provide leadership in addressing issues that relate to older and disabled Californians; to develop community-based systems of care that provide services that support independence within California's interdependent society and protect the quality of life of older persons and persons with functional impairments; and to promote citizen involvement in the planning and delivery of services.

The AAA accomplishes its mission by:

- Building coalitions and working collaboratively with partners to develop a comprehensive system of services and support for older persons, adults with disabilities, and family and informal caregivers.
- Developing, funding, and implementing programs and services in coordination with community-based providers.
- Assessing the needs of the client population and ensuring services are accessible, available, affordable, equitable, and reliable.
- Responding to the unique and changing needs of a diverse client population by planning and developing new programs, educating the public about resources, and delivering services that are equitable and inclusive.
- Advocating for policy changes to create meaningful improvements in the lives of individuals
  as they age and facilitating their ability to live independently and thrive in later life.
- Providing direct services that include the involvement of older adult volunteers.
- Facilitating an "Age Friendly" partnership, policy development, and community and capacity building efforts to strengthen the service system that supports older adults, persons with disabilities, and family caregivers.

## **SECTION 2. DESCRIPTION OF THE PLANNING AND SERVICE AREA (PSA)**

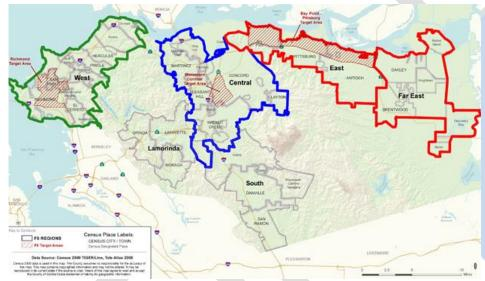
The State of California designated Contra Costa County, in its entirety, as Planning and Service Area #7 (PSA 7). It has a land area of 716.9 square miles, ranking it the 51st largest out of 58 counties in California by total area, according to the United States Census Bureau. Contra Costa is one of the nine Bay Area counties, which include Alameda, Marin, Napa, San Francisco, San Mateo, Santa Clara, Solano, and Sonoma. It is the third most populous and third largest county among these Bay Area counties. Contra Costa has 19 incorporated cities and is bordered by the San Francisco Bay to the West, San Pablo Bay and the Sacramento River Delta to the North, San Joaquin County to the East, and Alameda County to the South. Areas of the county that border water are where the heaviest industries are located, including several oil refineries and chemical plants along the Bay and Delta areas. The most inland areas are the remaining rural portions of the county, which have been greatly reduced to make way for suburban development.



<sup>&</sup>lt;sup>1</sup> U.S. Census Bureau. https://data.census.gov/profile/Contra Costa County, California?g=050XX00US06013

Contra Costa is the 9<sup>th</sup> most populous county in the state with an estimated population of 1,165,927 as of the 2020 Census.<sup>2</sup> This represents an 11% increase from the 2010 decennial count of 1,049,025 residents. As of July 1, 2022, the county's estimated population shows a slight decline of -0.8% from its 2020 base year.<sup>3</sup> Residents of the county are diverse and has become more so in the last decade, registering a diversity index of 73% in 2020, which measures the probability that two people chosen at random will be from different racial and ethnic groups. Contra Costa's diversity ranking moved up from eighth place out of 58 counties in California in 2010 to fourth place in 2020. From a five-year average (2018-2022), there are 408,537 estimated households in the county, of which 36.3% have residents aged 5 years and older who speak a language other than English at home.<sup>4</sup> During this period, more than one out of every four (27.0%) residents identify as Hispanic/Latinx and 31.4% are Black, American Indian and Alaskan Native, Asian, or Native Hawaiian and other Pacific Islander.<sup>5</sup>

Hills delineate Contra Costa into three distinct regions that span urban, suburban, and rural geography: East, West, and Central County. Variability in socioeconomic, infrastructure, and demographic characteristics define each region, as shown in Table 1.



#### **CONTRA COSTA COUNTY REGIONS:**

EAST COUNTY: Cities of Antioch, Bay Point, Brentwood, Oakley, Pittsburg, and unincorporated areas of Bethel Island, Byron, Discovery Bay, and Knightsen CENTRAL COUNTY: Cities of Clayton, Concord, Danville, Lafayette, Martinez, Moraga, Orinda, Pleasant Hill, San Ramon, Walnut Creek, and unincorporated areas of Alamo, Clayton, Clyde and Rheem

<u>WEST COUNTY:</u> Cities of El Cerrito, Hercules Pinole, Richmond, San Pablo, and the unincorporated areas of Crockett, El Sobrante, Kensington, Port Costa, and Rodeo

West County is the most urbanized section of the county with Richmond as its largest city. The region has an estimated population of 270,382 residents, approximately 22% of which are persons aged 60 years and older. The median age of 39.2 years is younger than that of the county's 40.5 years. West County is the most diverse region in Contra Costa. Almost 38% of its population is

<sup>&</sup>lt;sup>2</sup> U.S. Census Bureau. Population 60 Years and Over in the United States. American Community Survey, ACS 5-Year Estimates Subject Tables, Table S0102, 2022, https://data.census.gov/table/ACSST5Y2022.S0102?q=California Populations and People&t=Older Population&g=040XX00US06,06\$0500000

U.S. Census Bureau. Quick Facts, Contra Costa County, CA.
 <a href="https://www.census.gov/quickfacts/fact/table/contracostacentrecdpcalifornia,contracostacountycalifornia/PST045223">https://www.census.gov/quickfacts/fact/table/contracostacentrecdpcalifornia,contracostacountycalifornia/PST045223</a>
 Ibid.

<sup>&</sup>lt;sup>5</sup> Ibid

<sup>&</sup>lt;sup>6</sup> U.S. Census Bureau. Profile West Contra Costa CCD, Contra Costa County, California. https://data.census.gov/profile/West\_Contra\_Costa\_CCD, Contra\_Costa\_County, California?g=060XX00US0601393620

of Hispanic/ Latinx descent, compared to 27% countywide. West region's median household income of \$95,970 is the lowest in Contra Costa, compared to the county's median household income of \$120,061.

Table 1. Population by Age and Sex by Region (2020), Contra Costa County, CA<sup>9</sup>

		WEST			CENTRAL		EAST		CONTRA COSTA COUNTY			
Age in Years	Male	Female	Total	Male	Female	Total	Male	Female	Total	Male	Female	Total
85 and Over	1,485	3,270	4,755	5,223	8,044	13,267	1,018	986	2,004	8,804	14,454	23,258
80 to 84	2,007	2,363	4,370	4,705	6,980	11,685	824	1,168	1,992	9,281	12,720	22,001
75 to 79	3,176	4,011	7,187	7,772	9,874	17,646	1,816	2,455	4,271	14,551	19,076	33,627
70 to 74	4,855	6,068	10,923	11,473	12,978	24,451	2,880	3,437	6,317	23,603	27,106	50,709
65 to 69	7,050	8,544	15,594	13,010	15,077	28,087	2,773	3,039	5,812	28,064	32,648	60,712
60 to 64	7,779	8,698	16,477	15,730	16,494	32,224	4,439	4,706	9,145	35,266	37,402	72,668
55 to 59	8,025	8,602	16,627	19,175	18,245	37,420	4,996	5,046	10,042	40,071	40,357	80,428
50 to 54	8,486	8,872	17,358	17,799	17,578	35,377	5,395	5,477	10,872	40,361	40,385	80,746
45 to 49	8,752	9,033	17,785	17,130	17,759	34,889	4,886	4,843	9,729	39,336	39,931	79,267
40 to 44	9,845	10,071	19,916	16,588	16,560	33,148	4,588	5,065	9,653	39,157	40,659	79,816
35 to 39	9,675	9,953	19,628	18,463	16,803	35,266	4,970	4,434	9,404	40,944	40,226	81,170
30 to 34	10,388	10,556	20,944	15,112	14,794	29,906	3,685	4,520	8,205	37,315	37,182	74,497
25 to 29	8,991	8,718	17,709	14,312	12,960	27,272	4,007	4,402	8,409	35,439	34,147	69,586
20 to 24	8,478	7,806	16,284	12,530	13,270	25,800	4,717	4,345	9,062	34,647	33,337	67,984
15 to 19	8,799	7,523	16,322	15,664	14,769	30,433	6,008	5,979	11,987	39,108	36,891	75,999
10 to 14	8,621	8,252	16,873	16,590	14,140	30,730	5,454	6,139	11,593	39,544	37,941	77,485
5 to 9	8,195	8,184	16,379	15,010	13,731	28,741	4,908	4,619	9,527	35,579	34,287	69,866
Under 5	6,783	6,745	13,528	14,124	13,130	27,254	4,137	3,414	7,551	32,004	30,825	62,829
Total	131,390	137,269	268,659	250,410	253,186	503,596	71,501	74,074	145,575	573,074	589,574	1,162,648
Total Population*		270,382		507,758		144,793		1,165,927				
Median Age		39.2		42.5		38.5		40.5				
Median Household Income		\$95,970			\$141,560		\$128,843		\$120,061			
Bachelor's Degree or Higher		36.4%		57.9%		32.3%		45.1%				
Employment Rate	62.0%			61.5%		60.4%		61.2%				
Total Housing Units	95,813			201,852		48,184		423,342				
No Health Care Coverage	6.7%		3.2%		3.3%		4.4%					
Hispanic/Latino Pop Any Race		102,038		84,268		42,477		314,900				
Hispanic/Latino % of Pop		37.7%			16.6%			29.3%			27.0%	

<sup>\*</sup>Discrepancies due to margin of error

Central County is considered the most affluent region of Contra Costa and is sometimes further delineated by "South County" to cover the communities of Danville, San Ramon and Alamo and Lamorinda (Lafayette, Moraga, Orinda) to the west. Central County is the frontrunner in almost all indicators (Table 1), including median age (42.5 years vs 40.5 years for the county), median income (\$141,560 vs \$120,061 for the county), and residents with a bachelor's degree or higher (58% vs 45% for the county). The area, however, is not as diverse as the other regions, with only 17% of its residents identifying as Hispanic/Latinx, compared to 27% for the county. One out of every four residents (25%) in the Central region are persons aged 60 years and older, the highest in the county. Areas along major freeways are hubs for business parks and commercial centers.

<sup>&</sup>lt;sup>7</sup> Ibid.

<sup>8</sup> Ibid

<sup>&</sup>lt;sup>9</sup> U.S. Census Bureau. Census Bureau Profiles. <a href="https://data.census.gov/profile/Contra\_Costa\_County,\_California?g="https://data.census.gov/profile/Contra\_Costa\_County,\_California?g="https://data.census.gov/profile/Contra\_Costa\_County,\_California?g="https://data.census.gov/profile/Contra\_Costa\_County,\_California?g="https://data.census.gov/profile/Contra\_Costa\_County,\_California?g="https://data.census.gov/profile/Contra\_Costa\_County,\_California?g="https://data.census.gov/profile/Contra\_Costa\_County,\_California?g="https://data.census.gov/profile/Contra\_Costa\_County,\_California?g="https://data.census.gov/profile/Contra\_Costa\_County,\_California?g="https://data.census.gov/profile/Contra\_Costa\_County,\_California?g="https://data.census.gov/profile/Contra\_Costa\_County,\_California?g="https://data.census.gov/profile/Contra\_Costa\_County,\_California?g="https://data.census.gov/profile/Contra\_Costa\_County,\_California?g="https://data.census.gov/profile/Contra\_Costa\_County,\_California?g="https://data.census.gov/profile/Contra\_Costa\_County,\_California?g="https://data.census.gov/profile/Contra\_Costa\_County,\_California?g="https://data.census.gov/profile/Contra\_Costa\_County,\_California?g="https://data.census.gov/profile/Contra\_Costa\_County,\_California?g="https://data.census.gov/profile/Contra\_Costa\_County,\_California?g="https://data.census.gov/profile/Contra\_Costa\_County,\_California.gov/profile/Contra\_Costa\_County,\_California.gov/profile/Contra\_Costa\_County,\_California.gov/profile/Contra\_Costa\_County,\_California.gov/profile/Contra\_Costa\_County,\_California.gov/profile/Contra\_Costa\_County,\_California.gov/profile/Contra\_Costa\_County,\_California.gov/profile/Contra\_Costa\_County,\_California.gov/profile/Contra\_Costa\_County,\_California.gov/profile/Contra\_Costa\_County,\_California.gov/profile/Contra\_Costa\_County,\_California.gov/profile/Contra\_Costa\_County,\_California.gov/profile/Contra\_Costa\_County,\_California.gov/profile/Contra\_Costa\_County,\_California.gov/profile/Contra\_Costa\_County,\_California.gov/profile/Contra\_Costa\_County,\_Cal

<sup>&</sup>lt;sup>10</sup> Ibid.

<sup>&</sup>lt;sup>11</sup> Ibid.

East County has the lowest population in Contra Costa, yet it is home to some of the fastest growing jurisdictions in the county and the Bay Area. The Association of Bay Area Governments (ABAG) ranked Brentwood, Oakley, and Pittsburg as the 4<sup>th</sup>, 5<sup>th</sup>, and 10<sup>th</sup> fastest growing municipalities in the Bay Area, respectively, and the only cities in Contra Costa County on ABAG's top 10 list.<sup>12</sup> Its population is estimated at 144,793 with a median age of 38.5 years old (40.5 years in the county), the youngest in Contra Costa.<sup>13</sup> Twenty-two percent of East County residents are 60 years and older, slightly lower than the county's 23%, while 29.3% of the region's population are Hispanic/Latinx of any age (27% in the county).<sup>14</sup> The median household income in East County is \$128,843, compared to Contra Costa's median income of \$120,061. The relative affordability of housing in East County has contributed to the region's rapid growth, yet the region's infrastructure has not kept pace with this development, including transit services, resulting in some of the county's working-age adults driving long distances to get to their jobs.

#### Persons Aged 60 Years and Older in Contra Costa County

Community-based services for older adults throughout the United States are primarily funded through the Older Americans Act (OAA). The OAA is a federal law passed by Congress in 1965 to respond to the lack of community social services for older individuals and to improve the status of older Americans nationwide. State Units on Aging administer and oversee the implementation of the OAA. In California, the California Department of Aging (CDA) fulfills this role and works with the AAAs to implement OAA programs and services at the local level. CDA passes down OAA funding to the AAAs using an Intrastate Funding Formula (IFF), which factors population size, low-income status, racial minority background, geographically isolated (rural residence), etc. of residents aged 60 and older in the PSA. Based on CDA's 2023 release of the Population Demographic Projections by County and by PSA for the Intrastate Funding Formula report, persons aged 60 years and older in Contra Costa County have the following attributes:

- Projected population aged 60 and older: 296,731
- Minority population aged 60 and older: 128,463 (43%)
- Low-Income aged 60 and older: 21,910 (7%)
- Medi-Cal Eligible aged 60 and older: 45,120 (15%)
- Geographically Isolated aged 60 and older: 1,769 (0.6%)
- Lives alone aged 60 and older: 49,350 (17%)
- Non-English speaking aged 60 and older: 6,000 (2%)

An exploration of CalSAWS data<sup>15</sup> provides further understanding of the geographic and demographic spread of lower-income Contra Costa residents. CalSAWS is a state online platform that supports the administration of welfare programs in California, including Medi-Cal, CalFresh, CalWorks, General Assistance/General Relief, Foster Care, and Case Management. CalSAWS data shows 51,502 individuals aged 60 and over who are currently active in Medi-Cal or CalFresh

<sup>&</sup>lt;sup>12</sup> Association of Bay Area Governments. (June 5, 2018). The Bay Area's Fastest Growing Cities and Towns. https://abag.ca.gov/news/bay-areas-fastest-growing-cities-and-towns

U.S. Census Bureau. Profile East Contra Costa CCD, Contra Costa County, California.
 <a href="https://data.census.gov/profile/East\_Contra\_Costa\_CCD">https://data.census.gov/profile/East\_Contra\_Costa\_CCD</a>, Contra\_Costa\_County, California?g=060XX00US0601390780
 Ibid.

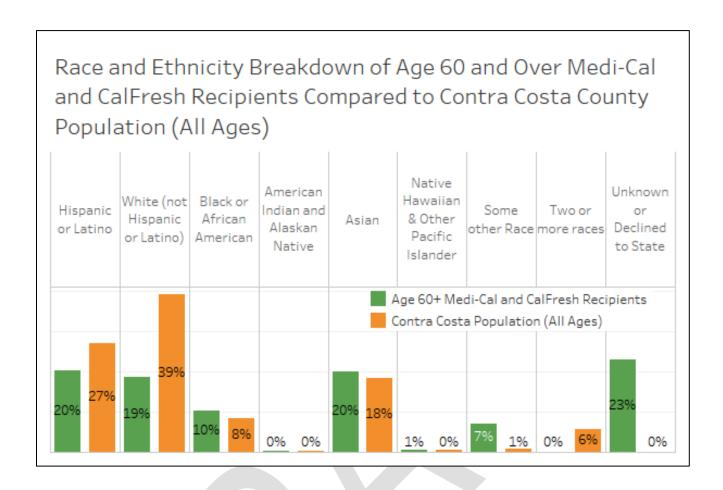
<sup>&</sup>lt;sup>15</sup> CalSAWS PERS and PERS\_RACE tables. Data pulled 2.21.2024.

(or both programs) in Contra Costa County. Medi-Cal and CalFresh recipient data was used as a proxy to determine low-income individuals in the county because crosstabs are not available in the U.S. Census data for the age 60+ population in poverty by race and ethnicity. It is important to note that both Medi-Cal and CalFresh eligibility rules may allow specific individuals age 60+ to qualify for these programs even if their income exceeds 100% of the Federal Poverty Level. The table below shows the number of unduplicated Medi-Cal and CalFresh recipients aged 60+ in Contra Costa County broken down by primary race and ethnicity categories.

Race and Ethnicity of Age 60 and Over Medi-Cal and CalFresh Recipients in						
Contra Costa County						
	Count	% of Total				
Hispanic or Latino	10,435	20%				
White (not Hispanic or Latino)	9,622	19%				
Black or African American	5,299	10%				
American Indian and Alaskan Native	107	0%				
Asian	10,224	20%				
Native Hawaiian & Other Pacific Islander	333	1%				
Some other Race	3,672	7%				
Two or more races	0	0%				
Unknown or Declined to State	11,810	23%				
Grand Total	51,502	100%				

The following chart compares the race/ethnicity percentage breakdown for the 60+ Medi-Cal and CalFresh recipients with the rest of the County population<sup>16</sup>. The chart shows that Asian and Black/African American adults aged 60+ receive CalFresh and Medi-Cal at rates higher than the proportion of their population for all ages in the county. While 18% of the county's population are Asian of all ages, 20% of CalFresh and/or Medi-Cal recipients are Asian aged 60 years and above. Black/African Americans of all ages make up 8% of the population in Contra Costa, while 10% of of this racial group aged 60+ receive CalFresh and Medi-Cal.

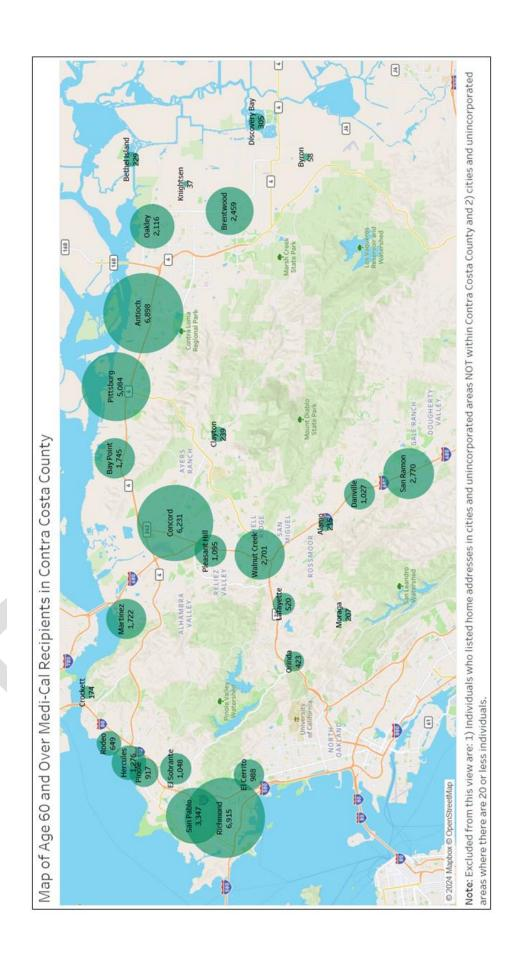
<sup>&</sup>lt;sup>16</sup> Census 2020 Redistricting Data, Table PL 94-171: Census - Table Results



According to the U.S. Census<sup>17</sup>, there are approximately 19,362 individuals in Contra Costa age 60 and over (+/- 1,236 margin of error) who are "below the poverty level." There are currently 51,502 individuals age 60+ presently enrolled in Medi-Cal and CalFresh in Contra Costa, compared to the estimated 19,362 individuals age 60+ "below the poverty level" based on Census estimates. The map below plots the location of the age 60+ Medi-Cal and CalFresh individuals across the county based on CalSAWS data.<sup>18</sup> This map view suggests that Richmond, Antioch, Concord, and Pittsburg have the highest counts of individuals in this category.

U.S. Census Bureau. 2022 American Community Survey 5-Year Estimates, Poverty Status in the Past 12 Months, Table S1701:
Census - Table Results

<sup>&</sup>lt;sup>18</sup> CalSAWS PERS and PERS\_RACE tables. Data pulled 2.21.2024.



## **SECTION 3. DESCRIPTION OF THE AREA AGENCY ON AGING (AAA)**

On May 20, 1975, the Board of Supervisors was designated as the governing body for the Area Agency on Aging (AAA) for Contra Costa County. By September of that year, the California Department of Aging (CDA) granted the County its first contract to deliver Older Americans Act (OAA) programs for Planning and Service Area 7 (PSA 7). During this first agreement with CDA, the Board of Supervisors established the Advisory Council on Aging (ACOA) and appointed the County's Employment and Human Services Department (EHSD) to institute and administer the AAA within its department.

#### **Contra Costa County Advisory Council on Aging**

The ACOA's membership is composed of 40 seats: 19 seats represented by City jurisdictions, 20 seats reserved for members at large, and one seat assigned for the Nutrition Council. All seats are approved and appointed by the County Board of Supervisors. The ACOA is the advisory body to the Board of Supervisors representing older adults, persons with disabilities, and family caregivers in Contra Costa. The ACOA supports the AAA in ensuring that Contra Costa has a well-coordinated and robust service system to enable its residents to age successfully in the community. The ACOA provides leadership and advocacy on behalf of older persons and serves as a channel of communication and information on aging issues. Three ACOA members currently serve on the California Senior Legislature to help author and advocate for bills affecting older adults and the disabled across the State. The ACOA follows the guidelines set forth in the Brown Act.

The ACOA has many ways for the community to be involved and all committees and workgroups are open to the public, with public comment time set aside on all agendas. Its committees consist of the Executive Committee, Planning Committee, and Membership Committee. The Planning Committee provides input in assessing the needs of the community and establishing goals, objectives, and priorities for the Area Plan.

The ACOA also has the following workgroups (open membership):

- Health
- Housing
- Legislative
- Technology
- Transportation

#### **Contra Costa County Area Agency on Aging**

The AAA is one of the divisions within EHSD's Aging and Adult Services (AAS) Bureau. AAS is a major branch within EHSD, which also oversees Adult Protective Services, General Assistance, In-Home Support Services, Public Administrator Office, Public Authority, and a division supporting the Enhanced Care Management program with Contra Costa County Health Services Agency. The AAA serves as the county's hub for coordinating and funding programs and services that enhance the lives of older adults, persons with disabilities, and unpaid family caregivers in Contra Costa by supporting their ability to age in the community with dignity and purpose for as long as possible. As the administrator of Older Americans Act, Older Californians Act, and other state and federal

programs, the AAA supports these populations through direct service delivery and contracts with community-based agencies. Working together with the ACOA, the AAA has the overall responsibility of developing and implementing a comprehensive and integrated community-based service system in the county. It is in this capacity that the Board of Supervisors entrusted EHSD, via the AAA, to lead the planning and development of Contra Costa's Master Plan for Aging (MPA) Local Playbook and coordinate the implementation of its goals and strategies.



#### **SECTION 4. PLANNING PROCESS & ESTABLISHING PRIORITIES**

## **Master Plan for Aging Local Playbook**

PSA 7's Area Plan for 2024-2028 priorities were informed by the development of Contra Costa's Master Plan for Aging (MPA) Local Playbook. The MPA is an unprecedented undertaking initiated by Governor Gavin Newsom to prioritize older individuals and persons with disabilities in California. The Governor's passage of Executive Order N-14-19 in June 2019 prompted a statewide planning process that brought together subject-matter experts, government agencies, policymakers, service providers, and persons with lived experience. The result is California's MPA, a 10-year blueprint to prepare the state for its rapidly aging population and to maintain its leadership in aging, disability, and equity through five bold goals:

- Housing for all ages and stages
- Health reimagined
- Equity and inclusion, not isolation
- Caregiving that works
- Affording aging

On June 24, 2021, the MPA was introduced in Contra Costa at a forum that drew more than 150 stakeholders representing public, private, nonprofit, and elected office. Fifteen local priorities in support of the MPA's five bold goals were identified by stakeholders. Key themes that emerged from the identified priorities are as follows:

- Address affordability, availability, and accessibility of housing, supportive services, food and nutrition, transportation, and other resources for older adults, persons with disabilities, and family caregivers.
- **Develop the workforce** by providing equitable living wage for paid caregivers, developing geriatric training, and creating certificate programs for professionals.
- **Expand choices and options** for various housing types, alternative living arrangements, in-home/out-of-home homecare, end-of-life care, and community development/city planning, permitting and building.
- Reframe attitudes, beliefs, and behaviors through anti-ageism, anti-ableism, and caregiver awareness campaigns that also examine intersecting issues.
- **Prioritize at-risk and hidden populations** including low to very- low-income seniors, persons with disabilities, and middle-income individuals who do not qualify for public programs yet cannot afford to pay out-of-pocket for services.
- **Develop data infrastructure and systems** to cross-share information among providers working with clients and consumers.

The following year, Contra Costa held its second countywide summit on the MPA, with 150 people in attendance onsite and 255 livestream viewers. Participants developed vision statements and actionable recommendations on 20+ topic areas that include the Aging and Disability Resource Connection, Age-Friendly Contra Costa, geriatric care expansion, healthcare and homecare services, housing, nursing home innovation, protection from poverty and hunger, workforce, and volunteer engagement.

Contra Costa is in a unique position to successfully implement the MPA locally. On November 16, 2021, the Board of Supervisors adopted the Measure X policy and funding allocation expenditure plan, which includes \$1.25 million in the first year for services and a one-time planning grant to develop an MPA Local Playbook. Starting in year two, \$2 million in Measure X funding was allocated annually for services and program priorities for older adults. Measure X is a half-cent sales tax approved by Contra Costa County voters in November 2020 to generate a revenue stream for essential services and to support vulnerable populations in the county for the next 20 years.

The County retained the services of Collaborative Consulting to help develop the Contra Costa MPA Local Playbook, a collective impact, actionable plan with short (1-3 years), medium (4-5 years), and long-term (6+ years) strategies to promote healthy and equitable aging for residents of all stages and abilities in Contra Costa County. Collaborative Consulting worked closely with the Implementing the MPA in Contra Costa Together (IMPACCT) Steering Committee, comprised of leaders and decision makers from various County departments, community-based agencies, elected offices, and advocacy groups. The AAA Director and Aging and Adult Services Director helped set the IMPACCT Steering Committee meeting agendas, provided subject matter expertise, tracked the project's progress, and guided the project's direction, priorities, and strategic focus. Contra Costa's Local Playbook is planned to be presented at the Board of Supervisors' Family and Human Services Committee in May 2024, followed by a presentation to the full Board for adoption with a tentative timeframe of June 2024.

A variety of methods were applied to develop Contra Costa's Local Playbook priorities. The process was data driven, equity focused, and collaborative. The following secondary data sources were reviewed and analyzed: Statewide Community Assessment Survey for Older Adults (CASOA), AAA focus groups, Health System Community Health Needs Assessments, and Contra Costa County Consortium Needs Assessment. The perspectives of 37 stakeholders living in and/or serving Contra Costa County that represent community-based organizations, County departments, coalitions, and consumers were also captured. Major insights from the data review and stakeholder engagements were synthesized into themes that formed the basis for the Local Playbook's strategies (Attachment A). The list of strategies was presented to the IMPACCT Steering Committee for review, deliberation, and prioritization.

#### **AAA Focus Group Meetings**

To ensure the voices of consumers are centered in the planning process and priority setting in PSA 7's Area Plan 2024-2028, the AAA and ACOA worked closely together to organize and conduct focus group meetings in the community. Meetings were held in each region of the county with special attention to East County and West County where persons of color, low-income households, and geographically isolated populations are disproportionately represented. This needs assessment method through direct conversation with the client population was coordinated with the Local Playbook data mining work already underway to avoid duplication of efforts and maximize information gathering approach. The AAA and ACOA conducted focus groups at the following sites and with specific populations:

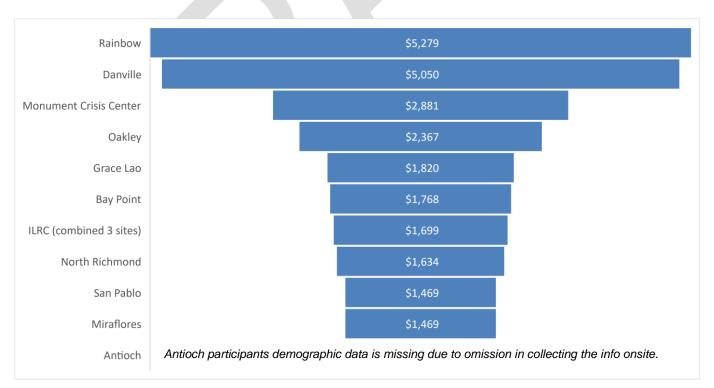
- Antioch Senior Center
- Ambrose/Bay Point Community Center
- Corrine Sain Community Center (North Richmond)
- Danville Senior Center

- Oakley Senior Center
- San Pablo Senior Center
- Hispanic/Latinx: Monument Crisis Center
- LGBTQ+: Rainbow Community Center
- Lower-income seniors: Miraflores Senior Apartments
- Persons with disabilities
  - Contra Costa County office Pleasant Hill
  - Contra Costa County office Richmond
  - Contra Costa County office Antioch
- Southeast Asian/Laotian: Grace Lao Lutheran Church

While a set of semi-structured interview questions were prepared for the focus groups, facilitators were instructed to be reflexive to allow for an open discussion and build rapport and trust with participants. Training was provided to focus group facilitators to give them the tools and confidence to successfully lead group discussions. Focus groups were co-facilitated by the AAA director and an ACOA member or representative from the community where the meeting was held.

A total of 178 individuals participated in the focus group meetings. A majority of participants were from communities of color, broken down by race/ethnicity as follows: 37% White, 20% Black, 17% Hispanic/Latinx, 17% Asian, 1% Native American, and the rest is unknown. Participants' marital status was 40% married, 23% single, 19% widow/widower, and 9% divorced. The average monthly income of participants, by site, is shown in Table 2. Focus group participants' highest average income of \$5,279 per month or \$63,348 per year falls well below the county's median household income of \$120,061 annually.

Table 2. Focus Group Participants' Average Monthly Income by Site, Contra Costa, CA



#### SECTION 5. NEEDS ASSESSMENT & TARGETING

The AAA establishes priorities to serve older adults, persons with disabilities, and family caregivers in the PSA through data driven, equity focused, and participatory processes and strategies. Input from these groups who participated in the AAA's focus group meetings (Attachment B) provided insights into the need for services, the support systems that sustain individuals as they age, and the conditions necessary to enable Contra Costa residents to live independently and purposefully in later life. Contra Costa has a wide array of services available through the AAA and its community-based partners to support residents to age in place, but there is a general lack of awareness about these programs. Prior to the COVID pandemic, service providers frequented senior centers and community groups to conduct outreach, present information about programs, provide mobile services (including libraries and health clinics), and promote wellness and other prevention activities. These efforts ceased during the pandemic and have not resumed to pre-COVID levels. Community members that have come to rely on these services and programs would like a return to normalcy and welcome providers to come back.

Understanding eligibility requirements and navigating the enrollment process for safety net programs run by the County can be daunting. There is confusion about eligibility and share of cost for programs, such as In-Home Support Services, and beneficiaries of CalFresh expressed frustration over the dramatic reduction in benefits after the COVID emergency was lifted. Handson help to apply for subsidized housing, transportation, and health and social services are needed. People with limited English-speaking abilities are especially impacted by the complexity of navigating the service system in Contra Costa. Focus group participants who speak Spanish, Mandarin, and Lao dialects expressed language access as a barrier to getting services. In many cases, community resource materials and program information are not available in languages other than English, contributing to the lack of awareness about available services by consumers.

Affordability is also an impediment to accessing and securing the means necessary to sustain independent living. There is a great need for free, low-cost, or subsidized support for programs and services, including food, housing, health and dental care, transportation, and utilities. The availability of emergency funds during COVID was a lifeline for persons with disabilities. Continuing this support is critical to prevent homelessness among persons with disabilities.

Transportation is key to maintaining quality of life and independence for older and disabled Contra Costa residents. Even with the best resources available, they offer little help if people cannot get to them. Transportation needs vary by community. Paratransit, subsidized Lyft/Uber, volunteer-run transportation, and City-run shuttle services are available in some communities but not in others. Centers frequented by seniors do not always have a bus stop nearby or transit services have discontinued the route. Aging Lao residents in West County/Richmond area, where there is a paucity of services, are feeling more isolated as they become more frail and increasingly reliant on their adult children and grandchildren for rides to doctor's appointments, grocery stores, churches, visit friends, etc. Lao focus group participants expressed mental health as an issue in this community. The need for culturally appropriate mental health services delivered by practitioners in the languages spoken by the patient, not by family members acting as interpreters, are critical for Lao older adults, as for other limited English-speaking individuals.

Safety is a major concern for older Contra Costa residents. Falling at home and in the neighborhood as they age was a fear of several focus group participants and projected as an

impetus for institutionalization and loss of independence. Uneven sidewalks, poorly lit streets, and neighborhood crimes were safety concerns that prevent older people from taking walks in their communities. Participants were aware of seniors' vulnerability to assaults, scams, and fraud, including cybercrime. Interventions and approaches to protect the health, safety, and welfare of seniors are sorely needed.

The loss of partners and loved ones contributes to the experience of loneliness, isolation, and grief. Lesbian, gay, bisexual, and queer (LGBTQ) and HIV+ individuals found refuge at the Rainbow Center where they feel welcomed and connected. Activities and resources offered by Rainbow keep LGBTQ persons supported as they age.

Likewise, senior centers and community centers provide plenty of opportunities for people to participate in classes, congregate dining, exercise programs, etc. to alleviate social isolation. During COVID, seniors learned how to use tablets and mobile devices to participate in programs and obtain care through telehealth. Seniors are willing and eager to learn how to use technology to find out about services, enroll in programs, set-up automatic shipment for medication subscription, and shop online.

Places, spaces, and mediums familiar and frequented by seniors, persons with disabilities, and caregivers should be used as information hubs, including community centers, libraries, newspapers, places of worship, and pharmacies. Overall, for services and programs to reach consumers and effectively serve their needs, they should be accessible, affordable, available, equitable, reliable, seamless, and visible. They should also be in languages they understand. The need for the following services received the most mentions from focus group participants:

- Caregiver support
- Dental services
- Exercise classes and senior center activities
- Grief counseling
- Handyman services
- Health screenings
- Health services
- Healthy foods
- Homecare
- Housing
- Mental health support
- Nutrition education
- Transportation, especially Accessible Transportation
- Tech literacy trainings
- Vetted contractors for solar installation

Apart from the 13 focus group meetings conducted by the AAA and ACOA, the ACOA's Planning Committee reviewed the CASOA survey report for Contra Costa, provided feedback, and considered the survey results in its prioritization and goal-setting deliberations. Report from Local Playbook development's data analysis, which included the results from the CASOA survey and stakeholder engagement interviews, were reviewed by AAA staff and the ACOA Planning Committee to develop the current Area Plan.

The Contra Costa MPA Local Playbook emerged from an extensive year-long planning process

involving a cross-sectoral collaboration with key leaders representing County departments (Health Services, Employment and Human Services, Transportation Authority, Office of Equity), community-based service providers, and Advisory Council on Aging. In additional to the five bold goals of the California MPA, Contra Costa added a sixth bold goal – Transportation – to highlight the importance of this issue in addressing access to services and to demonstrate a real commitment to identify solutions to the problem. Themes that emerged from the Local Playbook effort include the following. Several of these findings are consistent with and are in agreement with the voices of the consumers in the AAA's focus groups:

- 1. Income insecurity is a concern, especially for older adults and people with disabilities on a fixed income, and those just above the cut-off for receiving public assistance.
- 2. Rising housing costs, limited affordable housing, and lack of access to supportive services are aggravating housing instability among older adults and people with disabilities.
- 3. Some older adults and people with disabilities, particularly those on Medi-Cal, are experiencing challenges accessing timely healthcare services that meet their needs.
- 4. Limited transportation options in Contra Costa County create a barrier to older adults and people with disabilities accessing other services.
- 5. Contra Costa County has a shortage of paid, unpaid, and informal caregivers.
- 6. A growing number of older adults and people with disabilities lack family ties, a support system, and a connection to their community; this isolation compounds challenges in areas such as housing, transportation, and health.
- 7. There is a growing unmet need for culturally responsive services.
- 8. Older adults and people with disabilities need more support to learn about available services, including (but not limited to) education and support to access online services safely.
- Limited coordination and collaboration within and across the public, non-profit, and for-profit
  sectors negatively impact the ability of older adults and people with disabilities to access
  and benefit from services.

Through a mixed methodology of quantitative and qualitative information gathering from the Local Playbook process and the AAA's focus groups meetings, PSA 7's Area Plan for 2024-2028 is well informed and represents the voices of older adults, persons with disabilities, and family caregivers in Contra Costa County. The strategies established in the Local Playbook were integrated in the prioritization process and goal setting for PSA 7's Area Plan for 2024-2028. Local Playbook strategies and direct input from focus group participants point to the need for specific services, but more importantly, having the ability to access these resources by addressing availability, affordability, equity, and visibility of these programs. Transportation is key to accessing services, as is having information available in multiple languages and providing hands-on help to navigate the service system. Building the capacity of organizations that serve the client population ensures that programs are stable and robust. These services, programs, and system capacity needs are reflected in PSA 7's Area Plan 2024-2028 goal areas and will be accomplished by setting measurable objectives in the next four years.

#### **SECTION 6. PRIORITY SERVICES & PUBLIC HEARINGS**

## 2024-2028 Four-Year Planning Cycle Funding for Access, In-Home Services, and Legal Assistance

The CCR, Article 3, Section 7312, requires the AAA to allocate an "adequate proportion" of federal funds to provide Access, In-Home Services, and Legal Assistance in the PSA. The annual minimum allocation is determined by the AAA through the planning process. The minimum percentages of applicable Title III B funds<sup>2</sup> listed below have been identified for annual expenditure throughout the four-year planning period. These percentages are based on needs assessment findings, resources available within the PSA, and discussions at public hearings on the Area Plan.

Category of Service and the Percentage of Title III B Funds expended in/or to be expended in FY 2024-25 through FY 2027-2028

#### Access:

26-27

%

27-28

%

Transportation, Assisted Transportation, Case Management, Information and Assistance, Outreach, Comprehensive Assessment, Health, Mental Health, and Public Information

%

25-26

2024-25 20 %

Personal Care, Homen Residential Repairs/Mo	naker, Chore, Adult Day /	<b>Services:</b> Health Care, Alzh	eimer's	Day Care	Services,
2024-25 <u>8</u> %	25-26%	26-27	_%	27-28	%
Legal Advice, Represent Private Bar	Legal Assistance F tation, Assistance to the	•		d Involvem	ent in the
2024-25 <u>11</u> %	25-26%	26-27	_%	27-28	%

Explain how allocations are justified and how they are determined to be sufficient to meet the need for the service within the PSA.

<sup>&</sup>lt;sup>2</sup> Minimum percentages of applicable funds are calculated on the annual Title IIIB baseline allocation, minus Title IIIB administration and minus Ombudsman. At least one percent of the final Title IIIB calculation must be allocated for each "Priority Service" category or a waiver must be requested for the Priority Service category(s) that the AAA does not intend to fund.

<sup>&</sup>lt;sup>3</sup> Legal Assistance must include all the following activities: Legal Advice, Representation, Assistance to the Ombudsman Program and Involvement in the Private Bar.

**PUBLIC HEARING:** At least one public hearing must be held each year of the four-year planning cycle. CCR Title 22, Article 3, Section 7302(a)(10) and Section 7308,

Older Americans Act Reauthorization Act of 2020, Section 314(c)(1).

Fiscal Year	Date	Location	Number of Attendees	Presented in languages other than English? <sup>4</sup> Yes or No	Was hearing held at a Long- Term Care Facility? <sup>5</sup> Yes or No
2024-2025	March 20, 2024	500 Ellinwood Way, Pleasant Hill, CA 94523	XX	No	No
2025-2026					
2026-2027					
2027-2028					

## The following must be discussed at each Public Hearing conducted during the planning cycle:

1.	Summarize the outreach efforts used in seeking input into the Area Plan from institutionalized, homebound, and/or disabled older individuals.
2.	Were proposed expenditures for Program Development (PD) or Coordination (C) discussed?
	Yes. Go to question #3
	☐ Not applicable, PD and/or C funds are not used. Go to question #4
3.	Summarize the comments received concerning proposed expenditures for PD and/or C
4.	Attendees were provided the opportunity to testify regarding setting minimum percentages of Title III B program funds to meet the adequate proportion of funding for Priority Services
	Yes. Go to question #5
	☐ No, Explain:

5. Summarize the comments received concerning minimum percentages of Title IIIB funds to

6. List any other issues discussed or raised at the public hearing.

meet the adequate proportion of funding for priority services.

7. Note any changes to the Area Plan that were a result of input by attendees.

<sup>4</sup> A translator is not required unless the AAA determines a significant number of attendees require translation services.

<sup>5</sup> AAAs are encouraged to include individuals in LTC facilities in the planning process, but hearings are not required to be held in LTC facilities.

PSA	7	
-----	---	--

#### **SECTION 7. AREA PLAN NARRATIVE GOALS & OBJECTIVES**

Goal	1

#### Goal:

The AAA will support the implementation of the Master Plan for Aging for Contra Costa County by advocating for the availability of resources necessary to successfully and effectively execute the goals, priorities, and strategies established in the Local Playbook.

#### Rationale:

The AAA has been designated to coordinate the implementation of Contra Costa's Master Plan for Aging Local Playbook. This requires the AAA to partner with the Advisory Council on Aging, the aging and disabilities provider network, and other community stakeholders to successfully and meaningfully implement the Local Playbook's strategies, initiatives, and activities.

List Objective Number(s)and Objective(s) [Refer to CCR Article 3, Section 7300 (c)] (Priority Service if applicable)	Projected Start and End Dates	Type of Activity and Funding Source <sup>6</sup>	Update Status <sup>7</sup>
1.1 The AAA and ACOA will support the MPA Local Playbook strategy of addressing social isolation and connection by identifying funding source(s) to implement this priority.	7/1/2024- 6/30/2025	IIIB Coordination	New
1.2The ACOA Housing Workgroup will support the MPA Local Playbook strategy of promoting awareness of issues facing affordable housing by developing and updating, at least annually, the infographic "No Place to Call Home," which highlights the county's senior housing issues.	7/1/2024- 6/30/2025	Admin	New
1.3 The ACOA Health Workgroup will support the implementation of the MPA Local Playbook to educate seniors about healthcare resources available in the community through distribution of collateral materials.	7/1/2024- 6/30/2025	Admin	New
1.4The ACOA Transportation Workgroup will support the implementation of the MPA Local Playbook strategy for establishing a county wide approach to accessible transportation.	7/1/2024- 6/30/2025	Admin	New

Goal # 2
----------

#### Goal:

The AAA will promote the development of age- and disability-friendly communities by advocating for an infrastructure that fully and meaningfully prioritizes the needs of older and disabled adults and those who care for them.

#### Rationale:

The continued growth of the older adult population, especially with the oldest of the baby boomers reaching advanced age of 85 years starting in 2031, calls attention to the need to prioritize and promote age- and disability-friendly Contra Costa communities. A strong infrastructure that includes diverse and reliable funding sources for programs and services and the inclusion and prioritization of older adults, persons with disabilities, and family caregivers in planning, building, and delivering services promote the development of age- and disability-friendly communities. Promoting neighborhood safety, improving the walkability of streets, protecting seniors from falling victims to scams and crime, and keeping essential services, such as housing, transportation, food, medical/dental care, etc., were among the needs mentioned by focus group participants to make communities age- and disability-friendly.

List Objective Number(s)and Objective(s) [Refer to CCR Article 3, Section 7300 (c)] (Priority Service if applicable)	Projected Start and End Dates	Type of Activity and Funding Source <sup>6</sup>	Update Status <sup>7</sup>
2.1 The ACOA will establish a Senior Nutrition Program taskforce to develop strategies to address the nutritional health of older adults and persons with disabilities in Contra Costa County.	7/1/2024- 6/30/2025	IIIB Program Development	New
2.2The ACOA Transportation Workgroup will advocate for older and disabled adults' transportation infrastructure needs by providing at least four informational presentations a year to the community and service providers.	7/1/2024- 6/30/2025	Admin	New
2.3The ACOA Health Workgroup will work with the AAA to produce and distribute a resource brochure for "Aging in Place" to be distributed to senior populations prioritized in the Older Americans Act.	7/1/2024- 6/30/2025	IIIB Program Development	New

Goal	#	3

#### Goal:

The AAA will improve access to information, assistance, and resources to promote equity and visibility of services among older adults, persons with disabilities, and family caregivers.

#### Rationale:

Knowledge, awareness, and ability to obtain the services and resources one needs are critical to supporting residents' ability to safely age in place and thrive in Contra Costa. Focus group participants established that for services to be accessible and effective, they must be affordable, available, coordinated, equitable, reliable, seamless, and visible. Hands-on support is also needed to navigate the service system and enroll in programs.

List Objective Number(s)and Objective(s) [Refer to CCR Article 3, Section 7300 (c)] (Priority Service if applicable)	Projected Start and End Dates	Type of Activity and Funding Source <sup>6</sup>	Update Status <sup>7</sup>
3.1 The ACOA and Planning Committee will assist the AAA's Information & Assistance Program in sponsoring and coordinating at least four events to reach populations prioritized in the Older Americans Act to inform older and disabled individuals and caregivers of available programs and services.	7/1/2024-6/30/2025	IIIB Coordination	New
3.2The ACOA Planning Committee will work with the AAA's Information and Assistance Program in translating the County Senior Resource Directory into Simplified Chinese and helping in its distribution in the community.	7/1/2024- 6/30/2025	IIIB Coordination	New
3.3The AAA and ACOA Planning Committee will increase access to information about services by creating QR codes for the Senior Resource Directory and the County Guides to expand promotion and reach of these resources in the community.	7/1/2024- 6/30/2025	IIIB Program Development	New
3.4The ACOA Health Workgroup will schedule a minimum of four presentations at monthly meetings delivered by subject matter experts/professionals on topics specific to the MPA's "Health	7/1/2024- 6/30/2025	Admin	New

	T	Τ	
Reimagined" goal to increase awareness about community resources and supports for older adults.			
3.5The ACOA Housing Workgroup will schedule a minimum of eight presentations by non-profit, government, and private organizations to foster partnerships and learn about housing related programs and policies.	7/1/2024- 6/30/2025	Admin	New
3.6The ACOA Housing Workgroup will develop outreach materials, including a Power Point presentation, to inform the community about current housing	7/1/2024- 6/30/2025	Admin	New
challenges older adults face in Contra Costa County and resources available to help address their needs. The workgroup will conduct at least two educational presentations a year to seniors, service providers,			
and/or policy makers.  3.7The ACOA Technology Workgroup will schedule a minimum of four presentations at monthly meetings from County programs, including Public Health, Emergency Services, and Information & Assistance on topics specific to technology in order to increase awareness of community resources.	7/1/2024- 6/30/2025	Admin	New
3.8 The ACOA Technology Workgroup will produce at least two infographic documents describing important technology subjects including "Protecting Against Online Scams" and "Artificial Intelligence and Older Adults" and will leverage scheduled AAA outreach events to distribute the information.	7/1/2024- 6/30/2025	Admin	New

3.9 The ACOA Legislative Workgroup will track and report at least twice annually to the ACOA and advocate on relevant legislative proposals as they pertain to older adults.	7/1/2024- 6/30/2025	Admin	New
3.10 The AAA and ACOA Health Workgroup will facilitate at least four health related informational presentations including mental health at Contra Costa Senior/ Community Centers.	7/1/2024- 6/30/2025	Admin	New

Goal	#	4

#### Goal:

The AAA will review and update Programs and regulatory requirements to align with the changes in the Older Californians Act and the reauthorized Older Americans Act.

#### Rationale:

The AAA must prepare for and respond to changes resulting from the reauthorization of the Older Americans Act (OAA) and the modernization of the Older Californians Act (OCA). Program goals, objectives, and operational activities shall align and comply with the resultant changes in legislation and policy guidelines from the California Department of Aging.

List Objective Number(s)and Objective(s) [Refer to CCR Article 3, Section 7300 (c)] (Priority Service if applicable)	Projected Start and End Dates	Type of Activity and Funding Source <sup>6</sup>	Update Status <sup>7</sup>
4.1 The ACOA and the Planning Committee will assist the AAA, as requested, in their monitoring process of service providers.	7/1/2024- 6/30/2025	Admin	New
4.2 The ACOA Planning Committee will assist the AAA in reviewing amendments to the OAA, OCA, and other state requirements and support the AAA in ensuring that program policies and procedures are reflective of the changes and implemented by contractors.	7/1/2024- 6/30/2025	Admin	New

<sup>&</sup>lt;sup>6</sup> Indicate if the objective is Administration (Admin,) Program Development (PD) or Coordination (C). If a PD objective is not completed in the timeline required and is continuing in the following year, provide an update with additional tasks. For program specific goals and objectives please identify service category where applicable.

<sup>&</sup>lt;sup>7</sup> Use for the Area Plan Updates to indicate if the objective is New, Continued, Revised, Completed, or Delete

## **SECTION 8. SERVICE UNIT PLAN (SUP)**

## TITLE III/VII SERVICE UNIT PLAN CCR Article 3, Section 7300(d)

The Service Unit Plan (SUP) uses the Older Americans Act Performance System (OAAPS) Categories and units of service, defined in the OAAPS State Program Report (SPR).

For services not defined in OAAPS, refer to the Service Categories and Data Dictionary.

 Report the units of service to be provided with <u>ALL regular AP funding sources</u>. Related funding is reported in the annual Area Plan Budget (CDA 122) for Titles IIIB, IIIC-1, IIIC-2, IIID, and VII. Only report services provided; others may be deleted.

Personal Care (In-Home)

Unit of Service = 1 hour

Fiscal Year	<b>Proposed</b> Units of Service	Goal Numbers	Objective Numbers (if applicable)
2024-2025	N/A	N/A	
2025-2026			
2026-2027			
2027-2028			

Homemaker (In-Home)

Unit of Service = 1 hour

Fiscal Year	Proposed Units of Service	Goal Numbers	Objective Numbers (if applicable)
2024-2025	N/A	N/A	
2025-2026			
2026-2027			
2027-2028			

Chore (In-Home)

Unit of Service = 1 hour

Fiscal Year	Proposed Units of Service	Goal Numbers	Objective Numbers (if applicable)
2024-2025	N/A	N/A	
2025-2026			
2026-2027			
2027-2028			

Adult Day Car	e/ Adult Day Health	n (In-Home)	Unit of Service = 1 hour
	Proposed		
Fiscal Year	Units of	Goal	Objective Numbers (if applicable)
	Service	Numbers	
2024-2025	245	3	
2025-2026			
2026-2027			
2027-2028			
	I	I	
Case Manage	ement (Access)		Unit of Service = 1 hour
	Proposed		
Fiscal Year	Units of	Goal	Objective Numbers (if applicable)
	Service	Numbers	
2024-2025	N/A	N/A	
2025-2026			
2026-2027			
2027-2028			
Assisted Tran	sportation (Access)		Unit of Service = 1 one-way trip
	Proposed		
Fiscal Year	Units of	Goal	Objective Numbers (if applicable)
	Service	Numbers	
2024-2025	1,706	1, 2	1.4, 2.2
2025-2026			
2026-2027			
2027-2028			
Transportation	n (Access)		Unit of Service = 1 one-way trip
21 31 21 21 21	Proposed		
Fiscal Year	Units of	Goal	Objective Numbers (if applicable)
	Service	Numbers	- 5,555 · · · · · · · · · · · · · · · · ·
2024-2025	N/A	N/A	

2026-2027

2027-2028

Information and Assistance (Access)

Unit of Service = 1 contact

Fiscal Year	Proposed Units of Service	Goal Numbers	Objective Numbers (if applicable)
2024-2025	20,000	3	3.1, 3.2, 3.3
2025-2026			
2026-2027			
2027-2028			

Outreach (Access)

Unit a	of Service	$\alpha - 1$	contac	1
OHILL		$\mathbf{E} = \mathbf{I} \mathbf{C}$	JUHLAL	ı

Fiscal Year	Proposed Units of Service	Goal Numbers	Objective Numbers (if applicable)
2024-2025	N/A	N/A	
2025-2026			
2026-2027			
2027-2028			

Legal Assistance

## Unit of Service = 1 hour

Fiscal Year	Proposed Units of Service	Goal Numbers	Objective Numbers (if applicable)
2024-2025	3,329	3	
2025-2026			
2026-2027			
2027-2028			

Congregate Meals

## Unit of Service = 1 meal

Fiscal Year	Proposed Units of Service	Goal Numbers	Objective Numbers (if applicable)
2024-2025	90,000	2	2.1
2025-2026			
2026-2027			
2027-2028			

#### Home-Delivered Meals

Fiscal Year	Proposed Units of Service	Goal Numbers	Objective Numbers (if applicable)
2024-2025	445,000	2	2.1
2025-2026			
2026-2027			_
2027-2028			

#### **Nutrition Counseling**

#### Unit of Service = 1 hour

Fiscal Year	Proposed Units of Service	Goal Numbers	Objective Numbers (if applicable)
2024-2025	N/A	N/A	
2025-2026			
2026-2027			
2027-2028			

#### **Nutrition Education**

#### Unit of Service = 1 session

Fiscal Year	Proposed Units of Service	Goal Numbers	Objective Numbers (if applicable)
2024-2025	19,000	2	2.1
2025-2026			
2026-2027			
2027-2028			

## 2. OAAPS Service Category - "Other" Title III Services

- Each Title IIIB "Other" service must be an approved OAAPS Program service listed on the "Schedule of Supportive Services (III B)" page of the Area Plan Budget (CDA 122) and the CDA Service Categories and Data Dictionary.
- Identify Title IIIB services to be funded that were <u>not</u> reported in OAAPS categories. (Identify the specific activity under the Other Supportive Service Category on the "Units of Service" line when applicable.)

### Title IIIB, Other Priority and Non-Priority Supportive Services

For all Title IIIB "Other" Supportive Services, use the appropriate Service Category name and Unit of Service (Unit Measure) listed in the CDA Service Categories and Data Dictionary.

- Other Priority Supportive Services include: Alzheimer's Day Care, Comprehensive Assessment, Health, Mental Health, Public Information, Residential Repairs/Modifications, Respite Care, Telephone Reassurance, and Visiting
- Other Non-Priority Supportive Services include: Cash/Material Aid, Community Education, Disaster Preparedness Materials, Emergency Preparedness, Employment, Housing, Interpretation/Translation, Mobility Management, Peer Counseling, Personal Affairs Assistance, Personal/Home Device, Registry, Senior Center Activities, and Senior Center Staffing

All "Other" services must be listed separately. Duplicate the table below as needed.

Telephone Reassurance

Unit of Service = 1 contact

Fiscal Year	Proposed Units of Service	Goal Numbers	Objective Numbers (If applicable)
2024-2025	2,100	3	
2025-2026			
2026-2027			
2027-2028			

Visitina

Unit of Service = 1 hour

violing			Still of Service - I float
Fiscal Year	Proposed Units of Service	Goal Numbers	Objective Numbers (If applicable)
2024-2025	3,300	3	
2025-2026			
2026-2027			
2027-2028			

### 3. Title IIID/Health Promotion—Evidence-Based

• Provide the specific name of each proposed evidence-based program.

## Evidence-Based Program Name(s): <u>On the Move. Matter of Balance</u> Add additional lines if needed.

### **Unit of Service = 1 contact**

Fiscal Year	Proposed Units of Service	Goal Numbers	Objective Numbers (If applicable)	
2024-2025	2,000	3		
2025-2026				
2026-2027				
2027-2028				

#### TITLE IIIB and TITLE VII: LONG-TERM CARE (LTC) OMBUDSMAN PROGRAM OUTCOMES

#### 2024-2028 Four-Year Planning Cycle

As mandated by the Older Americans Act Reauthorization Act of 2020, the mission of the LTC Ombudsman Program is to seek resolution of problems and advocate for the rights of residents of LTC facilities with the goal of ensuring their dignity, quality of life, and quality of care.

Each year during the four-year cycle, analysts from the Office of the State Long-Term Care Ombudsman (OSLTCO) will forward baseline numbers to the AAA from the prior fiscal year National Ombudsman Reporting System (NORS) data as entered into the Statewide Ombudsman Program database by the local LTC Ombudsman Program and reported by the OSTLCO in the State Annual Report to the Administration on Aging (AoA).

The AAA will establish targets each year in consultation with the local LTC Ombudsman Program Coordinator. Use the yearly baseline data as the benchmark for determining yearly targets. Refer to your local LTC Ombudsman Program's last three years of AoA data for historical trends. Targets should be reasonable and attainable based on current program resources.

Complete all Measures and Targets for Outcomes 1-3.

#### Outcome 1.

The problems and concerns of long-term care residents are solved through complaint resolution and other services of the Ombudsman Program. Older Americans Act Reauthorization Act of 2020, Section 712(a)(3), (5)]

## Measures and Targets:

**A. Complaint Resolution Rate (**NORS Element CD-08) (Complaint Disposition). The average California complaint resolution rate for FY 2021-2022 was 57%.

Fiscal Year	# of partially	Divided by the	= Baseline	Fiscal Year
Baseline	resolved or fully	total number of	Resolution	Target
Resolution	resolved	Complaints	Rate	Resolution Rate
Rate	complaints			
2022-2023	1,527	1,573	97%	<u>73</u> %
				2024-2025
2023-2024				%
				2025-2026
2024-2025				%
				2026-2027
2026-2027				%
				2027-2028

Program Goals and Objective Numbers: 3

B. Work with Resident Councils (NORS Elements S-64 and S-65)
FY 2022-2023 Baseline: Number of Resident Council meetings attended 11     FY 2024-2025 Target: 15
FY 2023-2024 Baseline: Number of Resident Council meetings attended  FY 2025-2026 Target:   Output  Description:
FY 2024-2025 Baseline: Number of Resident Council meetings attended  FY 2026-2027 Target:   Output  Description: The second of the second o
FY 2025-2026 Baseline: Number of Resident Council meetings attended  FY 2027-2028 Target:
Program Goals and Objective Numbers: 3
C. Work with Family Councils (NORS Elements S-66 and S-67)
<ol> <li>FY 2022-2023 Baseline: Number of Family Council meetings attended <u>5</u></li> <li>FY 2024-2025 Target: <u>4</u></li> </ol>
FY 2023-2024 Baseline: Number of Family Council meetings attended  FY 2025-2026 Target:   Output  Description: The property of the property o
3. FY 2024-2025 Baseline: Number of Family Council meetings attended FY 2026-2027 Target:
FY 2025-2026 Baseline: Number of Family Council meetings attended  FY 2027-2028 Target:
Program Goals and Objective Numbers: 3
<ul> <li>D. Information and Assistance to Facility Staff (NORS Elements S-53 and S-54) Count of instances of Ombudsman representatives' interactions with facility staff for the purpose of providing general information and assistance unrelated to a complaint. Information and Assistance may be accomplished by telephone, letter, email, fax, or in-person.</li> <li>1. FY 2022-2023 Baseline: Number of Instances 1,734</li> </ul>
FY 2024-2025 Target: <u>2.000</u> 2. FY 2023-2024 Baseline: Number of Instances
FY 2025-2026 Target:  3. FY 2024-2025 Baseline: Number of Instances FY 2026-2027 Target:
4. FY 2025-2026 Baseline: Number of Instances FY 2027-2028 Target:
Program Goals and Objective Numbers: 3

**E. Information and Assistance to Individuals** (NORS Element S-55) Count of instances of Ombudsman representatives' interactions with residents, family members, friends, and others in the community for the purpose of providing general information and assistance unrelated to a complaint. Information and Assistance may be accomplished by telephone, letter, email, fax, or in person.

<ol> <li>FY 2022-2023 Baseline: Number of FY 2024-2025 Target: <u>4,639</u></li> </ol>	Instances <u>4,639</u>
<ol> <li>FY 2023-2024 Baseline: Number of FY 2025-2026 Target:</li> </ol>	Instances
3. FY 2024-2025 Baseline: Number of FY 2026-2027 Target:	Instances
<ol> <li>FY 2025-2026 Baseline: Number of FY 2027-2028 Target:</li> </ol>	Instances
Program Goals and Objective Numbers:	3

**F. Community Education** (NORS Element S-68) LTC Ombudsman Program participation in public events planned to provide information or instruction to community members about the LTC Ombudsman Program or LTC issues. The number of sessions refers to the number of events, not the number of participants. This cannot include sessions that are counted as Public Education Sessions under the Elder Abuse Prevention Program.

<ol> <li>FY 2022-2023 Baseline: Number of Sessions <u>3</u></li> <li>FY 2024-2025 Target: <u>5</u></li> </ol>
FY 2023-2024 Baseline: Number of Sessions  FY 2025-2026 Target:     Column
<ol> <li>FY 2024-2025 Baseline: Number of Sessions</li> <li>FY 2026-2027 Target:</li> </ol>
<ol> <li>FY 2025-2026 Baseline: Number of Sessions</li> <li>FY 2027-2028 Target:</li> </ol>
Program Goals and Objective Numbers: 3

### G. Systems Advocacy (NORS Elements S-07, S-07.1)

One or more new systems advocacy efforts must be provided for each fiscal year Area Plan Update. In the relevant box below for the current Area Plan year, in narrative format, please provide at least one new priority systems advocacy effort the local LTC Ombudsman Program will engage in during the fiscal year. The systems advocacy effort may be a multi-year initiative, but for each year, describe the results of the efforts made during the previous year and what specific new steps the local LTC Ombudsman program will be taking during the upcoming year. Progress and goals must be separately entered each year of the four-year cycle in the appropriate box below.

Systems Advocacy can include efforts to improve conditions in one LTC facility or can be county-wide, state-wide, or even national in scope. (Examples: Work with LTC facilities to improve pain relief or increase access to oral health care, work with law enforcement entities to improve response and investigation of abuse complaints, collaboration with other agencies to improve LTC residents' quality of care and quality of life, participation in disaster preparedness planning, participation in legislative advocacy efforts related to LTC issues, etc.) Be specific about the actions planned by the local LTC Ombudsman Program. Enter information in the relevant box below.

### FY 2024-2025

**FY 2024-2025 Systems Advocacy Effort(s):** (Provide one or more new systems advocacy efforts)

- 1. Ombudsman in Contra Costa County (Empowered Aging) will focus its efforts on ensuring that investigation of an abuse complaint is not delayed by long-term care facility staff, hospitals, or mandated reporters. The Ombudsman staff and volunteers will educate long-term care employees and mandated reporters on new mandated reporting requirements in AB 1417. Ombudsman will reach out to law enforcement and first responders to educate them on mandated reporting requirements and the role and collaboration of the local Ombudsman program with community partners. Ombudsman continues to provide elder abuse training to the Healthcare Career Pathway Certified Nursing assistants (CNA).
- 2. Ombudsman in Contra Costa County will focus on preventing illegal evictions in long-term care facilities. Ombudsman will work with community partners and other local agencies that can assist with placing residents in safe settings that will meet their care needs. Ombudsman in Contra Costa have noticed an increase in "resident dumping," especially from skilled nursing facilities that have changed ownership. Ombudsman will work alongside agencies to advocate for residents and track trends that negatively affect residents' quality of care and life in a facility.

FY 2025-2026

### Outcome of FY 2024-2025 Efforts:

FY 2025-2026 Systems Advocacy Effort(s): (Provide one or more new systems advocacy efforts)

FY 2026-2027

### Outcome of FY 2025-2026 Efforts:

**FY 2026-2027 Systems Advocacy Effort(s):** (Provide one or more new systems advocacy efforts)

FY 2027-2028

### Outcome of 2026-2027 Efforts:

**FY 2027-2028 Systems Advocacy Effort(s):** (Provide one or more new systems advocacy efforts)

### Outcome 2.

Residents have regular access to an Ombudsman. [(Older Americans Act Reauthorization Act of 2020), Section 712(a)(3)(D), (5)(B)(ii)]

### **Measures and Targets:**

A. Routine Access: Nursing Facilities (NORS Element S-58) Percentage of nursing facilities within the PSA that were visited by an Ombudsman representative at least once each quarter not in response to a complaint. The percentage is determined by dividing the number of nursing facilities in the PSA that were visited at least once each quarter not in response to a complaint by the total number of nursing facilities in the PSA. NOTE: This is not a count of visits but a count of facilities. In determining the number of facilities visited for this measure, no nursing facility can be counted more than once.

1. FY 2022-2023 Baseline: Number of Nursing Facilities visited at least once a quarter not	
in response to the complaint $\underline{27}$ divided by the total number of Nursing Facilities $\underline{29}$ = Baseline $\underline{93\%}$	
FY 2024-2025 Target: <u>93%</u>	
2. FY 2023-2024 Baseline: Number of Nursing Facilities visited at least once a quarter not in response to a complaint divided by the total number of Nursing Facilities = Baseline %	
FY 2025-2026 Target:	
3. FY 2024-2025 Baseline: Number of Nursing Facilities visited at least once a quarter not in response to a complaint divided by the total number of Nursing Facilities = Baseline %	
FY 2026-2027 Target:	
<ul> <li>4. FY 2025-2026 Baseline: Number of Nursing Facilities visited at least once a quarter not in response to a complaint divided by the total number of Nursing Facilities = Baseline %</li> <li>FY 2027-2028 Target:</li> </ul>	
	_
Program Goals and Objective Numbers: 3	

**B. Routine access: Residential Care Communities** (NORS Element S-61) Percentage of RCFEs within the PSA that were visited by an Ombudsman representative at least once each quarter during the fiscal year not in response to a complaint. The percentage is determined by dividing the number of RCFEs in the PSA that were visited at least once each quarter not in response to a complaint by the total number of RCFEs in the PSA. NOTE: This is not a count of visits but a count of facilities. In determining the number of facilities visited for this measure, no RCFE can be counted more than once.

<ol> <li>FY 2022-2023 Baseline: Number of RCFEs visited at least once a quarter not in response to a complaint <u>46</u> divided by the total number of RCFEs <u>409</u> = Baseline <u>11</u>%</li> </ol>
FY 2024-2025 Target: 25%
FY 2023-2024 Baseline: Number of RCFEs visited at least once a quarter not in response to a complaint divided by the total number of RCFEs = Baseline%
FY 2025-2026 Target:
FY 2024-2025 Baseline: Number of RCFEs visited at least once a quarter not in response to a complaint divided by the total number of RCFEs= Baseline%
FY 2026-2027 Target:
4. FY 2025-2026 Baseline: Number of RCFEs visited at least once a quarter not in response to a complaint divided by the total number of RCFEs = Baseline%
FY 2027-2028 Target:
Program Goals and Objective Numbers: <u>3</u>
C. Number of Full-Time Equivalent (FTE) Staff (NORS Element S-23) This number may only include staff time legitimately charged to the LTC Ombudsman Program. Time spent working for or in other programs may not be included in this number. For example, in a local LTC Ombudsman Program that considers full-time employment to be 40 hour per week, the FTE for a staff member who works in the Ombudsman Program 20 hours a week should be 0.5, even if the staff member works an additional 20 hours in another program.
1. FY 2022-2023 Baseline: <u>5.5</u> FTEs
FY 2024-2025 Target: <u>5.0</u> FTEs
2. FY 2023-2024 Baseline:FTEs FY 2025-2026 Target:FTEs
3. FY 2024-2025 Baseline:FTEs FY 2026-2027 Target:FTEs
4. FY 2025-2026 Baseline:FTEs FY 2027-2028 Target:FTEs
Program Goals and Objective Numbers: 3

# D. Number of Certified LTC Ombudsman Volunteers (NORS Element S-24) 1. FY 2022-2023 Baseline: Number of certified LTC Ombudsman volunteers 1 FY 2024-2025 Projected Number of certified LTC Ombudsman volunteers 3 2. FY 2023-2024 Baseline: Number of certified LTC Ombudsman volunteers FY 2025-2026 Projected Number of certified LTC Ombudsman volunteers 3. FY 2024-2025 Baseline: Number of certified LTC Ombudsman volunteers FY 2026-2027 Projected Number of certified LTC Ombudsman volunteers 4. FY 2025-2026 Baseline: Number of certified LTC Ombudsman volunteers FY 2027-2028 Projected Number of certified LTC Ombudsman volunteers Program Goals and Objective Numbers: 3 Program Goals and Objective Numbers: 3

### Outcome 3.

Ombudsman representatives accurately and consistently report data about their complaints and other program activities in a timely manner. [Older Americans Act Reauthorization Act of 2020, Section 712(c)]

### **Measures and Targets:**

In narrative format, describe one or more specific efforts your program will undertake in the upcoming year to increase the accuracy, consistency, and timeliness of your National Ombudsman Reporting System (NORS) data reporting.

Some examples could include:

- Hiring additional staff to enter data.
- Updating computer equipment to make data entry easier.
- Initiating a case review process to ensure case entry is completed in a timely manner.

### Fiscal Year 2024-25

- Onboard additional volunteers and MSW interns to assist with visiting RCFEs once per quarter. Work with resident council presidents and family councils to establish regular presence during council meetings.
- Continue to provide community education on elder abuse and mandated reporting to community partners, such as but not limited to law enforcement and first responders, facility operators, hospital staff, etc.
- Include more educational materials for Spanish-speaking residents in long-term care facilities on their rights and elder abuse
- Provide more mandated reporting training to staff members in long-term care facilities on new 2024 mandated reporting requirements
- Hiring non-certified Ombudsman to assist with data entry, documenting complaints, and screening discharge/transfer notices

Fiscal Year 2025-26			
Fiscal Year 2026-27			
Fiscal Year 2027-28			

## TITLE VII ELDER ABUSE PREVENTION SERVICE UNIT PLAN

The program conducting the Title VII Elder Abuse Prevention work is:

	Ombudsman Program
$\boxtimes$	Legal Services Provider
	Adult Protective Services
	Other (explain/list)

Units of Service: AAA must complete at least one category from the Units of Service below.

Units of Service categories include public education sessions, training sessions for professionals, training sessions for caregivers served by a Title IIIE Family Caregiver Support Program, educational materials distributed, and hours of activity spent developing a coordinated system which addresses elder abuse prevention, investigation, and prosecution.

When developing targets for each fiscal year, refer to data reported on the Elder Abuse Prevention Quarterly Activity Reports. Set realistic goals based upon the prior year's numbers and the resources available. Activities reported for the Title VII Elder Abuse Prevention Program must be distinct from activities reported for the LTC Ombudsman Program. No activity can be reported for both programs.

AAAs must provide one or more of the service categories below.

NOTE: The number of sessions refers to the number of presentations and not the number of attendees

- **Public Education Sessions** –Indicate the total number of projected education sessions for the general public on the identification, prevention, and treatment of elder abuse, neglect, and exploitation.
- Training Sessions for Professionals –Indicate the total number of projected training

sessions for professionals (service providers, nurses, social workers) on the identification, prevention, and treatment of elder abuse, neglect, and exploitation.

- Training Sessions for Caregivers Served by Title IIIE –Indicate the total number of projected training sessions for unpaid family caregivers who are receiving services under Title IIIE of the Older Americans Act (OAA) on the identification, prevention, and treatment of elder abuse, neglect, and exploitation. Older Americans Act Reauthorization Act of 2020, Section 302(3) 'Family caregiver' means an adult family member, or another individual, who is an informal provider of in-home and community care to an older individual or to an individual with Alzheimer's disease or a related disorder with neurological and organic brain dysfunction.
- Hours Spent Developing a Coordinated System to Respond to Elder Abuse –Indicate
  the number of hours to be spent developing a coordinated system to respond to elder
  abuse. This category includes time spent coordinating services provided by the AAA or its
  contracted service provider with services provided by Adult Protective Services, local law
  enforcement agencies, legal services providers, and other agencies involved in the
  protection of elder and dependent adults from abuse, neglect, and exploitation.
- Educational Materials Distributed —Indicate the type and number of educational materials to be distributed to the general public, professionals, and caregivers (this may include materials that have been developed by others) to help in the identification, prevention, and treatment of elder abuse, neglect, and exploitation.
- **Number of Individuals Served** –Indicate the total number of individuals expected to be reached by any of the above activities of this program.

### TITLE VII ELDER ABUSE PREVENTION SERVICE UNIT PLAN

The agency receiving Title VII Elder Abuse Prevention funding is: Contra Costa Senior Legal Services

Total # of	2024-2025	2025-2026	2026-2027	2027-2028
	252			
Individuals Served	950			
Public Education Sessions	10			
Training Sessions for	5			
Professionals				
Training Sessions for Caregivers served by Title IIIE	N/A			
Hours Spent Developing a Coordinated System	N/A			

Fiscal Year	Total # of Copies of Educational Materials to be Distributed	Description of Educational Materials
2024-2025	600	Elder abuse, consumer fraud, eviction issues, housing rights, advance care planning
2025-2026		
2026-2027		
2027-2028		

### TITLE IIIE SERVICE UNIT PLAN

### CCR Article 3, Section 7300(d)

### 2024-2028 Four-Year Planning Period

This Service Unit Plan (SUP) uses the five federally mandated service categories that encompass 16 subcategories. Refer to the <u>CDA Service Categories and Data Dictionary</u> for eligible activities and service unit measures. Specify proposed audience size or units of **service for ALL** budgeted funds.

Providing a goal with associated objectives is mandatory for services provided. The goal states the big picture and the objectives are the road map (specific and measurable activities) for achieving the big picture goal.

For example: **Goal 3**: Provide services to family caregivers that will support them in their caregiving role, thereby allowing the care receiver to maintain a healthy, safe lifestyle in the home setting.

- Objective 3.1: Contract for the delivery of virtual self-paced caregiver training modules.
   Review data monthly to strategize how to increase caregiver engagement in these modules.
- Objective 3.2: Facilitate a monthly in person support group for caregivers where they
  can share success stories and challenges, share information regarding experiences
  with HCBS. Respite day care will be available for their loved one if needed.
- Objective 3.3: Do caregiver assessments every 6 months to stay connected to the caregiver and knowledgeable about their needs.

### **Direct and/or Contracted IIIE Services**

	Biroot aria/or Contracted IIIE		
CATEGORIES (16 total)	1	2	3
Family Caregivers - Caregivers of Older Adults and Adults who are caring for an individual of any age with Alzheimer's disease or a related disorder with neurological and organic brain dysfunction.	Proposed Units of Service	Required Goal #(s)	Required Objective #(s)
Caregiver Access Case Management	Total hours	Required Goal #(s)	Required Objective #(s)
2024-2025	200	2, 3	
2025-2026			
2026-2027			
2027-2028			

Caregiver Access Information & Assistance	Total Contacts	Required Goal #(s)	Required Objective #(s)
2024-2025	707	2, 3	#(3)
2025-2026			
2026-2027			
2027-2028			
Caregiver Information Services	# Of activities and Total est. audience (contacts) for above:	Required Goal #(s)	Required Objective #(s)
2024-2025	# Of activities <u>41</u> and Total est. audience (contacts) for above: <u>381</u>	2, 3	
2025-2026	# Of activities and Total est. audience (contacts) for above:		
2026-2027	# Of activities and Total est. audience (contacts) for above:		
2027-2028	# Of activities and Total est. audience (contacts) for above:		
Caregiver Respite In- Home	Total hours	Required Goal #(s)	Required Objective #(s)
2024-2025	476	2, 3	
2025-2026			
2026-2027			
2027-2028			
Caregiver Respite Other	Total hours	Required Goal #(s)	Required Objective #(s)
2024-2025	1,451	2, 3	
2025-2026			
2026-2027			
2027-2028			
Caregiver Respite Out-of-Home Day Care	Total hours	Required Goal #(s)	Required Objective #(s)
2024-2025	N/A	N/A	
2025-2026			
2026-2027			
2027-2028			

Caregiver Respite	Total hours	Required	Required Objective
Out-of-Home Overnight Care		Goal #(s)	#(s)
2024-2025	N/A	N/A	
2025-2026	1471	,, .	
2026-2027			
2027-2028			
Caregiver Supplemental Services Assistive Technologies	Total Occurrences	Required Goal #(s)	Required Objective #(s)
2024-2025	60	2, 3	
2025-2026			
2026-2027			
2027-2028			
Caregiver Supplemental	Total hours	Required	Required Objective
Services Caregiver Assessment		Goal #(s)	#(s)
2024-2025	659	2, 3	
2025-2026			
2026-2027			
2027-2028			
Caregiver Supplemental Services Caregiver Registry	Total Occurrences	Required Goal #(s)	Required Objective #(s)
2024-2025	N/A	N/A	
2025-2026			
2026-2027			
2027-2028			
Caregiver Supplemental Services Consumable Supplies	Total occurrences	Required Goal #(s)	Required Objective #(s)
2024-2025	N/A	N/A	
2025-2026			
2026-2027			
2027-2028			

Caregiver Supplemental Services Home Modifications	Total occurrences	Required Goal #(s)	Required Objective #(s)
2024-2025	140	2, 3	
2025-2026			
2026-2027			
2027-2028			
Caregiver Supplemental Services Legal Consultation	Total contacts	Required Goal #(s)	Required Objective #(s)
2024-2025	N/A	N/A	
2025-2026			
2026-2027			
2027-2028			
Caregiver Support Groups	Total sessions	Required Goal #(s)	Required Objective #(s)
2024-2025	2,223	2, 3	
2025-2026			
2026-2027			
2027-2028			
Caregiver Support Training	Total hours	Required Goal #(s)	Required Objective #(s)
2024-2025	732	2, 3	
2025-2026			
2026-2027			
2027-2028			
Caregiver Support Counseling	Total hours	Required Goal #(s)	Required Objective #(s)
2024-2025	436	2, 3	
2025-2026			
2026-2027			
2027-2028			

**Direct and/or Contracted IIIE Services- Older Relative Caregivers** 

		1			
CATEGORIES (16 total)	1	2	3		
Older Relative Caregivers	Units of Service Goal #(s) Objec	of Service Goal #(s)			Objective #(s)
Caregiver Access Case Management	Total hours	Required Goal #(s)	Required Objective #(s)		
2024-2025	371	2, 3			
2025-2026					
2026-2027					
2027-2028					
Caregiver Access Information & Assistance	Total hours	Required Goal #(s)	Required Objective #(s)		
2024-2025	600	2, 3			
2025-2026					
2026-2027					
2027-2028					
Caregiver Information Services	# Of activities and Total est. audience (contacts) for above	Required Goal #(s)	Required Objective #(s)		
2024-2025	# Of activities: Total est. audience for above:				
2025-2026	# Of activities: Total est. audience for above:				
2026-2027	# Of activities: Total est. audience for above:				
2027-2028	# Of activities: Total est. audience for above:				
Caregiver Respite In- Home	Total hours	Required Goal #(s)	Required Objective #(s)		
2024-2025	N/A	N/A			
2025-2026					
2026-2027					
2027-2028					
1		1			

Caregiver Respite Other  2024-2025  2025-2026  2026-2027	N/A	Required Goal #(s)	Required Objective #(s)
2025-2026	N/A		
2025-2026	N/A	N/A	
2025-2026	N/A	N/A	
2026-2027			
2027-2028			
Caregiver Respite	Total hours	Required	Required
Out-of-Home		Goal #(s)	Objective #(s)
Day Care			
2024-2025	400	2, 3	
2025-2026			
2026-2027		<u> </u>	
2027-2028			
	Total hours	Required	Required
Out-of-Home		Goal #(s)	Objective #(s)
Overnight Care			
2024-2025	N/A	N/A	
2025-2026			
2026-2027			
2027-2028			
Caregiver Supplemental	Total Occurrences	Required	Required
Services Assistive		Goal #(s)	Objective #(s)
Technologies			
2024-2025	N/A	N/A	
2025-2026			
2026-2027			
2027-2028	7		
	Total hours	Required	Required
Services Caregiver		Goal #(s)	Objective #(s)
Assessment			
2024-2025	N/A	N/A	
2025-2026			
2026-2027			
2027-2028			

Caregiver Supplemental Services Caregiver	Total Occurrences	Required Goal #(s)	Required Objective #(s)
Registry			
2024-2025	N/A	N/A	
2025-2026			
2026-2027			
2027-2028			
Caregiver Supplemental Services Consumable Supplies	Total occurrences	Required Goal #(s)	Required Objective #(s)
2024-2025	N/A	N/A	
2025-2026			
2026-2027			
2027-2028			
Caregiver Supplemental Services Home Modifications	Total occurrences	Required Goal #(s)	Required Objective #(s)
2024-2025	N/A	N/A	
2025-2026			
2026-2027			
2027-2028			
Caregiver Supplemental Services Legal Consultation	Total contacts	Required Goal #(s)	Required Objective #(s)
2024-2025	N/A	N/A	
2025-2026			
2026-2027			
2027-2028			
Caregiver Support Groups	Total sessions	Required Goal #(s)	Required Objective #(s)
2024-2025	200	2, 3	
2025-2026			
2026-2027			
2027-2028			

Caregiver Support Training	Total hours	Required Goal #(s)	Required Objective #(s)
2024-2025	N/A	N/A	
2025-2026			
2026-2027			
2027-2028			
Caregiver Support Counseling	Total hours	Required Goal #(s)	Required Objective #(s)
2024-2025	N/A	N/A	
2025-2026			
2026-2027			
2027-2028			

<b>PSA</b>	7
------------	---

# HEALTH INSURANCE COUNSELING AND ADVOCACY PROGRAM (HICAP) SERVICE UNIT PLAN CCR Article 3 Section 7300(d)

CCR Article 3, Section 7300(d) WIC § 9535(b)

MULTIPLE PLANNING AND SERVICE AREA HICAPs (multi-PSA HICAP): Area Agencies on Aging (AAA) that are represented by a multi-PSA, HICAPs must coordinate with their "Managing" AAA to complete their respective PSA's HICAP Service Unit Plan.

CDA contracts with 26 AAAs to locally manage and provide HICAP services in all 58 counties. Four AAAs are contracted to provide HICAP services in multiple Planning and Service Areas (PSAs). The "Managing" AAA is responsible for providing HICAP services in a way that is equitable among the covered service areas.

**HICAP PAID LEGAL SERVICES:** Complete this section if HICAP Legal Services are included in the approved HICAP budget.

**STATE & FEDERAL PERFORMANCE TARGETS:** The HICAP is assessed based on State and Federal Performance Measures. AAAs should set targets in the service unit plan that meet or improve on each PM displayed on the *HICAP State and Federal Performance Measures* tool located online at:

https://www.aging.ca.gov/Providers\_and\_Partners/Area\_Agencies\_on\_Aging/Planning/

HICAP PMs are calculated from county-level data for all 33 PSAs. HICAP State and Federal PMs, include:

- PM 1.1 Clients Counseled: Number of finalized Intakes for clients/ beneficiaries that received HICAP services
- PM 1.2 Public and Media Events (PAM): Number of completed PAM forms categorized as "interactive" events
- PM 2.1 Client Contacts: Percentage of one-on-one interactions with any Medicare beneficiaries
- PM 2.2 PAM Outreach Contacts: Percentage of persons reached through events categorized as "interactive"
- ➤ PM 2.3 Medicare Beneficiaries Under 65: Percentage of one-on-one interactions with Medicare beneficiaries under the age of 65
- ➤ PM 2.4 Hard-to-Reach Contacts: Percentage of one-on-one interactions with "hard-to-reach" Medicare beneficiaries designated as,
  - PM 2.4a Low-income (LIS)
  - PM 2.4b Rural
  - PM 2.4c English Second Language (ESL)
- PM 2.5 Enrollment Contacts: Percentage of contacts with one or more qualifying enrollment topics discussed

HICAP service-level data are reported in CDA's Statewide HICAP Automated Reporting Program (SHARP) system per reporting requirements.

### **SECTION 1: STATE PERFORMANCE MEASURES**

HICAP Fiscal Year (FY)	PM 1.1 Clients Counseled (Estimated)	Goal Numbers
2024-2025	4,000	3
2025-2026		
2026-2027		
2027-2028		
HICAP Fiscal Year (FY)	PM 1.2 Public and Media Events (PAM) (Estimated)	Goal Numbers
2024-2025	100	3
2025-2026		
2026-2027		
2027-2028		

### **SECTION 2: FEDERAL PERFORMANCE MEASURES**

HICAP Fiscal Year (FY)	PM 2.1 Client Contacts (Interactive)	Goal Numbers
2024-2025	6,000	3
2025-2026		
2026-2027		
2027-2028		
HICAP Fiscal Year	PM 2.2 PAM Outreach (Interactive)	Goal Numbers
(FY)	(antor around)	
2024-2025	4,000	3
		3
2024-2025		3

HICAP Fiscal Year (FY)	PM 2.3 Medicare Beneficiaries Under 65	Goal Numbers
2024-2025	800	3
2025-2026		
2026-2027		
2027-2028		

HICAP Fiscal Year (FY)	PM 2.4 Hard to Reach (Total)	PM 2.4a LIS	PM 2.4b Rural	PM 2.4c ESL	Goal Numbers
2024-2025	2,703	2,145	0	558	5,406
2025-2026					
2026-2027					
2027-2028					

HICAP Fiscal Year (FY)	PM 2.5 Enrollment Contacts (Qualifying)	Goal Numbers
2024-2025	7,964	3
2025-2026		
2026-2027		
2027-2028		

SECTION 3: HICAP LEGAL SERVICES UNITS OF SERVICE (IF APPLICABLE)<sup>26</sup>

HICAP Fiscal Year (FY)	PM 3.1 Estimated Number of Clients Represented Per FY (Unit of Service)	Goal Numbers
2024-2025	10	3
2025-2026		
2026-2027		
2027-2028		
HICAP Fiscal Year (FY)	PM 3.2 Estimated Number of Legal Representation Hours Per FY (Unit of Service)	Goal Numbers
2024-2025	35	3
2025-2026		
2026-2027		
2027-2028		
HICAP Fiscal Year (FY)	PM 3.3 Estimated Number of Program Consultation Hours Per FY (Unit of Service)	Goal Numbers
2024-2025	9	3
2025-2026		
2026-2027		
2027-2028		

<sup>8</sup> Requires a contract for using HICAP funds to pay for HICAP Legal Services.

### **COMMUNITY SENIOR CENTERS AND FOCAL POINTS LIST**

CCR Title 22, Article 3, Section 7302(a)(14), 45 CFR Section 1321.53(c), Older Americans Act Reauthorization Act of 2020, Section 306(a) and 102(21)(36)

In the form below, provide the current list of designated community senior centers and focal points with <u>addresses</u>. This information must match the total number of senior centers and focal points reported in the Older Americans Act Performance System (OAAPS) State Performance Report (SPR) module of the California Aging Reporting System.

Designated Community Focal Point	Address
Alcosta Senior Center	9300 Alcosta Boulevard, San Ramon 94582
Antioch Senior Center	415 W 2nd Street, Antioch, CA 94509
Brentwood Senior Center	193 Griffith Lane, Brentwood 94513
Concord Senior Center	2727 Parkside Circle, Concord 94518
Danville Senior Center	115 E. Prospect Avenue, Danville 94526
Hercules Senior Center	111 Civic Drive, Hercules, CA 94547
Lafayette Senior Services	500 St. Mary's Road, Lafayette 94549
Martinez Senior Center	818 Green Street, Martinez, CA 94553
Oakley Senior Center	215 Second Street, Oakley 94561
Open House Senior Center	6500 Stockton Avenue, El Cerrito 94530
Pinole Senior Center	2500 Charles Street, Pinole 94564
Pittsburg Senior Center	300 Presidio Lane, Pittsburg, CA 94565
Pleasant Hill Senior Center	233 Gregory Lane, Pleasant Hill, CA 94523
Richmond Annex Senior Center	5801 Huntington Avenue, Richmond
Richmond Senior Citizens Center	2525 Macdonald Avenue, Richmond, CA 94804
San Pablo Senior Center	1943 Church Lane, San Pablo, CA 94806
Walnut Creek Senior Center	1375 Civic Drive, Walnut Creek

Senior Center	Address
Alcosta Senior Center	9300 Alcosta Boulevard, San Ramon 94582
Antioch Senior Center	415 W 2nd Street, Antioch, CA 94509
Bay Point/Ambrose Center	3105 Willow Pass Road, Bay Point 94565
Brentwood Senior Center	193 Griffith Lane, Brentwood 94513
Concord Senior Center	2727 Parkside Circle, Concord 94518

Danville Senior Center	115 E. Prospect Avenue, Danville 94526
El Cerrito Senior Center	7007 Moeser Lane, El Cerrito 94530
Hercules Senior Center	111 Civic Drive, Hercules, CA 94547
Lafayette Senior Services	500 St. Mary's Road, Lafayette 94549
Martinez Senior Center	818 Green Street, Martinez, CA 94553
North Richmond Senior Center	515 Silver Avenue, Richmond 94801
Oakley Senior Center	215 Second Street, Oakley 94561
Open House Senior Center	6500 Stockton Avenue, El Cerrito 94530
Pinole Senior Center	2500 Charles Street, Pinole 94564
Pittsburg Senior Center	300 Presidio Lane, Pittsburg, CA 94565
Pleasant Hill Senior Center	233 Gregory Lane, Pleasant Hill, CA 94523
Richmond Annex Senior Center	5801 Huntington Avenue, Richmond
Richmond Senior Citizens Center	2525 Macdonald Avenue, Richmond, CA 94804
Rodeo Senior Center	189 Parker Avenue, Rodeo 94547
San Pablo Senior Center	1943 Church Lane, San Pablo, CA 94806
Walnut Creek Senior Center	1375 Civic Drive, Walnut Creek

### **SECTION 10. FAMILY CAREGIVER SUPPORT PROGRAM**

Notice of Intent for Non-Provision of FCSP Multifaceted Systems of Support Services
Older Americans Act Reauthorization Act of 2020, Section 373(a) and (b)
2024-2028 Four-Year Planning Cycle

Based on the AAA's needs assessment and subsequent review of current support needs and services for **family caregivers**, indicate what services the AAA **intends** to provide using Title IIIE and/or matching FCSP funds for both.

Check YES or NO for each of the services\* identified below and indicate if the service will be provided directly or contracted. If the AAA will not provide at least one service subcategory for each of the five main categories, a justification for services not provided is required in the space below.

### **Family Caregiver Services**

Category	2024-2025	2025-2026	2026-2027	2027-2028
Caregiver Access	Yes Direct	☐ Yes Direct	Yes Direct	Yes Direct
□ Case Management     □ Information and     □	Yes Contract	☐ Yes Contract	☐ Yes Contract	☐ Yes Contract
Assistance	□No	□No	□No	□No
Caregiver Information	Yes Direct	☐ Yes Direct	☐ Yes Direct	Yes Direct
Services  Information Services		☐ Yes Contract	☐ Yes Contract	☐ Yes Contract
Information dervices	□No	□No	□No	□No
Caregiver Support	Yes Direct	☐ Yes Direct	Yes Direct	Yes Direct
<ul><li>☑ Training</li><li>☑ Support Groups</li></ul>	Yes Contract	☐ Yes Contract	☐ Yes Contract	☐ Yes Contract
Counseling	□No	□No	□No	□No
Caregiver Respite	☐ Yes Direct	Yes Direct	Yes Direct	Yes Direct
<ul><li>☑ In Home</li><li>☑ Out of Home (Day)</li></ul>		☐ Yes Contract	☐ Yes Contract	☐ Yes Contract
☐ Out of Home (Overnight)	□No	☐ No	□ No	□No
Other: Personal Care, Homemaker				
Caregiver Supplemental	☐ Yes Direct	Yes Direct	Yes Direct	Yes Direct
☐ Legal Consultation☐ Consumable Supplies		☐ Yes Contract	☐ Yes Contract	☐ Yes Contract
☐Home Modifications	□No	□ No	□ No	□No
Other (Registry)				

**Older Relative Caregiver Services** 

Category	2024-2025	2025-2026	2026-2027	2027-2028
Caregiver Access	Yes Direct	Yes Direct	Yes Direct	Yes Direct
□ Case Management     □ Information and     □		☐ Yes Contract	☐ Yes Contract	☐ Yes Contract
Assistance	□No	□No	□No	□No
Caregiver Information	☐ Yes Direct	☐ Yes Direct	☐ Yes Direct	☐ Yes Direct
Services  Information Services	☐ Yes Contract	☐ Yes Contract	☐ Yes Contract	☐ Yes Contract
Information convious	□No	□No	□No	□ No
Caregiver Support	Yes Direct	Yes Direct	☐ Yes Direct	Yes Direct
☐ Training ☐ Support Groups		☐ Yes Contract	☐ Yes Contract	☐ Yes Contract
Counseling	□No	□No	□No	□No
Caregiver Respite	Yes Direct	☐ Yes Direct	☐ Yes Direct	Yes Direct
☐ In Home ☐ Out of Home (Day)		☐ Yes Contract	☐ Yes Contract	☐ Yes Contract
Out of Home (Overnight) Other:	□No	□No	□No	□No
Caregiver Supplemental	Yes Direct	☐ Yes Direct	Yes Direct	Yes Direct
Legal Consultation Consumable Supplies	☐ Yes Contract	☐ Yes Contract	Yes Contract	Yes Contract
Home Modifications Assistive Technology Other (Assessment)	□No	□ No	□ No	□ No
Other (Registry)				

**Justification:** If any of the five main categories are **NOT** being provided please explain how the need is already being met in the PSA. If the justification information is the same, multiple service categories can be grouped in the justification statement. The justification must include the following:

- 1. Provider name and address.
- 2. Description of the service(s) they provide (services should match those in the CDA Service Category and Data Dictionary
- 3. Where is the service provided (entire PSA, certain counties)?
- 4. How does the AAA ensure that the service continues to be provided in the PSA without the use of Title IIIE funds

**Note**: The AAA is responsible for ensuring that the information listed for these organizations is up to date. Please include any updates in the Area Plan Update process.

### Example of Justification:

1. Provider name and address:

ABC Aging Services 1234 Helping Hand Drive City, CA Zip

2. Description of the service(s) they provide (services should match those in the CDA Service Category and Data Dictionary):

This agency offers Supplemental Services/Home Modifications and Supplemental Services/Assistive Technologies. We can refer family caregivers in need of things such as shower grab bars, shower entry ramp, medication organizer/dispenser, iPad for virtual medical visits, etc.

- 3. Where are the service is provided (entire PSA, certain counties, etc.)? Entire PSA
- 4. How does the AAA ensures that the service continues to be provided in the PSA without the use of Title IIIE funds?

This agency is listed in our Information and Assistance Resource File as a non OAA community-based organization. The AAA updates the I&A resource file annually. During this process, the AAA calls the agency to confirm information is still accurate & up-to-date.

### **JUSTIFICATION**

PSA 7 offers services in all five categories of Family Caregiver Services and provides services in three of the five categories of Older Relative Caregiver Services. For the categories of Caregiver Information and Caregiver Supplemental Services, the AAA subcontracts with the community-based providers listed below to ensure that services are available for older relative caregivers. Older relative caregivers will be referred to these agencies should need services.

<u>Information Services</u>: the following agencies will provide Community Education and will serve caregivers throughout the PSA.

- Alzheimer's Association 2290 N. 1<sup>st</sup> Street, Suite 10 San Jose, CA 95131
- Family Caregiver Alliance
   101 Montgomery Street, Suite 2150
   San Francisco, CA 94104

<u>Caregiver Supplemental Services</u>: the following agencies will provide services under this category. All providers listed below will serve caregivers throughout the PSA.

- Home Modification and Assistive Technology Meals on Wheels Diablo Region 1300 Civic Drive Walnut Creek, CA 9596
- 2. Caregiver Assessment

Alzheimer's Association 2290 N. 1<sup>st</sup> Street, Suite 10 San Jose, CA 95131

Family Caregiver Alliance 101 Montgomery Street, Suite 2150 San Francisco, CA 94104

Jewish Family & Community Services 2484 Shattuck Avenue, Suite 210 Berkeley, CA 94704

### **SECTION 11. LEGAL ASSISTANCE**

### 2024-2028 Four-Year Area Planning Cycle

This section <u>must</u> be completed and submitted annually. The Older Americans Act Reauthorization Act of 2020 designates legal assistance as a priority service under Title III B [42 USC §3026(a)(2)]<sup>12.</sup> CDA developed *California Statewide Guidelines for Legal Assistance* (Guidelines), which are to be used as best practices by CDA, AAAs and LSPs in the contracting and monitoring processes for legal services, and located at: <a href="https://aging.ca.gov/Providers">https://aging.ca.gov/Providers</a> and Partners/Legal Services/#pp-gg

 Based on your local needs assessment, what percentage of Title IIIB funding is allocated to Legal Services? Discuss:

Seventeen percent of PSA 7's IIIB funding is allocated to Legal Services. This allocation is based on the proposal received from PSA 7's most recently issued RFP (2021) for Title IIIB.

2. How have your local needs changed in the past year(s)? Please identify any changes (include whether the change affected the level of funding and the difference in funding levels in the past four years). **Discuss:** 

Demand for services has remained high, concentrated most heavily on housing issues. Forty-nine percent of cases have been housing related, almost all related to eviction prevention. Rents continue to rise, and the percentage of the population experiencing homelessness aged 60 years or older is now at 34%. Legal Service Provider (LSP) is making every effort to bring services closer to the population it serves by coordinating clinics in the community, which increases costs to provide services. LSP expects to double these clinics in the coming year.

The need to deliver services in languages other than English has increased. Recruiting bilingual staff has been a challenge. Legal Service Provider is exploring using volunteers to address this language gap.

3. How does the AAA's contract/agreement with the Legal Services Provider(s) (LSPs) specify and ensure that the LSPs are expected to use the California Statewide Guidelines in the provision of OAA legal services? Discuss:

The agreement with the LSP includes expectations to use the California Statewide Guidelines in the provision of OAA legal services.

- **4.** How does the AAA collaborate with the Legal Services Provider(s) to jointly establish specific priority issues for legal services? What are the top four (4) priority legal issues in your PSA? **Discuss:** 
  - Housing Preservation
  - Prevention of Elder Abuse
  - Access to Benefits, esp. Health care
  - Fraud and scams prevention

**5.** How does the AAA collaborate with the Legal Services Provider(s) to jointly identify the target population? What is the targeted senior population and mechanism for reaching targeted groups in your PSA? **Discuss:** 

The AAA collaborates with the LSP, Contra Costa Senior Legal Services (CCSLS), to identify the target population. The target population is older adults with the greatest social and economic need. The mechanism for reaching them is through outreach and education at senior centers, nutrition sites, senior housing complexes, community events, and gathering places with diverse racial/ethnic populations, such as San Pablo and Bay Point. CCSLS distributes brochures about its services in English, Spanish, and several Asian languages. CCSLS employs Spanish-speaking staff and provides outreach at immigration fairs. Website can be accessed in many different languages (via Google translate) and use of a language line for other languages (recently Farsi and Hindi). The CCSLS recently conducted a study identifying zip codes with the highest proportion of indigent elders and are targeting partners and facilities in those areas for services. Additionally, CCSLS collaborates with Ombudsman Services (Empowered Aging) to reach long-term care facility residents.

6. How many legal assistance service providers are in your PSA? Complete table below.

Fiscal Year	# of Legal Assistance Services Providers	Did the number of service providers change? If so please explain
2024-2025	1	No
2025-2026		
2026-2027		
2027-2028		

7. What methods of outreach are Legal Services Providers using? Discuss:

The LSP conducts outreach through an accessible website, which includes a video describing its services. The LSP also has a blog. The LSP relies on frequent in-person and virtual outreach (over 50 events in the last year), ongoing Google Ads campaigns, flyer distribution at senior centers, food bank pantry sites, and Home-Delivered Mea clients. In addition, referrals are received from Adult Protective Services, Family Justice Centers, Empowered Aging (LTC ombudsman Services), Contra Costa Bar Association, senior centers, Information & Assistance, etc.

<sup>&</sup>lt;sup>12</sup> For Information related to Legal Services, contact Jeremy A. Avila at 916 419-7500 or <u>Jeremy.Avila@aging.ca.gov</u>

8. What geographic regions are covered by each provider? Complete table below:

Fiscal Year	Name of Provider	Geographic Region covered
2024-2025	a. Contra Costa Senior Legal	a. Contra Costa County
LULT LULU	Services	b.
	b.	C.
	C.	
	a.	a.
2025-2026	b.	b.
	C.	C.
	a.	a.
2026-2027	b.	b.
2020 2021	C.	C.
	a.	a.
2027-2028	b.	b.
202. 2020	C.	C.

9. Discuss how older adults access Legal Services in your PSA and whether they can receive assistance remotely (e.g., virtual legal clinics, phone, U.S. Mail, etc.). **Discuss:** 

Older adults in PSA 7 can access Legal Services at senior centers LSP's office in person or by telephone. LSP also conducts virtual and in-person clinics at senior housing sites, assisted living facilities, and at client's home if they are homebound and in need of immediate help.

**10.** Identify the major types of legal issues that are handled by the Title IIIB legal provider(s) in your PSA (please include new legal problem trends in your area). **Discuss:** 

The following are legal issues handled by the Title IIIB LSP in PSA 7:

- Eviction and other housing issues: assists seniors with problems relating to housing, including assistance with publicly subsidized housing, eviction defense, improving housing conditions, lockouts and utility shut offs.
- Elder abuse: assists victims of abuse to enforce their rights against their abusers. Services include advising seniors about financial elder abuse, fraud and senior scams, assistance with obtaining Elder Abuse Restraining Orders, and advising and assisting clients victimized by identity theft or fraud.
- Consumer and individual rights: advises debtors about their rights, assists with debt collector lawsuits, and finds resolution for some contract disputes.
- Public Benefits: assists with waivers and reconsiderations in SSI overpayment matters.
- Planning for incapacity: engages in planning for incapacity by drafting durable power of attorney and Advance Health Care Directives.

**11.**What are the barriers to accessing legal assistance in your PSA? Include proposed strategies for overcoming such barriers. **Discuss:** 

The LSP is small and has a limited ability to conduct outreach in languages other than Spanish and English. As a result of a survey about access to its services, the LSP has increased the accessibility of services remotely and also increased its presence in localities far removed from the physical office. Volunteers can help surmount both geographical and linguistic barriers and increased efforts are being made to recruit more volunteers. Seniors also have difficulty with transportation. While services are available by telephone, many legal issues require review of documents or in-person assessment of capacity. The LSP is collaborating with other agencies, such as the Family Justice Center, to provide services in the county's western and eastern regions.

**12.** What other organizations or groups does your legal service provider coordinate services with? **Discuss:** 

The Legal Service Provider coordinates services with Adult Protective Services, Family Justice Centers, Ombudsman Services (Empowered Aging), Contra Costa Bar Association, senior centers, Information & Assistance, Meals on Wheels Diablo Region, etc. In addition, it collaborates with partner agencies on many projects, including the Elder Abuse Prevention Project and the Abuse in Later Life Program, East County Senior Resource Initiative, the Resident Empowerment Program, and Pop-up Legal Clinics, etc.

### **SECTION 12. DISASTER PREPAREDNESS**

**Disaster Preparation Planning** Conducted for the 2024-2028 Planning Cycle Older Americans Act Reauthorization Act of 2020, Section 306(a)(17); 310, CCR Title 22, Sections 7529 (a)(4) and 7547, W&I Code Division 8.5, Sections 9625 and 9716, CDA Standard Agreement, Exhibit E, Article 1, 22-25, Program Memo 10-29(P)

- Describe how the AAA coordinates its disaster preparedness plans, policies, and procedures for emergency preparedness and response as required in OAA, Title III, Section 310 with:
  - local emergency response agencies,
  - · relief organizations,
  - state and local governments, and
  - other organizations responsible
- 2. Identify each of the local Office of Emergency Services (OES) contact person(s) within the PSA that the AAA will coordinate with in the event of a disaster (add additional information as needed for each OES within the PSA):

Name	Title	Telephone	E-Mail
Rick Kovar	OES Manager	Office: 925-655-0123 Cell:	rkovar@so.cccounty.us
Julie Cavallero	Senior Emergency Planning Coordinator	Office: 925-655-0116 Cell:	Jcava001@so.cccounty.us

3. Identify the Disaster Response Coordinator within the AAA:

Name	Title	Telephone	E-Mail
TBD (Vacant)	AAA Director	Office: 925-655-0771	
		Cell:	

4. List critical services the AAA will continue to provide to the participants after a disaster and describe how these services will be delivered (i.e., Wellness Checks, Information, Nutrition programs):

Critical Services	How Delivered?
A Home-Delivered Meal Program	A AAA staff will help deliver meals.
B Ombudsman Services	<b>B</b> AAA to ensure that contractor continues to provide services to facility residents during a disaster. AAA to provide support to contractor.
C Congregate Meal Program (if safe to open)	C AAA staff will help serve meals.

<b>D</b> Information & Assistance	D Services will continue after a disaster. The program's platform is online and can be accessed remotely by Social Workers (call center staff). Clients can continue to call the central intake phone number, and staff can pick-up the call from any location.
-----------------------------------	---

 List critical services the AAA will provide to its operations after a disaster and describe how these services will be delivered (i.e., Cyber Attack, Fire at your building, Evacuation of site, Employee needs)

Critical Services	How Delivered?
A Emergency shelters	A County employees will staff shelters.
B Information & Assistance	<b>B</b> Services will continue after a disaster. The
	program's platform is online and can be
	accessed remotely by Social Workers (call
	center staff). Clients can continue to call the
	central intake phone number, and staff can pick-
	up the call from any location.
C Home-Delivered Meal Program	<b>C</b> Service is subcontracted to community-based
	agencies. AAA monitors providers' disaster/
	continuity of operations plan, retains a copy of
	agency plans, and ensures the plan is followed
	during and after a disaster. AAA will remain
	accessible through its I&A line.
<b>D</b> Ombudsman Services	<b>D</b> Service is subcontracted to a community-
	based agency. AAA monitors provider's disaster/
	continuity of operations plan, retains a copy of
	agency plan, and ensures the plan is followed
	during and after a disaster. AAA will remain
	accessible through its I&A line.

- 6. List critical resources the AAA needs to continue operations.
  - Communication telephone, e-mail, cell
  - Funding access to emergency funds as needed to continue operations and to ensure subcontractors/providers have funds needed to continue operations.
  - Staffing includes temporary staff to fill-in gaps in staffing to continue operations.
  - Alternative site if location is not accessible or safe to occupy, alternative site should be available to continue operations.
- 7. List any agencies or private/non-government organizations with which the AAA has formal or nonformal emergency preparation or response agreements. (contractual or MOU)

The AAA is part of the Contra Costa County Employment and Human Services Department (EHSD), which is responsible for care and shelter in the event of a major disaster. EHSD has formal agreements with the American Red Cross, Contra Costa

County Office of Emergency Services, Contra Costa County Health Department, and Contra Costa Sherriff's Department.

- 8. Describe how the AAA will:
  - Identify vulnerable populations:
  - Identify possible needs of the participants before a disaster event (PSPS, Flood, Earthquake, ETC)
  - Follow up with vulnerable populations after a disaster event.

**Identify vulnerable populations** - The AAA utilizes information obtained from the In-Home Support Services program, GetCare home-delivered meal client data, and the aging network in Contra Costa County to identify vulnerable at-risk individuals. The aging network consists of a collaboration of Ombudsman Services, AAA contractors, and non-profit organizations whose purposes is to serve and advocate for older adults.

**Follow-up with these vulnerable populations after a disaster event -** Protocols are in place to identify at risk populations and arrange for shelter care for those with special needs. AAA works with the Ombudsman Program to ensure skilled nursing facilities, assisted living facilities, and residential care homes provide for their clients, residents, and patients during and after a disaster.

- 9. How is disaster preparedness training provided?
  - AAA to participants and caregivers
  - To staff and subcontractors

The AAA ensures the preparedness of its organization and staff to meet the challenges of a disaster. The main responsibility of the AAA is to support the emergency management community to ensure that the disaster-related needs of older adults and persons with disabilities receive access to overall community disaster planning services. The AAA is part of the Contra Costa County structure and therefore conforms to the County's overall plan for disaster response and preparedness. One element of the County's plan enforces the requirement of County staff, including AAA staff, to serve as official disaster preparedness workers in accordance with Section 3100 of the California Government Code.

PSA	7

### **SECTION 13. NOTICE OF INTENT TO PROVIDE DIRECT SERVICES**

CCR Article 3, Section 7320 (a)(b) and 42 USC Section 3027(a)(8)(C)

If a AAA plans to directly provide any of the following services, it is required to provide a description of the methods that will be used to assure that target populations throughout the PSA will be served.

Check if not providing any of the below-listed direct services.				
Check applicable direct services  Title IIIB  ☐ Information and Assistance ☐ Case Management ☐ Outreach ☐ Program Development ☐ Coordination ☐ Long Term Care Ombudsman	Check ea 24-25 ⊠ □ □ □ □	ach applica 25-26	ble Fiscal 26-27	Year 27-28
Title IIID  ☐ Health Promotion – Evidence-Based	<b>24-25</b>	25-26	<b>26-27</b>	<b>27-28</b>
Title IIIE <sup>9</sup> ☐ Information Services ☐ Access Assistance ☐ Support Services ☐ Respite Services ☐ Supplemental Services	<b>24-25</b>	<b>25-26</b>	<b>26-27</b>	<b>27-28</b>
Title VII  ☐ Long Term Care Ombudsman	<b>24-25</b>	<b>25-26</b>	<b>26-27</b>	27-28
Title VII  ☐ Prevention of Elder Abuse, Neglect,	<b>24-25</b>	<b>25-26</b>	<b>26-27</b>	27-28

Describe methods to be used to ensure target populations will be served throughout the PSA.

The AAA will ensure that subcontractors have an outreach plan that includes activities that focus on reaching target populations. During the monitoring of subcontractors, AAA staff will review services provided to target populations via records of the demographic profile of clients served. Additionally, in setting contract agreements with providers, the AAA requires that service plans include a measurable objective specific to reaching the target populations.

and Exploitation.

<sup>&</sup>lt;sup>8</sup> Refer to CDA Service Categories and Data Dictionary.

### **SECTION 14. REQUEST FOR APPROVAL TO PROVIDE DIRECT SERVICES**

Complete and submit for CDA approval each direct service not specified previously. The request for approval may include multiple funding sources for a specific service.
☐ Check box if not requesting approval to provide any direct services.
Identify Service Category: <u>Title IIIC-1 Congregate Meal Program and HICAP</u>
Check applicable funding source:9
□IIIB
⊠ IIIC-1
□ IIIC-2
□ IIIE
□VII
Request for Approval Justification:
<ul> <li>Necessary to Assure an Adequate Supply of Service <u>OR</u></li> <li>☐ More cost effective if provided by the AAA than if purchased from a comparable service provider.</li> </ul>
Check all fiscal year(s) the AAA intends to provide service during this Area Plan cycle.
⊠ FY 24-25 □ FY 25-26 □ FY 26-27 □ FY 27-28
<b>Provide:</b> documentation below that substantiates this request for direct delivery of the above stated service <sup>10:</sup>
9 Section 15 does not apply to Title V (SCSEP).  10 For a HICAP direct services waiver, the managing AAA of HICAP services must document that all affected AAAs

agree.

Page **70** of **83** 

# **GOVERNING BOARD MEMBERSHIP** 2024-2028 Four-Year Area Plan Cycle

CCR Article 3, Section 7302(a)(11)

### **Total Number of Board Members:**

Name and Title of Officers:	Office Term Expires:
Federal Glover, District V - Chair	December 2025
Candace Anderson, District II – Vice-Chair	December 2025

### Names and Titles of All Members: Board Term Expires:

John Gioia, District I	December 2027
Candace Anderson, District II	December 2025
Diane Burgis, District III	December 2025
Ken Carlson, District IV	December 2027
Federal Glover, District V	December 2025

Explain any expiring terms – have they been replaced, renewed, or other?

# **ADVISORY COUNCIL MEMBERSHIP** 2024-2028 Four-Year Planning Cycle

Older Americans Act Reauthorization Act of 2020 Section 306(a)(6)(D) 45 CFR, Section 1321.57 CCR Article 3, Section 7302(a)(12)

Total Council Membership (include vacancies) 40

Number and Percent of Council Members over age 60 20

80 % Council 60+

% Of PSA's

% on

Race/Ethnic Composition	60+Population	<u>Advisory</u>
White	61%	80%
Hispanic	13%	0%
Black	8%	12%
Asian/Pacific Islander	0.5%	8%
Native American/Alaskan Native	0.2%	0%
Other	17.3%	4%

# Name and Title of Officers:

**Office Term Expires:** 

Jill Kleiner, Member-At-Large #19, President	September 30, 2024
James Donnelly, Town of Danville Representative, Vice- President	September 30, 2024
Candace Evans, Secretary/Treasurer	September 30, 2024

# Name and Title of other members:

Office Term Expires:

Michelle Berman, City of Clayton Representative	September 30, 2024
Mary Bruns, Member-At-Large #15	September 30, 2024
Cate Burkhart, City of Richmond Representative	September 30, 2024
Deborah Card, Member-At-Large #5	September 30, 2024
Kevin Donovan, Member-At-Large #17	September 30, 2024
Jennifer Doran, City of Hercules Representative	September 30, 2024
Rudy Fernandez, City of Antioch Representative	September 30, 2024
Jody Iorns, City of Martinez Representative	September 30, 2024
Carol Kehoe, City of El Cerrito Representative	September 30, 2024
Shirley Krohn, Member-At-Large #2	September 30, 2024
George Lee, Member-At-Large #8	September 30, 2024
Steve Lipson, Member-At-Large #6	September 30, 2024

Nuru Neemuchwalla, Member-At-Large #12	September 30, 2024
Brian O'Toole, Member-At-Large #16	September 30, 2024
Penny Reed, Member-At-Large #1	September 30, 2024
Raju Ramapriya, Member-At-Large #13	September 30, 2024
Michael Rigsby, City of Oakley Representative	September 30, 2024
Sam Sakai-Miller, Member-At-Large #20	September 30, 2024
Sara Shafiabady, Member-At-Large #4	September 30, 2024
Terri Tobey, Member-At-Large #10	September 30, 2024
Lorna Van Ackeren, City of Pleasant Hill Representative	September 30, 2024
Michael Wener, Member-At-Large #18	September 30, 2024
Dennis Yee, Member-At-Large #14	September 30, 2024
ALTERNATE(S):	
Mike Awadalla, Member-At-Large # 7	September 30, 2024

Indicate which member(s) represent each of the "Other
Representation" categories listed below.
Yes No
Representative with Low Income
Representative with a Disability
□ Supportive Services Provider
☐ Health Care Provider
□ Local Elected Officials
□ Persons with Leadership Experience in Private and Voluntary Sectors
Yes No Additional Other (Optional)
□ Family Caregiver, including older relative caregiver
☐ ☐ Tribal Representative
□
☐ Other

# Explain any "No" answer(s):

Explain what happens when term expires, for example, are the members permitted to remain in their positions until reappointments are secured? Have they been replaced, renewed or other?

Membership on the Advisory Council on Aging is not term limited. When a member's term expires, they have an opportunity to reapply for reappointment. When a member's seat becomes vacant, it remains unoccupied until an appointment is secured.

Briefly describe the local governing board's process to appoint Advisory Council members:

The County Board of Supervisors is the AAA's governing board. The AAA is under the County Employment and Human Services Department (EHSD). Nominations on the Advisory Council on Aging are vetted by the EHSD Director and presented to the Board's Family and Human Services (FHS) Committee for approval. Once approved by the FHS, nominations are presented to the Board for approval of the appointment.

<b>PSA</b>	7

# SECTION 17. MULTIPURPOSE SENIOR CENTER ACQUISITION OR CONSTRUCTION COMPLIANCE REVIEW<sup>11</sup>

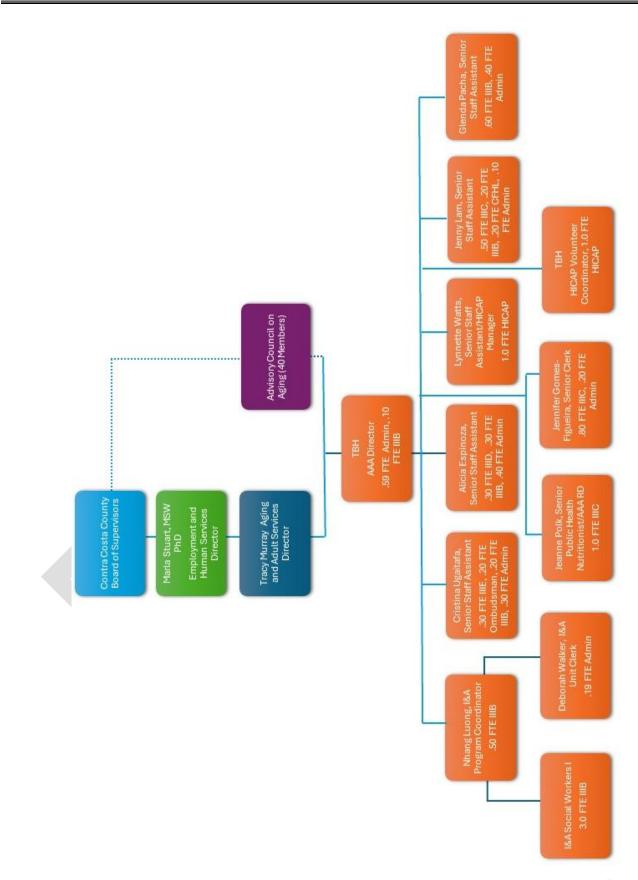
# CCR Title 22, Article 3, Section 7302(a)(15) 20-year tracking requirement

No. Title IIIB funds not used for Acquisition or Construction.
Yes. Title IIIB funds used for Acquisition or Construction.

Title III Grantee and/or Senior Center (complete the chart below):

Title III Grantee and/or Senior Center	Type Acq/Const	IIIB Funds Awarded	% Total Cost	Recapture Period Begin	Recapture Period End	Compliance Verification State Use Only
Name: Address:						
Name: Address:						
Name: Address:						
Name: Address:						

Acquisition is defined as obtaining ownership of an existing facility (in fee simple or by lease for 10 years or more) for use as a Multipurpose Senior Center.



## **SECTION 19. ASSURANCES**

Pursuant to the Older Americans Act Reauthorization Act of 2020, (OAA), the Area Agency on Aging assures that it will:

## A. Assurances

# 1. OAA 306(a)(2)

Provide an adequate proportion, as required under Older Americans Act Reauthorization Act of 2020 Section 307(a)(2), of the amount allotted for part B to the planning and service area will be expended for the delivery of each of the following categories of services—

- (A) services associated with access to services (transportation, health services (including mental and behavioral health services) outreach, information and assistance, (which may include information and assistance to consumers on availability of services under part B and how to receive benefits under and participate in publicly supported programs for which the consumer may be eligible) and case management services);
- (B) in-home services, including supportive services for families of older individuals with Alzheimer's disease and related disorders with neurological and organic brain dysfunction; and
- (C) legal assistance; and assurances that the area agency on aging will report annually to the State agency in detail the amount of funds expended for each such category during the fiscal year most recently concluded;

# 2. OAA 306(a)(4)(A)(i)(I-II)

- (I) provide assurances that the area agency on aging will -
  - (aa) set specific objectives, consistent with State policy, for providing services to older individuals with greatest economic need, older individuals with greatest social need, and older individuals at risk for institutional placement;
  - (bb) include specific objectives for providing services to low-income minority older individuals, older individuals with limited English proficiency, and older individuals residing in rural areas; and;
- (II) include proposed methods to achieve the objectives described in (aa) and (bb) of subclause (I);

# 3. OAA 306(a)(4)(A)(ii)

Include in each agreement made with a provider of any service under this title, a requirement that such provider will—

- (I) specify how the provider intends to satisfy the service needs of low-income minority individuals, older individuals with limited English proficiency, and older individuals residing in rural areas in the area served by the provider;
- (II) to the maximum extent feasible, provide services to low-income minority individuals, older individuals with limited English proficiency, and older individuals residing in rural areas in accordance with their need for such services; and
- (III) meet specific objectives established by the area agency on aging, for providing services to low-income minority individuals, older individuals with limited English

proficiency, and older individuals residing in rural areas within the planning and service area.

# 4. OAA 306(a)(4)(A)(iii)

With respect to the fiscal year preceding the fiscal year for which such plan is prepared—

- (I) identify the number of low-income minority older individuals in the planning and service area.
- (II) describe the methods used to satisfy the service needs of such minority older individuals; and
- (III) provide information on the extent to which the area agency on aging met the objectives described in assurance number 2.

# 5. OAA 306(a)(4)(B)

Use outreach efforts that —

- (i) identify individuals eligible for assistance under this Act, with special emphasis on—
  - (I) older individuals residing in rural areas.
  - (II) older individuals with greatest economic need (with particular attention to low-income minority individuals and older individuals residing in rural areas);
  - (III) older individuals with greatest social need (with particular attention to low-income minority individuals and older individuals residing in rural areas);
  - (IV) older individuals with severe disabilities.
  - (V) older individuals with limited English proficiency.
  - (VI) older individuals with Alzheimer's disease and related disorders with neurological and organic brain dysfunction (and the caretakers of such individuals); and
  - (VII) older individuals at risk for institutional placement, specifically including survivors of the Holocaust; and
- (ii) inform the older individuals referred to in sub-clauses (I) through (VII) of clause (i), and the caretakers of such individuals, of the availability of such assistance;

# 6. OAA 306(a)(4)(C)

Contain an assurance that the Area Agency on Aging will ensure that each activity undertaken by the agency, including planning, advocacy, and systems development, will include a focus on the needs of low-income minority older individuals and older individuals residing in rural areas;

# 7. OAA 306(a)(5)

Provide assurances that the Area Agency on Aging will coordinate planning, identification, assessment of needs, and provision of services for older individuals with disabilities, with particular attention to individuals with severe disabilities, and individuals at risk for institutional placement with agencies that develop or provide services for individuals with disabilities;

# 8. OAA 306(a)(6)(I)

Describe the mechanism(s) for assuring that each Area Plan will include information detailing how the Area Agency will, to the extent feasible, coordinate with the State agency to disseminate information about the State assistive technology entity and access to assistive

technology options for serving older individuals.

# 9. OAA 306(a)(9)(A)-(B)

- (A) Provide assurances that the Area Agency on Aging, in carrying out the State Long-Term Care Ombudsman program under 307(a)(9), will expend not less than the total amount of funds appropriated under this Act and expended by the agency in fiscal year 2019 in carrying out such a program under this title;
- (B) funds made available to the Area Agency on Aging pursuant to section 712 shall be used to supplement and not supplant other Federal, State, and local funds expended to support activities described in section 712;

# 10. OAA 306(a)(11)

- Provide information and assurances concerning services to older individuals who are Native Americans (referred to in this paragraph as "older Native Americans"), including—
- (A) information concerning whether there is a significant population of older Native Americans in the planning and service area and if so, an assurance that the area agency on aging will pursue activities, including outreach, to increase access of those older Native Americans to programs and benefits provided under this title;
- (B) An assurance that the Area Agency on Aging will to the maximum extent practicable, coordinate the services the agency provides under this title with services provided under title VI; and
- (C) An assurance that the Area Agency on Aging will make services under the area plan available, to the same extent as such services are available to older individuals within the planning and service area, to older Native Americans.

# 11.OAA 306(a)(13)(A-E)

- (A) maintain the integrity and public purpose of services provided, and service providers, under this title in all contractual and commercial relationships;
  - (B) disclose to the Assistant Secretary and the State agency—
    - (i) the identity of each nongovernmental entity with which such agency has a contract or commercial relationship relating to providing any service to older individuals; and
      - (ii) the nature of such contract or such relationship.
- (C) demonstrate that a loss or diminution in the quantity or quality of the services provided, or to be provided, under this title by such agency has not resulted and will not result from such contract or such relationship;
- (D) demonstrate that the quantity or quality of the services to be provided under this title by such agency will be enhanced as a result of such contract or such relationship; and
- (E) on the request of the Assistant Secretary or the State, for the purpose of monitoring compliance with this Act (including conducting an audit), disclose all sources and expenditures of funds such agency receives or expends to provide services to older individuals;

# 12.306(a)(14)

Provide assurances that preference in receiving services under this Title will not be given by the Area Agency on Aging to particular older individuals as a result of a contract or

commercial relationship that is not carried out to implement this title;

# 13.306(a)(15)

Provide assurances that funds received under this title will be used—

- (A) to provide benefits and services to older individuals, giving priority to older individuals identified in Section 306(a)(4)(A)(i); and
- (B) in compliance with the assurances specified in Section 306(a)(13) and the limitations specified in Section 212;

# 14. OAA 305(c)(5)

In the case of a State specified in subsection (b)(5), the State agency shall provide assurance, determined adequate by the State agency, that the Area Agency on Aging will have the ability to develop an area plan and to carry out, directly or through contractual or other arrangements, a program in accordance with the plan within the planning and service area.

# 15. OAA 307(a)(7)(B)

- no individual (appointed or otherwise) involved in the designation of the State agency or an Area Agency on Aging, or in the designation of the head of any subdivision of the State agency or of an Area Agency on Aging, is subject to a conflict of interest prohibited under this Act;
- ii. no officer, employee, or other representative of the State agency or an Area Agency on Aging is subject to a conflict of interest prohibited under this Act; and
- iii. mechanisms are in place to identify and remove conflicts of interest prohibited under this Act.

# 16. OAA 307(a)(11)(A)

- i. enter into contracts with providers of legal assistance, which can demonstrate the experience or capacity to deliver legal assistance;
- ii. include in any such contract provisions to assure that any recipient of funds under division (i) will be subject to specific restrictions and regulations promulgated under the Legal Services Corporation Act (other than restrictions and regulations governing eligibility for legal assistance under such Act and governing membership of local governing boards) as determined appropriate by the Assistant Secretary;
- iii. attempt to involve the private bar in legal assistance activities authorized under this title, including groups within the private bar furnishing services to older individuals on a pro bono and reduced fee basis.

# 17. OAA 307(a)(11)(B)

That no legal assistance will be furnished unless the grantee administers a program designed to provide legal assistance to older individuals with social or economic need and has agreed, if the grantee is not a Legal Services Corporation project grantee, to coordinate its services with existing Legal Services Corporation projects in the planning and service area in order to concentrate the use of funds provided under this title on individuals with the greatest such need; and the Area Agency on Aging makes a finding, after assessment, pursuant to standards for service promulgated by the Assistant Secretary, that any grantee selected is the entity best able to provide the particular services.

## 18. OAA 307(a)(11)(D)

To the extent practicable, that legal assistance furnished under the plan will be in addition to any legal assistance for older individuals being furnished with funds from sources other than this Act and that reasonable efforts will be made to maintain existing levels of legal assistance for older individuals; and

# 19. OAA 307(a)(11)(E)

Give priority to legal assistance related to income, health care, long-term care, nutrition, housing, utilities, protective services, defense of guardianship, abuse, neglect, and age discrimination.

# 20. OAA 307(a)(12)(A)

Any Area Agency on Aging, in carrying out such services will conduct a program consistent with relevant State law and coordinated with existing State adult protective service activities for -

- i. public education to identify and prevent abuse of older individuals.
- ii. receipt of reports of abuse of older individuals.
- iii. active participation of older individuals participating in programs under this Act through outreach, conferences, and referral of such individuals to other social service agencies or sources of assistance where appropriate and consented to by the parties to be referred; and
- iv. referral of complaints to law enforcement or public protective service agencies where appropriate.

# 21. OAA 307(a)(15)

If a substantial number of the older individuals residing in any planning and service area in the State are of limited English-speaking ability, then the State will require the Area Agency on Aging for each such planning and service area -

- (A) To utilize in the delivery of outreach services under Section 306(a)(2)(A), the services of workers who are fluent in the language spoken by a predominant number of such older individuals who are of limited English-speaking ability.
- (B) To designate an individual employed by the Area Agency on Aging, or available to such Area Agency on Aging on a full-time basis, whose responsibilities will include:
  - taking such action as may be appropriate to assure that counseling assistance is made available to such older individuals who are of limited English-speaking ability in order to assist such older individuals in participating in programs and receiving assistance under this Act; and
  - ii. providing guidance to individuals engaged in the delivery of supportive services under the area plan involved to enable such individuals to be aware of cultural sensitivities and to take into account effective linguistic and cultural differences.

# 22. OAA 307(a)(18)

Conduct efforts to facilitate the coordination of community-based, long-term care services, pursuant to Section 306(a)(7), for older individuals who -

- (A) reside at home and are at risk of institutionalization because of limitations on their ability to function independently;
- (B) are patients in hospitals and are at risk of prolonged institutionalization; or
- (C) are patients in long-term care facilities, but who can return to their

homes if community-based services are provided to them.

# 23. OAA 307(a)(26)

Area Agencies on Aging will provide, to the extent feasible, for the furnishing of services under this Act, consistent with self-directed care.

B. Code of Federal Regulations (CFR), Title 45 Requirements:

# 24. CFR [1321.53(a)(b)]

- (a) The Older Americans Act intends that the area agency on aging shall be the leader relative to all aging issues on behalf of all older persons in the planning and service area. This means that the area agency shall proactively carry out, under the leadership and direction of the State agency, a wide range of functions related to advocacy, planning, coordination, inter-agency linkages, information sharing, brokering, monitoring and evaluation, designed to lead to the development or enhancement of comprehensive and coordinated community-based systems in, or serving, each community in the Planning and Service Area. These systems shall be designed to assist older persons in leading independent, meaningful and dignified lives in their own homes and communities as long as possible.
- (b) A comprehensive and coordinated community-based system described in paragraph (a) of this section shall:
- (1) Have a visible focal point of contact where anyone can go or call for help, information or referral on any aging issue;
- (2) Provide a range of options:
- (3) Assure that these options are readily accessible to all older persons: The independent, semi-dependent and totally dependent, no matter what their income;
- (4) Include a commitment of public, private, voluntary and personal resources committed to supporting the system;
- (5) Involve collaborative decision-making among public, private, voluntary, religious and fraternal organizations and older people in the community;
- (6) Offer special help or targeted resources for the most vulnerable older persons, those in danger of losing their independence;
- (7) Provide effective referral from agency to agency to assure that information or assistance is received, no matter how or where contact is made in the community;
- (8) Evidence sufficient flexibility to respond with appropriate individualized assistance, especially for the vulnerable older person;
- (9) Have a unique character which is tailored to the specific nature of the community;
- (10) Be directed by leaders in the community who have the respect, capacity and authority necessary to convene all interested persons, assess needs, design solutions, track overall success, stimulate change and plan community responses for the present and for the future.

# 25. CFR [1321.53(c)]

The resources made available to the Area Agency on Aging under the Older Americans Act are to be used to finance those activities necessary to achieve elements of a community-based system set forth in paragraph (b) of this section.

## 26. CFR [1321.53(c)]

Work with elected community officials in the planning and service area to designate one or more focal points on aging in each community, as appropriate.

# 27. CFR [1321.53(c)]

Assure that services financed under the Older Americans Act in, or on behalf of, the community will be either based at, linked to or coordinated with the focal points designated.

# 28. CFR [1321.53(c)]

Assure access from designated focal points to services financed under the Older Americans Act.

# 29. CFR [1321.53(c)]

Work with, or work to assure that community leadership works with, other applicable agencies and institutions in the community to achieve maximum collocation at, coordination with or access to other services and opportunities for the elderly from the designated community focal points.

# 30. CFR [1321.61(b)(4)]

Consult with and support the State's long-term care ombudsman program.

# 31. CFR [1321.61(d)]

No requirement in this section shall be deemed to supersede a prohibition contained in the Federal appropriation on the use of Federal funds to lobby the Congress; or the lobbying provision applicable to private nonprofit agencies and organizations contained in OMB Circular A-122.

# 32. CFR [1321.69(a)]

Persons age 60 and older who are frail, homebound by reason of illness or incapacitating disability, or otherwise isolated, shall be given priority in the delivery of services under this part.



## CCC | Local MPA Playbook | PRIORITY STRATEGIES | February 19, 2024

The Local Playbook will prioritize Contra Costa County (CCC) strategies to provide better services and support for older adults, people with disabilities, and caregivers. The planning approach included guidance from the IMPACCT Steering Committee (SC) and a robust research process to inform the identification and prioritization of strategies for the Local Playbook. IMPACCT SC members evaluated the strategies that emerged based on four criteria categories: Public demand/urgency of need, impact/scale, cost/investment, and influence/readiness. The five goal areas organize the Local Playbook's strategies. Each strategy has a timeframe for anticipated full implementation. Short-term is defined as a strategy achieved in 1 to 2 years, mid-term in 3 to 5 years, and long-term in 6 to 10 years.

## PRIORITY STRATEGIES FOR THE LOCAL PLAYBOOK

Goal Area #1: Transportation		
Strategy	Focus Area	Timeframe
Establish a countywide approach to developing accessible transportation programs and policies.	Transportation	Short-term
Expand transportation services to improve accessibility and availability to all older adults and people with disabilities.	Transportation	Mid-term
Launch a county-wide, cross-sector project to develop a trip-planning platform with information on subsidies and the amount of walking involved.	Transportation	Long-term
Develop new programs to allow residents to use vouchers and subsidies to utilize rideshare services for transportation needs.	Transportation	Mid-term
Advocate at the state level for greater funding and awareness of transportation needs.	Transportation	Long-term
Goal Area #2: Housing for All Ages and Stages		
Strategy	Focus Area	Timeframe
Increase the collaboration between aging service providers and	Homelessness Support and	Short-term
homelessness shelters to provide more supportive services to those	Prevention	
experiencing homelessness.		
Bolster prevention services that keep older adults from becoming	Homelessness Support and	Mid-term
unhoused, including the expansion of rental subsidy programs.	Prevention	
Improve data collection and reporting on the availability of affordable housing for older adults and people with disabilities (e.g., number of available units).	Affordable Housing	Short-term
Increase the supply of affordable housing and home ownership opportunities for older adults and people with disabilities.	Affordable Housing	Long-term
Increase awareness of and support for programs that help tenants stay in their homes	Affordable Housing	Long-term
Increase affordable housing units that have onsite, supportive services designed to support evolving needs as residents age.	Affordable Housing	Long-term

CREATIVE IDEAS TO ACTION RESULTS



Goal Area #3: Health Reimagined		
Strategy	Focus Area	Timeframe
Coordinate and define emergency and disaster preparedness and response strategies for older adults and people with disabilities (e.g., heat waves, flooding, etc.).	Optimizing Options to Age in Place	Short-term
Develop a campaign and toolkit of resources to standardize and increase the practice of discussing end of life care with older adults in a culturally relevant manner.	End of Life Care	Short-term
Expand and formalize partnerships between healthcare organizations and community-based organizations to improve delivery and coordination of services (e.g., leveraging CalAIM opportunities along with other opportunities).	Equitable Health and Geriatric Care Options	Mid-term
mprove and expand healthcare services for those experiencing nomelessness, including mobile medical services and others.	Equitable Health and Geriatric Care Options	Mid-term
Develop and implement training modules for providers that focus on providing equitable and age-friendly care.	Equitable Health and Geriatric Care Options	Short-term
Advocate for policy changes that encourage and/or require medical schools and other training programs to incorporate age-friendly, geriatric specialized care into curriculums.	Equitable Health and Geriatric Care Options	Long-term
Advocate for increased funding and eligibility for transitional and in-home services across all payer types and programs.	Equitable Health and Geriatric Care Options	Long-term
Develop mental health support and substance abuse service options for older adults and people with disabilities, including support groups and other strategies.	Mental Health	Short-term
Goal Area #4: Equity & Inclusion, Not Isolation		
Strategy	Focus Area	Timeframe
ncrease funding and availability for programs that address social connection, including those that reach isolated people in their homes.	Social Connections	Mid-term
Address the challenges in accessing and using technology for older adults by providing education, training, and support programs.	Social Connections	Short-term
Reframe how people think about aging through anti-ageism and anti- ableism campaigns and training modules.	Anti-ageism, Ableism	Short-term
Expand education about fraud protection.	Protection from Abuse and Neglect	Short-term
mprove funding, outreach, and education for elder abuse programs.	Protection from Abuse and Neglect	Mid-term
Provide ongoing supports to meet the needs of older adults and adults with disabilities who are at risk of or experiencing abuse and neglect.	Protection from Abuse and Neglect	Long-term
Goal Area #5: Caregiving that Works		
Strategy	Focus Area	Timeframe
Develop strategies to raise awareness and improve navigation of the resources available to caregivers.	Resources and Support	Short-term



Improve coordination between healthcare providers and social services	Resources and Support	Short-term
organizations to encourage awareness and alignment on resources available for paid and unpaid caregivers.		
Expand caregiver services and supports to better meet the needs of the	Resources and Support	Mid-term
caregiver and the older adults they care for (e.g., caregiver training,		
home modifications, etc.)		
Expand caregiver respite support and programs.	Resources and Support	Long-term
Conduct a county-level recruitment effort to address the shortage of paid	Workforce	Mid-term
caregivers.		
Increase funding for caregiver services so that older adults in need can	Workforce	Long-term
obtain caregiver support.		
Goal Area #6: Affording Aging		
Strategy	Focus Area	Timeframe
Expand the number of home-delivered and congregate meals provided	Nutrition	Short-term
to older adults.		
Evaluate meal program service design and sustainable financing	Nutrition	Mid-term
mechanisms to enhance capacity and access to a person-centered		
nutrition service for older adults and people with disabilities; build on the		
flexibilities exercised during the COVID-19 public health emergency,		
which included dine-in, "to go," grocery, and home delivery models.		
Increase participation of the CalFresh benefit, and advocate to increase	Nutrition	Long-term
minimum CalFresh benefit for older adults and people with disabilities.		
Expand in-home care and related supportive services, leveraging	In-home Care	Long-term
available resources available for Medi-Cal beneficiaries but also ensuring		
the offerings are available to those not eligible for Medi-Cal.		
Promote in-home care to local and state governments as a cost-effective	In-home Care	Mid-term
alternative to institutionalization with the aim of securing more public		
funding for in-home services.		
Develop a program that provides a vetted and reliable source for	In-home Care	Short-term
identifying in-home service providers, such as repair workers and home		
care providers/caregivers.		
Advocate for changes to the eligibility and application process to public	Income Security	Mid-term
benefits to make the program more accessible and streamlined.		0
Evaluate local processes for accessing and applying for public benefits	Income Security	Short-term
to identify and address opportunities for improved access and navigation.	1 0 "	N.C.14
Address increasing utility costs by advocating for increasing waivers and	Income Security	Mid-term
assistance programs.	1 0 "	
Increase investments and coordination into programs and services that	Income Security	Long-term
provide free services through volunteer-driven programs.	Income Occurs	1 4
Support guaranteed income pilots that prioritize lower-income older	Income Security	Long-term
adults.		

## ATTACHMENT B

# AREA PLAN 2024-2028 COMMUNITY FOCUS GROUP MEETINGS FEEDBACK SUMMARIES

Bay Point/Ambrose Senior Center   9/28/23   Debbie Card   n = 18
--

# Aging experience in Contra Costa County

- Positive Aspects
  - God
  - Support network/social support
  - o Having a place to go
  - Helpful staff
  - Helping others
  - Volunteering
  - Learning to play Pickleball
- Challenges
  - Bay Point has no Pickleball court
  - Need classes/activities: aerobics, dance, Tai Chi, ESL, art/arts & craft, card games/board games, internet, digital literacy
  - Need mental health support/therapy
  - o Need awareness, safety from internet/online fraud and scams
  - Need intergenerational programs connect with grandchildren and adopt grandparents to provide support and companionship
  - o Lots of services elsewhere, e.g., Concord, but not in Bay Point

#### **Services Used**

- Food Bank
- Café Costa
- Paratransit

#### **Service Needs**

- Gas card
- Tax help (service is available, but people don't know about it)
- Affordable Paratransit, transportation
- Information about available services people don't know about them
- Translated information on resources/services
- Mobility Matters has a wait list, not enough drivers available
- Mobile medical services stopped; lots of services stopped during COVID

## **Services Hardest to Get**

- Transportation
  - Affordable rides
- Community-based health services e.g., Mobile Van
- Classes: fall prevention, self defense
- Health screenings/preventive care: eyes, bones, ears, etc.
- Dental screenings
- Long-term care insurance

## Wish List

- Support for caregivers
- Housing
  - Assistance with application
  - Housing workshops
- Honest, vetted referral system for solar installation, home repairs
- Nutritional health education healthy eating, diet, low salt, diabetes education
- More activities and classes: bingo, poker, movement, Pickleball
- Dementia/Alzheimer's education: support for, dealing with, help for family members
- · Regular classes, not just one-time
- Free health care/free screenings
- Central website to find out about resources, events, announcements
- Health fair in every town and more often

## **Other Comments**

- On-person presentations by service providers before COVID-19 were very effective. Providers need to come back in person to present, conduct outreach.
- Information about Medicare/HICAP program is helpful. Need more outreach on services.

Rainbow Community Center –	10/5/2023	Beckie Underwood	n = 9
LGBTQ+ Older Adults		(Lavender Seniors)	

# **Aging experience in Contra Costa County**

- Positive Aspects
  - Rainbow's support (check-ins, activities, etc.) has been helpful for LGBTQ+
  - Joined Rainbow as an ally, now a client
  - o Zoom has been a tremendous help with telemedicine, participating in activities
  - Rainbow helps with loneliness, isolation
  - Rotary comes to home to help
- Challenges
  - Likes CCC but does not like what it offers to seniors
  - East County less resourced
  - Lots of health challenges
  - Disability
  - Grief and loss
  - Identity
  - IHSS Public Authority worker hard to get. Approved but could not get a worker.
     Not enough IHSS hours.

#### Services Used

- AARP Tax Aide
- Mobility Matters (but not enough drivers)
- Paratransit
- Trying to get Section 8 list, but no luck getting housing
- PGE utility discount
- HICAP presentation on scams
- Adult classes at Acalanes yoga, aerobics, social events

- Health expo at Concord Senior Center
- Cancer support services in the Bay Area
- Veterans services

#### Service Needs/Services Hardest to Get

- Services hard to get to without transportation
- Hard time getting rides until they found Mobility Matters, but it is not always available
- Need more subsidized, affordable transportation options, especially for disabled individuals
- Need accessible rides that accommodate scooters, wheelchairs
- Business hours not convenient for those who are still working
- Phone tree/buddy system to call when a need arises that is not emergency but urgent
- Dental/oral health services cannot find information, need affordable care

## **Finding Information about Services**

- Online/internet
- AAA
- East Bay Times/newspaper
- Senior Centers Concord, Pleasant Hill, Martinez
- Word of mouth, personal networks

## **Needs Addressed Well**

- Rainbow is a resource and support
- Activities from Rainbow pride events, support for women
- Home Health Aide (provided by hospital)

## Wish List

- Better health care (not profit driven) long wait times, staffing shortages
- Housing training navigation, application process, low-income housing options

## **Other Comments**

- Get on housing list (many lists) to be able to get in when name comes up
- Send mailers, conduct workshops/presentations about housing and other services to improve access to services and get information to people who do not use the internet
- Develop a brochure that has chart of services with eligibility criteria, fees, etc.
- Look into Go Go Grandparents fee for service but nominal

Oakley Senior Center 10/6/2023 Lorna Van Ackeren n = 1
--

# **Aging experience in Contra Costa County**

- Positive Aspects
  - o Low crime
  - Fishing is good
- Challenges
  - Not driving does not feel safe using public transit due to COVID

- Too much red tape to get in public programs, lengthy process
- o Minor home repairs costly, need vetted contractors (need "do it yourself" classes)
- Affordable housing
- Scams targeting seniors
- o Post-COVID re-entry is hard, need to build momentum

## **Services Used**

- PGE utility discount
- Senior lunch
- Classes and activities: exercise, self-defense, fiber, iPhone/Android, bingo, legal clinic, square dancing
- Food pantry
- Boutique, indoor/outdoor flea market

## Service Needs/Services Hardest to Get

- Tech classes how to sell things online
- · Need more cell phone training
- Affordable solar program how to get on programs
- Basic dental services affordability an issue, lower cost insurance an issue, doctors that accept MediCal
- VA benefits not know Vets need help navigating the system and finding what's available
- Affordable housing
- CHP class on safe driving
- Saving money on cable info on streaming services options
- Transportation need seamless, connected. Mobility Matters good resource but not always available
- Support groups for widows online classes

## **Finding Information about Services**

- Mini guide
- Senior resource fair
- Internet
- Senior center website can be a resource but needs work

#### **Needs Addressed Well**

- Lunch program social, share information
- Farmer's Market, Food Pantry
- City of Oakley support of senior programs
- Bingo a source of income for Oakley Senior Citizens
- Oakley Senior Citizens very grassroots

#### Wish List

- Bring back Helping Hands free repairs
- Habitat for Humanity
- Built for Zero Program housing the homeless Vets

Corrine Sain Community Center (N.	10/11/2023	Jill Kleiner	n = 13
Richmond			

# **Aging experience in Contra Costa County**

- Positive Aspects
  - Glad to be old
  - Do not mind being old
  - o Being housed
  - Physical improvement through exercise
- Challenges
  - Sleep is a problem
  - Getting around is a challenge
  - o Driving gets hard, especially at night; freeway is more challenging
  - o Streets not safe for pedestrians, especially in fall and winter
  - Would prefer to walk if streets are safer
  - o Decline in physical health impedes in doing things, e.g., exercise, like before

## **Services Used**

- 24-Hour Fitness
- Senior Center activities
- Tuesday Bingo, exercise programs
- Food Pantry

## **Service Needs**

- Volunteers (especially young people) to help with lifting things, getting around
- Hoyer lift to help with lifting a person
- Transportation
  - No transportation service
  - Transportation to medical appointments, dialysis
  - Free rides or affordable rides
  - o Rides available 24-hours from emergency room to home

## **Services Hardest to Get**

- Proximity of services, such as grocery, pharmacy to where people live
- Laundromat used to have one in the neighborhood but not anymore
- Mobility Matters do not go to Richmond/El Cerrito
- Long wait at Walgreens to get prescription
- Need help with lifting
- Bring services to the Senior Center, such as vaccine, flu clinics
- Delivery service for groceries, prescription would be helpful if free
- Navigating the internet

# **Finding Information about Services**

Senior center

#### **Needs Addressed Well**

- Food Pantry
- Senior center

## Wish List

- Low cost, free transportation service
- Delivery service
- Internet access and training
- Advance planning for health, wills free service
- House cleaning
- Help with daily tasks, including home-delivered meals and painting services
- Someone at the center/library to help with setting up appointments, delivery service
- Wake up with no pain
- Vetted handyperson
- Barber service at the center
- Age gracefully (exercise, healthy lifestyle)

## **Other Comments**

Need to plan ahead for aging, decline

Monument Crisis Center (Condord) -	10/12/2023	Marilyn Fowler	n = 16
Spanish-speaking community			

## Aging experience in Contra Costa County

- Positive Aspects
  - Monument Crisis transportation helps to get to and from places
  - Entertainment (if affordable)
  - o Community Colleges affordable classes, available online
  - County is diverse, lots of ethnic restaurants and grocery stores
- Challenges
  - Lack opportunities for group socializing, movies, field trips, outings
  - Language access Spanish, Mandarin
  - Walking to places difficult, better lighted sidewalks needed, safer streets
  - Neighborhood safety an issue; seniors targeted in certain places
  - To/from BART difficult without transportation
  - Lack access to good entertainment in Concord
  - Need food access, food deserts everywhere CCC
  - Hard to get to places
  - Activities cost much
  - Transportation has eligibility requirements, e.g., disabled
  - o Information on services, eligibility requirements hard to find
  - Affordability of transportation, rent an issue

## **Services Used**

- Monument Crisis Center services Tai Chi
- Senior Center services
- AARP Tax prep
- Café Costa
- Bingo
- Libraries movies, talks, speakers, etc.
- Food Bank
- Kinship caregiver services (must be eligible)

## **Services Needed**

- Language access (Mandarin)
- Transportation to get to Senior Center
- Bust stop in front of Senior Center
- Bring back social dance for Spanish speakers
- Affordable services need to know cost ahead of time

## **Services Hardest to Get**

- Transportation
  - o To Senior Center
  - o Weekends, after hours, last mile to/from BART, non-medical transportation
  - o Affordable, available
  - Clear information on public transit options
- Issue amplified in far East County Brentwood, Bethel Island
- Safety escorts, especially evenings, dusk
- Telephone reassurance prioritize this services
- Home buying information for low-income, first time homebuyers
- Central communication via text
- Very hard for people to reach County CalFresh, MediCal (x5)
  - o Phone tree message too long
  - o Parking, transportation
  - Clear instruction where to go, eligibility
- Parks with trees, shade, safe to get to

## **Finding Information about Services**

- Los Medanos College
- Monument Crisis Center
- Information Fairs
- Word of mouth better if there's a text system

# **Needs Addressed Well**

- MediCal (once you have it)
- Vaccinations at pharmacies
- Community colleges that offer dental services
- Monument Crisis Center

- Caregiver support group for grandparents bringing up grandchildren
- AARP Tax Aid can get training as a volunteer

## Wish List

- Affordable housing near transportation
- Water heater
- Income support for the disabled
- Clipper card discount (must apply)
- LIHEAP running out, need discount on utilities
- Rent help for seniors/eviction prevention Cities need to pass ordinance for renter protection
- Social worker available at the Crisis Center to help with enrollment
- Open spaces, clean waterways, solar
- Electric public transportation
- Leash laws

## **Other Comments**

- Bring back services pre-COVID; classes that stopped due to COVID should come back
- Library open on Sundays
- La Clinica dela Raza used to provide rides but stopped
- See what other counties are doing to address issues
- SparkPoint is a resource for financial management for low-income
- Look into El Timpano as a model for information dissemination via text
- Partner with Health Services to see what else can be offered through MediCal, e.g. mobile clinics
- Frustrated by lack of access to information on local events and resources, particularly for those who do not use technology

Antioch Senior Center	10/13/2023	Lynnette Watts	n = 19
		•	

# Aging experience in Contra Costa County

- Positive Aspects
  - o Enjoy assistance, help with disability
  - o Feels good inside/encouraged about ability
  - Enjoys the Senior Center, socializing, meeting people came out of shell, center changed her life
  - County social services
  - Military very helpful (was in a wheelchair, now mobile)
- Challenges
  - CCC does not have enough services, not enough outreach, information where to go, what services are available
  - Elected officials do not visit communities enough (unless there's an election)
  - Seniors vulnerable to crime
  - Finding resources in CCC in hard

## **Services Used**

- Paratransit
- Try My Ride (\$2)
- Subsidized Lyft/Uber (\$4)
- Tri-Delta ride booklets
- Food Pantry
- PGE utility discount, install censors for energy savings
- Senior Center
- Medical Alert
- AARP dental, vision services

#### **Services Needed**

• Emergency preparedness, know where to go

#### **Services Hardest to Get**

- Homeless programs (most people don't know)
- Buckled sidewalks, fell who to call?
- Section 8 long waiting list
- Transportation
  - Dial-A-Ride needs improvement timeliness, reliability
  - o Tri-Delta problems long ride on the vehicle, scheduling problems
  - Limited weekend rides or none available
  - Sunday ride to church not available
  - No shows, late
  - o No wheelchair/accessible rides
- Increase line for daily needs, not just for working people
- Middle income stuck not qualified for public services but cannot afford to pay

# **Finding Information about Services**

- Word of mouth
- Senior Center
- PGE bill
- · Resource fairs
- Internet
- Library
- Churches Grace, Jesus Christ Latter Day, Fellowsip

## **Needs Addressed Well**

- Mobility Matters
- Pharmacy giving flu/COVID shots
- Meals on Wheels

## Wish List

- Gain full mobility
- Financial help

- Debt free
- Increase wages for Tri-Delta bus drivers
- Grateful for happy family
- To see son again
- To see the next day
- · Be fully healed

## **Other Comments**

- Attend City Council, Tri-Delta meetings to voice concerns
- Bring back "to go" meals
- Need to offer flu/COVID shots at the center
- Have medical staff available at the center
- Unhappy with ambulance services, especially for wheelchair users

Grace Lao Lutheran Church	10/16/2023	Sary Tatpaporn	n = 40
(Richmond)			

# **Aging experience in Contra Costa County**

- Positive Aspects
  - Enjoy company of other seniors tell stories, comfort
  - o AAA is an ally in the County
  - o County advocating for the Lao community
- Challenges
  - No services for the Lao community
  - Loneliness
  - Language barrier
  - Rely on family for transportation to appointments, but they have no time/not always available
  - Scams, theft seniors vulnerable

## **Services Used**

- Asian organizations (APHAN, Lao Family) mainstream organizations not present for the Lao community
- IHSS
- Families provide translation and rides
- Need WestCat to go to places where Lao community goes, e.g., Grace Lao Church

## **Services Needed**

- No services for the Lao community
- Gardening projects
- Transportation
- Translation medical/doctor especially
- Field trips
- Meals on Wheels
- Short trips to the City

- Scam prevention
- PGE program, lower utility bills

## **Services Hardest to Get**

- Need more services for Lao seniors
- Access to County services
- Language is a barrier to accessing services
- Rent/housing very high
- Affordable senior housing
- Section 8
- Mental health services difficult to get, very important
- Medical equipment support
- IHSS/home care help, including transportation
- Transportation to doctor's appointments
- · Cost of basis necessities too high

# **Finding Information about Services**

- Alameda Khmu leaders
- ABLE
- Lao community leaders
- AAA/Social Services
- Churches
- Word of mouth

## **Needs Addressed Well**

???

## Wish List

- Senior Companion program
- Senior driver's license assistance
- Senior center for Mien group
- Transportation support
- Senior Programs

Miraflores Senior A	partments	10/19/2023	Jennifer Doran	n = 14

# **Aging experience in Contra Costa County**

- Positive Aspects
  - o Richmond Transit
  - AC Transit
  - Clipper Card
  - o City's Lyft program (Richmond only)
  - Mobility Matters
  - MediCal paying for co-pays
- Challenges

- Finding affordable housing
- Lack of affordable housing
- EBT/CalFresh drastically reduced to pre-COVID rates
- Safety of neighborhood a concern
- Audit classes at community colleges stopped
- Affordable health care
- Transportation affordability and accessibility

#### Services Used

- Transportation
- Library
- Home Health Aide provided by doctor
- Miraflores Housing
- AARP
- Food distribution program (not always healthy but available)

#### **Services Needed**

- Information on what's available, unhelpful responses
- Information always in English, need translated materials for residents
- Meals on Wheels food should be healthier and palatable
- East County has a one-stop transportation pilot program, can West County get one?
- Door-to-door transportation service (Richmond Moves)
- Nutrition education classes
- Book Mobile stopped
- Cooking and exercises classes used to be offered bring this back
- Wireless service that's stable
- Accessing community TV due to lack of training and information
- Bring information to the people
  - Eligibility workers to come and help with application
  - Presentations on services
- Pedestrian safety need traffic calming in neighborhood

## **Services Hardest to Get**

- Social Services! No live person
- Any County services CalFresh, MediCal
- IHSS intermittent need is not covered, gap in service

# **Finding Information about Services**

- Word of mouth
- Service manager at Miraflores
- Information table/bulletin board
- Internet

#### **Needs Addressed Well**

- Miraflores housing has a roof over head
- Transportation but could be improved

- Feel secure and safe in the housing, but street lights needed in back of the building
- · Quiet at housing

## Wish List

- More money in EBT/CalFresh
- Safer neighborhoods
- Affordable housing
- Simpler application for services
- Understandable information to apply/re-apply for services
- Faster Wifi, better connectivity
- COVID protections PPE

San Pablo Senior Center	10/20/23	Michelle Hayes	n = 9

## **Aging experience in Contra Costa County**

- Positive aspects
  - Subsidized Lyft program in Richmond (\$3/one way ride)
  - o Senior Center programs: lunch, classes, activities
  - Family support
- Challenges
  - Transportation
    - Loss of license
    - Out of county rides
    - Reliance on children for rides
    - Not seamless, multiple transfers a problem
    - Limited services
    - High cost
  - Loss of medical coverage after spouse retired
  - High property taxes, insurance
  - Health issues
    - Eyes going bad (can't drive)
    - Unbalanced, fall concern results in loss of independence

## **Services Used**

- Senior Center programs
- Alzheimer's Association services
- Transportation
  - Senior Center transportation for San Pablo and unincorporated only limited to doctor's appointments
- Travel training
- VA services
- Mobility Matters door-to-door transportation services
- Senior housing offers Tai Chi, chair yoga

## **Services Needed**

- Bus/rides that go everywhere
- Getting information on services available
  - o Providers need to get information out about their services
- Seamless transportation services, one-stop transportation

- Family caregiver support
- Affordable senior housing (long waiting list)
- Classes for: mobility, fall prevention, physical and mental health
- Computer training CC College has trainings, but need transportation to get there
- Affordable solar panel for homes

## **Services Hardest to Get**

- Affordable housing
- Seamless, affordable transportation
- Classes people can get to (need transportation)
- Wills, trust, other legal services
- Central location to get information about classes, services, resources
- Participating in classes in person
- Immunization/vaccine clinics need information about vaccine optioins

## **Finding Information about Services**

- Word of mouth
- Newspapers (but going away)
- Online
- Facebook
- Family members

## **Needs Addressed Well**

- Senior center classes, programs
- PGE utility bill discount, new refrigerator, house insulation
- Family support/caregiver support

## Wish List

- Transportation, transportation, transportation (mentioned multiple times)
- Food Bank
- Affordable housing
- More money in EBT/CalFresh card benefits dramatically reduced post-COVID

## **Other Comments**

- Equity issue: West Conty should have access to the same services as other parts of the county
- Need more information on Medicare options and benefits
- Lack of knowledge about CalFresh program

Danville Senior Center   11/13/2023   Jim Donnelly   n = 13	Danville Senior Center	11/13/2023	Jim Donnelly	n = 13
---	------------------------	------------	--------------	--------

# Aging experience in Contra Costa County

- Positive Aspects
  - Socialization at meal program
- Challenges
  - o Broken, unstable sidewalks a fall risk

- Lack of exercise, socialization on weekends
- Transportation
  - Limited bus routes
  - Eligibility for Paratransit services
  - Fragmented services, lack of awareness about options
  - Lack of accessible transportation options, limited countywide, reliance on volunteers
- Food insecurity
- Limited awareness of services despite available resources
- Affordable retirement housing options
- o Poor care in skilled nursing, 6-bed board and care
- Aging at home and need for accessible living spaces

#### Services Used

- Meals on Wheels
- Senior Center services and classes

## **Services Needed**

- Food assistance due to funding cuts
- Home health care costly, but workers are not paid much and work very hard, high burnout, hard on back
- Empathy and caring essential for CAN work, but training prioritize technical skills over emotional intelligence
- Increase meal service at Senior Center to more days
- Improve social connections, include outreach to churches and assisted living facilities

# **Services Hardest to Get**

- Affordable housing only one fully subsidized complex
- Limited Paratransit options

# **Finding Information about Services**

#### **Needs Addressed Well**

## Wish List

Create an Ambassador Program for peer-to-peer information source

Contra Costa County offices	10/23/2023	Susan Rotch	n = 17
(Pleasant Hill, Richmond, Antioch) -	10/26/2023		
Adults with Disabiliites	10/30/2023		

# Aging experience in Contra Costa County

- Positive Aspects
  - Transportation and housing in CCC helped with recovery after traumatic brain injury

## Challenges

- Paratransit services
  - Long wait time, inaccessible area
- Bus stops don't go directly to Senior Center difficult to access center
- o Distance from transit stop to home challenging for seniors with mobility issues
- o Difficulty scheduling medical appointments limited doctors, budget constraints.
- Limited options, hard to access in rural areas, mobility issues
- Financial struggles emergency funds support very important
- Housing, dental care, Medicare encountering difficulties, long wait
- High taxes

## **Services Used**

- Some senior centers provide transportation for adults with disabilities, including under 60
- Services for disabled adults: arts and crafts, transportation, overnight trips to casinos and state parks
- Meals on Wheels
- Enrichment activities
- Churches provide support food assistance, diapers, meals
- Mobility Matters
- Faith-based organizations provide help with small tasks like cleaning gutters or organizing cabinets
- Senior activities classes, dance, karaoke
- Transportation
- Home repairs
- Personal care

## **Services Needed**

- Some people not receiving disability benefits due to lack of medical documentation or failure to follow treatment plans – automatic assumption of recovery
- Meeting needs of disabled students during the pandemic effect of online learning on academic performance, social interaction
- Housing
  - Assistance applying for senior housing with shorter wait list, available Section 8
  - Limited affordable housing options in CCC
  - Housing needs to be accessible
  - Lack of or inadequate amenities
  - Noise from children

- Lack of privacy
- Monitoring and safety
- Transportation
  - Seamless, coordinated, timely
  - Subsidy for costs
  - o More comprehensive system for people with disabilities
- Consistent and reliable legal support
- Emergency preparedness for persons with disabilities
- Reasonable accommodation for people discriminated in the workplace

## **Services Hardest to Get**

- Volunteer visitors could alleviate loneliness, isolation
- Housing (see above)
- Mental health services long wait, lack of coverage
- Assistance with technology computers, phones
- Help reduce cost for IHSS
- Healthcare
- Affordable food
- Navigating complex court system for juveniles
- Transportation for non-appointments
- · Help for home repairs and disability accommodations
- Live persons to discuss services available, options; knowledgeable people
- Collaboration and referral services essential legal services, housing, healthcare

# **Finding Information about Services**

- Word of mouth
- Referral from other agencies Kaiser, John Muir, outpatient clinics

## **Needs Addressed Well**

Family members, young adults offer free help with yard work and home repairs

#### Wish List

• Food pantry for people with dietary restrictions; grocery-style selection

# **Other Comments**

- Important to advertise Meals on Wheels and Senior Centers to reach more people in need
- Organize resource workshops regularly include transportation, meals, housing, legal
- Disability Rights to do workshop on disability rights
- Host a mobility summit to address transportation issues and potential solutions, including a travel training program and an app called Go Go Grandparent
- County should work with Cities to provide transportation services
- Services should not be means-tested, people with middle income fall through the cracks
- Calling government for assistance had mixed results
- Information and Assistance for weekend inquiries
- Create newsletter for seniors to provide information and resources