Any disclosable public records related to an open session item on a regular meeting agenda and distributed by the Contra Costa County Economic Opportunity Council (EOC) to a majority of members of the EOC less than 96 hours prior to that meeting are available for public inspection at 1470 Civic Ct. Suite 200, Concord, CA 94520 during normal business hours.

Group/Meeting Name:	Economic Opportunity Council Business Meeting Rescheduled			
Date : 10/27/2022	Time: From: 6:00 PM To 8:00 PM			
Location:	Video Conference Meeting			
ZOOM call:	• Visit			
	https://us06web.zoom.us/j/87500745243?pwd=WU5CNld2Unp4SEJLOXp3T			
	HgwSzZhUT09			
	• Click Join meeting and enter the following ID #: 875 0074 5243			
	• You will be prompted to enter <i>your name</i> and the following			
	password: 028274			
	Wait for host to join			
Call-in:	 Dial 1-669-900-9128 US (San Jose) Enter Conference code: 028274 			
Meeting Leader:	Renee Zeimer, Chair			
Purpose:	To Conduct EOC Business Meeting			

The Economic Opportunity Council will provide reasonable accommodations for persons with disabilities planning to

participate in EOC meetings. Please contact staff at least 24 hours before the meeting at AKaur@ehsd.cccounty.us

Opportunities for Public Comment: Persons who wish to address the EOC during the public comment or with respect to an agenda item may email their comments AKaur@ehsd.ccounty.us before or during the meeting, or should join the teleconference meeting prior to the meeting to state their intent to provide public comments and will be limited to two minutes.

All votes taken during a teleconference will be by roll call.

The Board Chair may reduce the amount of time allotted per speaker at the beginning of each item or public comment period depending on the number of speakers and the business of the day.

Your patience is appreciated.

Desired Outcome: By the end of this meeting, we will:

discretionary funds and budget line items.

Understand the desired outcomes and ground rules for this meeting so that we accomplish our meeting objectives in a timely and efficient manner.
Receive any public comments so that the public has an opportunity to provide input and we are knowledgeable of the community's concerns and/or interests for potential inclusion on future agenda.
Interview new EOC Board Member applicant Delphine A. Smith.
Interview new EOC Board Member applicant Timothy P. Barrow.
Interview new EOC Board Member applicant Pamela L. Henderson.
Discuss and vote for EOC Board Member applicants: Delphine A. Smith, Timothy P. Barrow, and Pamela L. Henderson.
Introduce new CSB Interim Director Nicholas Bryant.
Review and approve the draft September 8, 2022 EOC Business Meeting minutes for official record.
Receive updates on Fiscal reports so that members are fully informed.
Discuss CSBG Revenue Agreement Amendment #2 Discretionary Funds and Approve additional CSBG

Discuss Contra Costa County Single Audit so that members are fully informed.

Discuss on-site subcontractor monitoring visits sign-up schedule and program monitoring forms.

Discuss CSBG Contract renewals timelines, budgets, and Contract content changes. Discuss new demand Attestation Form for sub recipients to use.

Receive reports so that we are informed of activities and have identified appropriate next steps.

List next steps so that everyone is aware of their assigned tasks, upcoming meetings, and deadlines.

Evaluate the meeting.

	Agenda		
What	How	Who	Time
1. Review Desired Outcomes & Ground Rules	Present Clarify Check for Understanding	Chair	3 Minutes
2. Public Comment	Present	Members of the Public	2 Minutes
 Interview new EOC Board Member applicants: Delphine A. Smith, Timothy P. Barrow, and Pamela L. Henderson Discuss and vote for new EOC Board Member applicants: Delphine A. Smith, Timothy P. Barrow, and Pamela L. Henderson 	Present Clarify Check for Understanding Check for Approval	Group	30 Minutes
4. Introduction of new CSB Interim Director Nicholas Bryant	Present	CSB staff	10 Minutes
 September 8, 2022 EOC Business Meeting minutes draft review and approve 	Present Clarify Check for Understanding Check for Approval	Group	5 Minutes
 6. Fiscal Reports: 2020 CSBG CARES expenditure report CSBG August 2022 expenditure report 	Present Clarify Check for Understanding	CSB staff	10 Minutes

	Agenda		
What	How	Who	Time
 7. Action: CSBG Revenue Agreement Amendment #2 Discretionary Funds • Approve additional CSBG discretionary funds and budget line items 	Present Clarify Check for Understanding Check for Approval	CSB staff	15 Minutes
8. Contra Costa County Single Audit	Present Clarify Check for Understanding	CSB staff	5 Minutes
 9. On-site Subcontractor Monitoring: Discuss on-site subcontractor monitoring visits sign-up schedule Review program monitoring on-site visits forms for use 	Present Clarify Check for Understanding	CSB staff	15 Minutes
 OcsbG Contract Renewals: Discuss CSBG Contracts renewals timelines, budgets, and content changes Discuss new demand Attestation Form for sub recipients to use 	Present Clarify Check for Understanding	CSB staff	5 Minutes
 11. Reports: CSB Interim Director CSB Staff Discuss Point in Time Infographic data EOC Chair EOC Members 	Present Clarify Check for Understanding	Group	15 Minutes
12. Next Steps	Present Clarify Check for Understanding	Group	3 Minutes
13. Meeting Evaluation	$+/\Delta$	Group	2 Minutes

Application Form

Profile				
Delphine First Name		nith t Name		
Home Address	·		Suite or Apt	
Rodeo			CA	94572
City			State	Postal Code
Home: Primary Phone				
Email Address				
District Locator Tool				
Resident of Supervisorial I	District:			
☑ District 5				
Employer	Accounting Spe	cialist		
Length of Employment				
1 month				
Do you work in Contra Cos	ta County?			
O Yes @ No				
If Yes, in which District do	ou work?			
How long have you lived or	worked in Contra C	osta County?		
46		_		
Are you a veteran of the U.S	S. Armed Forces?			
⊙ Yes ⊚ No		1		
Board and Interest	5			
Which Boards would you lil	ce to apply for?			
Economic Opportunity Council:	Submitted			

Seat Name
Low Income
Have you ever attended a meeting of the advisory board for which you are applying?
© Yes C No
If Yes, how many meetings have you attended?
N/A
Education
Select the option that applies to your high school education *
High School Diploma
College/ University A
Name of College Attended
Contra Costa College
Degree Type / Course of Study / Major
Associates Degree
Degree Awarded?
⊚ Yes ⊜ No
College/ University B
Name of College Attended
Walden University
Degree Type / Course of Study / Major
Business Administration- Accounting
Degree Awarded?
C Yes © No
College/ University C
Name of College Attended
Degree Type / Course of Study / Major

Degree Awarded?	
⊙ Yes ⊙ No	
Other Trainings & Occupational Licenses	
Other Training A	
CPR/First Aid	
Certificate Awarded for Training?	
⊙ Yes ○ No	
Other Training B	(0)
Certificate Awarded for Training?	
O Yes O No	
Occupational Licenses Completed:	
Qualifications and Volunteer Experience Please explain why you would like to serve on this particular board, commitee, or commission.	2
have a passion and drive for assisting in programs that help people strive.	
Describe your qualifications for this appointment. (NOTE: you may also include a coyour resume with this application)	opy of
was aprevious policy council member for 5 years and it was a great experience for me .	
pload a Resume	
Nould you like to be considered for appointment to other advisory bodies for which may be qualified?	you
⊃ Yes ⊚ No	
o you have any obligations that might affect your attendance at scheduled meeting	gs?
9 Yes O No	
f Yes, please explain:	
Football Practice for my son. Church Chior Rehearsal 2nd and 4th Thursdays	

Are you currently or have you ever been appointed to a Contra Costa County advisory board?
⊚ Yes ⊜ No
If Yes, please list the Contra Costa County advisory board(s) on which you are currently serving:
EOC
If Yes, please also list the Contra Costa County advisory board(s) on which you have previously served:
EOC , Policy Council
List any volunteer or community experience, including any advisory boards on which you have served.
Policy Council Contra Costa County, Delegate Board member for Supervisor John Gioia
Conflict of Interest and Certification
Do you have a familial or financial relationship with a member of the Board of Supervisors? (Please refer to the relationships listed under the "Important Information" section below or Resolution No. 2021/234)
O Yes @ No
If Yes, please identify the nature of the relationship:
Do you have any financial relationships with the County such as grants, contracts, or other economic relationships?
o Yes ⊙ No
If Yes, please identify the nature of the relationship:
Please Agree with the Following Statement
CERTIFY that the statements made by me in this application are true, complete, and correct to the best of my knowledge and belief, and are made in good faith. I acknowledge and undersand that all information in this application is publicly accessible. I understand that misstatements and/or omissions of material fact may cause forfeiture of my rights to serve on a board, committee, or commission in Contra Costa County.

Important Information

- 1. This application and any attachments you provide to it is a public document and is subject to the California Public Records Act (CA Government Code §6250-6270).
- 2. All members of appointed bodies are required to take the advisory body training provided by Contra Costa County.
- 3. Members of certain boards, commissions, and committees may be required to: (1) file a Statement of Economic Interest Form also known as a Form 700, and (2) complete the State Ethics Training Course as required by AB 1234.
- 4. Meetings may be held in various locations and some locations may not be accessible by public transportation.
- 5. Meeting dates and times are subject to change and may occur up to two (2) days per month.
- 6. Some boards, committees, or commissions may assign members to subcommittees or work groups which may require an additional commitment of time.
- 7. As indicated in Board Resolution 2021/234, a person will not be eligible for appointment if he/she is related to a Board of Supervisors' member in any of the following relationships:
 - (1) Mother, father, son, and daughter;
 - (2) Brother, sister, grandmother, grandfather, grandson, and granddaughter;
 - (3) Husband, wife, father-in-law, mother-in-law, son-in-law, daughter-in-law, stepson, and stepdaughter;
 - (4) Registered domestic partner, pursuant to California Family Code section 297;
 - (5) The relatives, as defined in 1 and 2 above, for a registered domestic partner;
 - (6) Any person with whom a Board Member shares a financial interest as defined in the Political Reform Act (Gov't Code §87103, Financial Interest), such as a business partner or business associate.



Robert Half Temp Services City of Berkeley Accounting Office Specialist II January 2022 to March 2022

Processed Invoices for Police and Fire Departments, Created Purchase Order numbers for processing quotes for payments based on new and previous vendors for Accounting Team. Processed Documentation for payments through Tyler software. Proficient in City of Berkeley's adding funds to contracts for increasing funds to pay vendors, on a continuous basis. Responsible for contacting vendors regarding payments and updates of payments.

AP/AR Accountant Elevate Gourmet Brands

July 2019 to October 2020

Research and resolve variances in all reconciliation tasks; making sure to document properly. Enter daily sales and payment reconciliation, providing sales audit and cash reconciliation processes for all locations. Prepare, sort, copy, file and mail invoices, receipts, correspondence and other requested items. Assume responsibilities and accountability for the following: Accounts payable, vendor setup, generate cash flow reports, prepare AP check runs and print checks. Prepare and analyze reports of receivables related accounts and transactions. Procvessed Cost accounting functions for Financial Director on a monthly basis.

Interim Finance Director Health and Human Resource Education Center/Robert Half

July 2018 to November 2018

Process and manage payroll functions for employees, vendors and interns. Data entry of financial tasks, accounts payable/receivable, expense reports, invoices, budgeting and financial reports. Process cash reconciliations, check runs, debit and credit card activities. Prepare invoices, maintain petty cash, and perform monthly bank reconciliations. Review all payables for accuracy and back up documentation. Assured that program allocations are assigned properly. Develop, implement and maintain accounting and administrative policies and procedures for financial accounting, employee relations and other agency policies. Responsible for all human resource activities including employee benefits, health insurance and related benefits. Process financial data for different financial audits internal and external requirements.

Finance Director Greater Richmond Interfaith Program (GRIP)

March 2011 to July 2017

Processed and managed daily payroll functions. Data entry of strict confidential financial and personnel information. Processed and collected data for accounts payable, expense reports, client billing, budgeting and financial reports. Prepared financial reporting, including income, balance sheet and cash statements. Maintained administration and management, finance, accounting for grants and contracts. Prepared, maintained and reconciled journal entries and general ledger accounts. Provided complex information to management and board in a clear and concise manner both written and verbal, including producing reports and presentations and facilitating meetings. Interacted with various outside visitors and agencies.

Community Health Manager Brookside Community Health Center, Inc.

April 2009 to March 2010

Created and published health pamphlets and flyers for program, Hired and trained Community Health Outreach Workers on health programs Established collaborations with other community organizations and service providers Developed and scheduled Community Health Outreach Workers to low income census tracks

Office Manager/Tax Preparer 1st Liberty Financial, LLC

January 2007 to June 2014

Provided tax preparation and counseling for clients and businesses, managed task staff for tax preparation, assisted potential clients with insurance needs, maintained scheduling of clients and staff

Education: Bachelor of Science, California State University, Hayward, Business Administration- General Business

2004 - 2006 December 2013

Associate of Art Degree, Contra Costa College, Business Management/Liberal Arts,

Certificates:

Skills: Microsoft Office Suite, Outlook, QuickBooks, FileMaker Pro, ADP, Ovation, TaxWise, Cost Accounting, Accounting Functions

Volunteer: Parliamentarian, Executive Board Head Start Policy Council, Contra Costa County, Community Asthma Advocate with Contra Costa Health Services, West County Asthma Coalition, Environmental Justice Air Quality Resource Team, Environmental Justice Legislative Group, Richmond Just Cause Initiative for Housing, Beautification Committee, Ditching Dirty Diesel and Contra County's Earn it, Keep it, Save it Coalition New Horizon Career Development Center

Application Form

Profile				
-	_	-		
Timothy First Name	P Middle Initial	Barrow Last Name		
THE TAICCREST NAT				
Home Address			Suite or Apt	
ANTIOCH			CA	94531
City			State	Postal Code
Home:	II			
Email Address			-	
District Locator Tool				
Resident of Superviso	rial District:			
resident of Superviso	niai District.			
District 3				
	Construct	ion		
Retired	Managem	nt/Realtor/Project ent	_	
Employer	Job Title			
Length of Employment	t			
35 year				
Do you work in Contra	Costa County?			
⊙ Yes ⊜ No				
If Yes, in which Distric	t do you work?			
2				
How long have you live	ed or worked in Cor	ntra Costa County?		
12				
Are you a veteran of th	e U.S. Armed Force	es?		
⊙ Yes ⊚ No				
Danidand! : :				
Board and Interest				
Which Boards would yo	ou like to apply for?	?		
Economic Opportunity Co	uncil: Submitted			

Have you ever attended a meeting of the advisory board for which	you are applying?
C Yes ⊚ No	
If Yes, how many meetings have you attended?	
Education	
Select the option that applies to your high school education *	
☑ High School Diploma	Ð
College/ University A	
Name of College Attended	
UC Berkeley, CA	
Degree Type / Course of Study / Major	
B.A./Liberal Art/A.A.S.	
Degree Awarded?	
© Yes ⊜ No	
College/ University B	
Name of College Attended	
Chabot College	
Degree Type / Course of Study / Major	
A.S./Construction & Public Works/Inspections	
Degree Awarded?	
⊙ Yes ♂ No	
College/ University C	
Name of College Attended	
Skyline College	
Degree Type / Course of Study / Major	

Degree Awarded?
⊙ Yes ♂ No
Other Trainings & Occupational Licenses
Other Training A
Osha 30
Certificate Awarded for Training?
⊙ Yes ○ No
Other Training B
Certificate Awarded for Training?
O Yes O No
Occupational Licenses Completed:
Qualifications and Volunteer Experience
Please explain why you would like to serve on this particular board, commitee, or commission.
Extensive expeience & education in the field.
Describe your qualifications for this appointment. (NOTE: you may also include a copy of your resume with this application)
Extensive education and work experience in the field.
Upload a Resume
Would you like to be considered for appointment to other advisory bodies for which you may be qualified?
⊙ Yes C No
Do you have any obligations that might affect your attendance at scheduled meetings?
© Yes ⊚ No
If Yes, please explain:

Are you currently or have you ever been appointed to a Contra Costa County advisory board?
C Yes ⊚ No
If Yes, please list the Contra Costa County advisory board(s) on which you are currently serving:
Contra Costa County Airport Land Use Commission
If Yes, please also list the Contra Costa County advisory board(s) on which you have previously served:
List any volunteer or community experience, including any advisory boards on which you have served.
City of Antioch, Planning Commission 2020 City of Hayward Economic Development Commissioner
Conflict of Interest and Certification
Do you have a familial or financial relationship with a member of the Board of Supervisors? (Please refer to the relationships listed under the "Important Information" section below or Resolution No. 2021/234)
o Yes ⊚ No
f Yes, please identify the nature of the relationship:
Do you have any financial relationships with the County such as grants, contracts, or other economic relationships?
○ Yes ⓒ No
f Yes, please identify the nature of the relationship:
Please Agree with the Following Statement
CERTIFY that the statements made by me in this application are true, complete, and correct the best of my knowledge and belief, and are made in good faith. I acknowledge and undersand that all information in this application is publicly accessible. I understand that nisstatements and/or omissions of material fact may cause forfeiture of my rights to serve on a board, committee, or commission in Contra Costa County.
☑ I Agree
mortant Information

Timothy P Barrow

- 1. This application and any attachments you provide to it is a public document and is subject to the California Public Records Act (CA Government Code §6250-6270).
- 2. All members of appointed bodies are required to take the advisory body training provided by Contra Costa County.
- 3. Members of certain boards, commissions, and committees may be required to: (1) file a Statement of Economic Interest Form also known as a Form 700, and (2) complete the State Ethics Training Course as required by AB 1234.
- 4. Meetings may be held in various locations and some locations may not be accessible by public transportation.
- 5. Meeting dates and times are subject to change and may occur up to two (2) days per month.
- 6. Some boards, committees, or commissions may assign members to subcommittees or work groups which may require an additional commitment of time.
- 7. As indicated in Board Resolution 2021/234, a person will not be eligible for appointment if he/she is related to a Board of Supervisors' member in any of the following relationships:
 - (1) Mother, father, son, and daughter;
 - (2) Brother, sister, grandmother, grandfather, grandson, and granddaughter;
 - (3) Husband, wife, father-in-law, mother-in-law, son-in-law, daughter-in-law, stepson, and stepdaughter;
 - (4) Registered domestic partner, pursuant to California Family Code section 297;
 - (5) The relatives, as defined in 1 and 2 above, for a registered domestic partner;
 - (6) Any person with whom a Board Member shares a financial interest as defined in the Political Reform Act (Gov't Code §87103, Financial Interest), such as a business partner or business associate.

TIM BARROW



Education

U.C. Extension at Berkeley

Construction Management coursework

University of California, Berkeley

B.A., African American Studies, Social Sciences, Urban Planning

Chabot College, Hayward

A.S., Inspection-Construction.

Certification-Inspection -Building & Housing

Certification- Inspection -Public Works

Skyline College, San Bruno

A.A., Public Administration

Selected Project Experience

Professional Experience

ADMINISTRATIVE/ LEADERSHIP SKILLS

- -City Inspection
- -Pre Construction Review
- -Contract Management
- -Business Development
- -Site/ Project Management
- -Cost Accounting
- -Schedule Trades
- -Project Closeout
- -Client/ Owner Management
- -MEP Coordination

CONSTRUCTION & MAINTENANCE SKILLS

- -Facility Maintenance Manager -Construction Site Superintendent / Project Manager
- -Facility Maintenance -Carpentry -Drywall -Plumber-Tile-HVAC -Electrical, Supervision of Trades.

- I have strong understanding of all aspects of residential construction, including building code requirements, basic understanding of all constructions trades, means and methods;
- I have the ability to schedule subcontractors, obtain proposals from subcontractors, scheduling/forecasting
 and meeting with inspectors, read blueprints, do quantity take offs and cost estimating, and do critical path
 scheduling.
- Managing multiple projects
 - Reading documents and contracts
 - Negotiating and awarding subcontracts
- Reviewing/preparing subcontractors scope of work
 Developing and maintaining schedules using Microsoft Project
 Conducting project meetings and preparing meeting minutes notes
 Review/prepare change order requests.
- Develop/track submittals
 - Develop/track request for information
 - Track/monitor/ prepare cost reports
 - Maintain owner relations
- Computer skills including Microsoft Office Suite
 Good organizational skills, and excellent communication skills

Project/Construction Management

- Manage financial aspects of contracts buy-outs process to protect the all parties' interests, maintain good
 relationships with clients, Ensure that the project is constructed in accordance with design, budget, and
 schedule.
- Assist, review, and negotiate contracts; liaison with legal counsel (as appropriate), in conjunction with the Owner Representative.
- Developing, recommending, recording Meeting Minutes (OAC/Subcontractors/Foreman) and implementing the Project Action Plans, Writing Project Scope, sending RFP's, writing RFI's, Tracking Design Clarifications, COR, Plan revisions
- Monitor and control progress, costs, and budgets throughout the project, Review each project's progress
 with the project staff as the project proceeds to ensure correct cost code, budget transfers and line item
 allocations.
- Work with design consultants to ensure correctly issued Bulletins and Delta (Design Build) are managed
 and coordinated into the construction design, review podium penetration, line sets, duct runs, race way
 plumbing stacks to mitigate MEP trade conflicts.
- Act to resolve disputes between the Company and owner, or Company and subcontractors when possible
 prior to escalating, Identify required and optional changes in project scope; negotiate change orders with
 the owner.

WORK EXPERIENCE

Apprenticeship Program Coordinator (volunteer work)

Apprenticeship Training Programs

June 2017- Present

Principal Training program in San Francisco Bay Area creating Local and Global apprenticeship programs for unskilled to skilled craft persons, in the construction trades industry. Creating upward mobility for youth and adults, in the San Francisco/East Bay Areas communities for construction industry jobs. Mentorship in job readiness with vocational apprenticeship training programs. Working with General Contractors, Subcontractors and local organizations in providing a skilled workforce for the future. PowerPoint presentations to private

and public agencies and collaboration with Northern California Apprenticeship Programs and program participation requirements. Turning the unskilled worker; both men and women into skilled productive citizens in the construction industry.

Inspection Services Consultants

TRB + Associates

June 2019 - January 2020

Inspection Consultant for local jurisdictions (City of Antioch) performing investigations and compliance with planning, zoning, land use, health & safety codes, building & housing codes, HQS codes, municipal laws, working with property owners, inspections of rental properties, property ownership, field investigations and inspections, investigate codes and construction activity, prepare written reports, oral and written communications with the public and public officials charged with the enforcement of laws. Prepare and testify before Boards, Commissions and Courts as expert testimony.

Project Manager/Asst. Superintendent

TB Penick & Sons, Inc.

December 2017 - January 2019

New residential market rate, mixed use project, ground floor commercial & residential units in San Francisco, 7-story, 172 units including 29 on-site Below Market Rate units with ground floor retail spaces. The units consisted of one, two three, four bedroom units and penthouse units **Alta Potrero**

Project Manager

Alice Griffith, Phase I and II (Blocks 2 and 4)

Joint Venture with Nibbi Brothers

January 2015 - May 2017

RAD/Westbrook Apartments/BVHP

Project Manager/Community Liaison- Redevelopment and major upgrades to existing affordable multi-family residential property in BVHP southeast section of San Francisco. Workforce management; hiring and training preapprenticeship programs, subcontractor hiring requirements and community participation. Local hire retention and contract hiring compliance issues with First Source/City Build program.

Alice Griffith

Project Manager- Alice Griffith, Phase I and II, San Francisco, Phase I and II (Blocks 2 and 4) consisting of 94 units and 90 units, respectively, for a total of 184 units. Experienced project manager with successful track record of collaborating with various public/private entities to develop work programs aimed at increasing local hire workers and SBE/LBE participation in accordance with interagency MOU commitments in the Master Development Agreement;

OCII, CB, SFHA, MOH, OEWD, BVHP employment and contracting policy. These efforts resulted in an increase of over 183+ local residents placed on the project in the first year of the program. Managed over 1,374 unskilled and skilled craft persons. Meetings with OCII/City Build, Community organizations, Community Partners and Trade Partners at the beginning of each construction phase to present resource loaded staffing plans indicating manpower required, for each construction trade, and scope of work with the construction schedule, liaison and communicate effectively with identified members of the surrounding community and the construction projects. Received outstanding accolades for both community participation for engaging local workers in the community, and from City and County of San Francisco, Office of Community Investments & Infrastructure staff members. Acted as lead representative for city-wide strategic planning meetings regarding local hire activities, as well as acted as lead liaison to various trade unions, contractors and community based organizations. Communications, Teamwork & Productivity.

Project Manager/Program Manager/Property Manager

San Francisco Housing Authority

April 2007 - January 2015

2010-2015-Property Manager II, Public Housing Operations

2010-Program Manager II, Section 8, HQS Inspections Department

2009 -2010-Property Manager II, Public Housing Operations

2007-2009-<u>Project Manager.</u> Housing Development Division/Modernization & Construction Department

Project Manager

RIA, LTD., Property Inspections, Hayward

2001 to 2007; Project Manager

Building Inspector/Interim Permitting Supervisor

The Presidio Trust

1999-2001

Project Engineer

ARA Engineering, Oakland

2000

Building Inspector

Contra Costa County Building Inspection Department, Martinez

1998-1999

Project Engineer

B&R, Inc. Construction Management

1997

Housing Inspector

Housing Authority, City of Alameda

1997

Consultant/Unit Inspection

Housing Authority of Contra Costa County

1996

Housing Specialist/Unit Inspector

1994-1996

Housing Authority, County of Alameda

1985-1994

Supervising Planning Investigator

City of Oakland/Office of Planning & Building

1989-1994

Planning Investigator

City of Oakland/City Planning Department

Licenses & Certifications

OSHA 30 2015 CALOSHA

Construction Inspection in Public Works

American Public Works Association

Disaster Response Team CALBO

Competent Person Scaffold Training Turner Safety

Affiliate Member ASCE

Profile				
Pamela First Name	L Middle Initial	Henderson Last Name		
Home Address			Suite or Apt	Tree Way Son
Antioch			CA State	94531 Postal Code
Home: Primary Phone				
Email Address	0.		_	
District Locator Tool				
Resident of Supervisoria	I District:			
☑ District 5				
Al, Finant, LEAS + 5 Ma) Logardation (no.) Employer	Founder/F	President	_	
Length of Employment				
8years			U	
Do you work in Contra C	osta County?			
⊚ Yes ⊜ No				
If Yes, in which District d	lo you work?			
not sure maybe 5				1100 - 31 6
How long have you lived	or worked in Cor	ntra Costa County?		
23 years				
Are you a veteran of the	U.S. Armed Force	es?		
O Yes @ No				
Board and Interest				03
Which Boards would you	like to apply for?	?		
Economic Opportunity Coun	cil: Submitted			

Seat Name
8 or 9
Have you ever attended a meeting of the advisory board for which you are applying?
o Yes ⊚ No
If Yes, how many meetings have you attended?
N/A
Education
Select the option that applies to your high school education *
☑ High School Diploma
College/ University A
Name of College Attended
Degree Type / Course of Study / Major
Business Management
Degree Awarded?
o Yes o No
College/ University B
Name of College Attended
Degree Type / Course of Study / Major
management/leadership
Degree Awarded?
o Yes o No
College/ University C
Name of College Attended
Degree Type / Course of Study / Major

Degree Awarded?
o Yes o No
Other Trainings & Occupational Licenses
Other Training A
CDE
Certificate Awarded for Training?
C Yes C No
Other Training B
CNC, CNE
Certificate Awarded for Training?
⊚ Yes ⊙ No
Occupational Licenses Completed:
Award certificate women's leadership section, UN Peace Ambassador, CDE, CNE, CNC
Qualifications and Volunteer Experience
Please explain why you would like to serve on this particular board, commitee, or commission.
My expertise and skills have allowed me to help teach, mentor and facilitate and serve clients and respond to the needs that establishes a healthy mindset that focuses on diversity and expanded community support. I also believe that together sharing my ideas utilizing my foundation resources would help increase the ability to serve clients and respond to the needs of the community and abroad towards social growth.
Describe your qualifications for this appointment. (NOTE: you may also include a copy of your resume with this application)
Please see attached resume also I can provide certification upon request
Upload a Resume
Would you like to be considered for appointment to other advisory bodies for which you may be qualified?
⊚ Yes ⊜ No

Do you have any obligations that might affect your attendance at scheduled meetings?
⊚ Yes ເ⊃ No
If Yes, please explain:
Training and mentoring through my foundation and or webinar meetings
Are you currently or have you ever been appointed to a Contra Costa County advisory board?
C Yes © No
If Yes, please list the Contra Costa County advisory board(s) on which you are currently serving:
If Yes, please also list the Contra Costa County advisory board(s) on which you have previously served:
List any volunteer or community experience, including any advisory boards on which you have served.
I was requested to be on the CCC advisory board under the direction of principle Phyllis James at Black Diamond middle school however their program had serviced another direction and I was updated later about the change.
Conflict of Interest and Certification
Do you have a familial or financial relationship with a member of the Board of Supervisors? (Please refer to the relationships listed under the "Important Information" section below or Resolution No. 2021/234)
© Yes ⊚ No
If Yes, please identify the nature of the relationship:
Do you have any financial relationships with the County such as grants, contracts, or other economic relationships?
C Yes ⊙ No
If Yes, please identify the nature of the relationship:

Please Agree with the Following Statement

I CERTIFY that the statements made by me in this application are true, complete, and correct to the best of my knowledge and belief, and are made in good faith. I acknowledge and undersand that all information in this application is publicly accessible. I understand that misstatements and/or omissions of material fact may cause forfeiture of my rights to serve on a board, committee, or commission in Contra Costa County.

✓ I Agree

Important Information

- 1. This application and any attachments you provide to it is a public document and is subject to the California Public Records Act (CA Government Code §6250-6270).
- 2. All members of appointed bodies are required to take the advisory body training provided by Contra Costa County.
- 3. Members of certain boards, commissions, and committees may be required to: (1) file a Statement of Economic Interest Form also known as a Form 700, and (2) complete the State Ethics Training Course as required by AB 1234.
- 4. Meetings may be held in various locations and some locations may not be accessible by public transportation.
- 5. Meeting dates and times are subject to change and may occur up to two (2) days per month.
- 6. Some boards, committees, or commissions may assign members to subcommittees or work groups which may require an additional commitment of time.
- 7. As indicated in Board Resolution 2021/234, a person will not be eligible for appointment if he/she is related to a Board of Supervisors' member in any of the following relationships:
 - (1) Mother, father, son, and daughter;
 - (2) Brother, sister, grandmother, grandfather, grandson, and granddaughter;
 - (3) Husband, wife, father-in-law, mother-in-law, son-in-law, daughter-in-law, stepson, and stepdaughter;
 - (4) Registered domestic partner, pursuant to California Family Code section 297;
 - (5) The relatives, as defined in 1 and 2 above, for a registered domestic partner;
 - (6) Any person with whom a Board Member shares a financial interest as defined in the Political Reform Act (Gov't Code §87103, Financial Interest), such as a business partner or business associate.



PH: Email: Antioch , Ca 94531

Email: The state of the st

Resume

Objective: Utilizing my management skills of 21 years as an entrepreneur in an essential specialized position.

Knowledgeable in MS Word, Excel, Outlook, and Access applications:

Possess strong written and oral communication skills along with a positive attitude: Qualified to create update and deploy work schedules and maintenance materials. Able to fabricate inventory activities and reports of Vendor distributing and receiving: Resolving help desk problem solving of customer and client issues:

Effective with sales ordering, process in a timely manner:

Experienced in working with groups and individuals using team work and collaboration: Reputation as dependable, and able to work under minimal supervision:

Experience:

Apparel: C.F.0 -2005- present

Overseer of financial budgets negotiates contracts with outside vendors. facilitator and founder of Apparel teaching On-Line retail e commerce customer service friendly utilizing and manufacturing her custom designs bringing her creativity to the fore-front establishing the presence of ones passions and aspirations.





Founder/President - 2012- Present

foundation' was founded by Pamela L. Henderson in 2012. The Foundation is set-up to mentor females, young teens/adults underprivileged, being at risk from failures at school, home, and transitioning through Foster Care. The Foundation offers our teen/adult Community involvement to empower other girls serviced at the foundation facility, and or Online.

When entering the program, there will be a form to complete by having a volunteer focused group session to give feedback on a quarterly basis regarding their experience and how the Foundation can improve their On-line training needs. 65 Max Foundation is set up in a classroom atmosphere, teaching students Online Retail, utilizing it's hands on websites 65MaxApparel.com or 65Max.com and allroads65max.org. Shadow Following, role play and the professional aspects of being a team player of customer service guidelines. The materials provided include sample test materials and quizzes that are attained on it's website https://www.allroads65max.org or https://learndesk.us/tag-pamela-1-henderson-3470 offered through the e learning program On-line that will help each student master their passion receiving online certification upon completion.

At the end of their training, applicants must also write a 500-word essay of how the Foundation and its stakeholders have inspired them and provide two letters of recommendations if she would like to participate to receive a scholarship if graduating from high school holding a GPA 2.6. Each Individual will have a scheduled one on one progress report discussion with a mentor and an opportunity to help them prepare, improve as they focus to help build their job readiness skills, help build their confidence, and self-esteem. At the end of their training, each individual will have the opportunity to apply within the foundation that creates jobs, or through listed vendors who offer job opportunities.





United Airlines: Provision Scheduler- 1997-2006

10 years of extensive shipping and receiving, recognized as a leader in the company utilizing strong skills to effect an complete 75% increase in team/ co-worker production, customer satisfaction by 99% recommended by management as a team leader and excellent facilitator resolving customer relation issues.

Red Lobster: Associate General Manager- 1992-1997

Trained/supervised 60 full-time and 15 part-time employees, used extensive training to increase customer member base by 75% exceeded goals in 2 years establishing my employer as 2 in the Industry, excellent facilitator skills in 50% increase/decrease in food sales, costs revenues, profits, clients, expenses, charges. Eliminated customer complaints increasing productivity by 60%.

Notary Public : Plasigning Document Signing Service: Self Employed- 1999-2018

Negotiate loan service contracts with various lending Institutions regarding Reverse Mortgage, Purchases, Refinance, Equity line 1st and 2n^d Mortgages, Time shares, Commercial Properties including walk in services. Knowledgeable and Certified as a Professional Signing Agent, utilizing E-mail as part of communication excepting loan document processes, making sure that signatures are accurate and complied by (Secretary Of State) rules and guidelines are complete. Prepared to train future Notary Public work force Addressing the needs of professionalism, time management rules and regulation guidelines being hands on servicing the public as a mobile Notary Public, under her direction that is required per lender and third party Institutions abroad.





JFK University Concord California October 2014-2015
IEL3010: Entrepreneurship Leadership Program referred Direction (Mayor Tim Grayson)
Certificate

Member of Women's Empowerment Leadership Sector 2019
2014 National Development Institute certification (CNC) Certified NonProfit Consultant
2015 N.A.N.O.E Board of Governor Certificate CNE
2018 N.A.N.O.E Board of Governor Certificate CDE

2021 Award Winning Author "Book"
" Journey Of A Sapphire "



Economic Opportunity Council (EOC) Business Meeting Minutes

Location: Zoom Call



Date: 9/8/2022 Time Convened: 6:16 pm Time Terminated: 7:29/7:40 pm* Recorder: Desiré Medlen

Conference Call attendees: Renee Zeimer, Devlyn Sewell, Desiré Medlen, Monisha Merchant, Ajit Kaushal, Brendan Foley, Sofia Navarro, LaTonia Peoples-Stokes.

Absentees: Noe Gudino, Alison McKee.

Staff: Amanda Cleveland, Michael Morris, Dr. Easter Calvit.

Quorum: Yes *Action items were taken care of by 7:29pm and meeting lost quorum. Information on fiscal reports and other items presented until 7:40pm.

TOPIC	RECOMMENDATION / SUMMARY
Review desired outcomes and ground rules.	 Chair Zeimer called the meeting to order at 6:16 pm. Medlen read the desired outcomes.
Public Comment	None present.
Action: Interview EOC Board Member Applicant Patricia J. Campbell Discuss and vote for EOC Board Member Applicant Patricia J. Campbell	 EOC Members went over and divided up interview questions for new member interview. EOC Members discussed their history on the board before asking questions to Campbell. Campbell answered questions and asked one to the board. Board deliberated confirming Campbell before moving forward with the vote. A motion to approve Patricia J. Campbell as a new EOC Board Member was made by Foley and seconded by Sewell. The motion passed with EOC members voting as follows: Ayes: Merchant, Sewell, Zeimer, Peoples-Stokes, Kaushal, Foley, Navarro, Medlen. Nays: None Abstentions: None Absent: Gudino, McKee.

TOPIC	RECOMMENDATION / SUMMARY							
Action:	The group reviewed the draft June 9 th , 2022, Business Meeting minutes with no changes.							
June 9 th , 2022, EOC Business Meeting minutes	A motion to approve the draft June 9 th , 2022, Business Meeting minutes was made by Sewell and seconded by Navarro.							
	The motion passed with EOC members voting as follows:							
	Ayes: Merchant, Sewell, Zeimer, Peoples-Stokes, Kaushal, Foley, Navarro, Medlen. Nays: None							
	Abstentions: None							
	Absent: Gudino, McKee.							
Action:	The group reviewed the draft June 29 th , Special Business Meeting minutes with no changes.							
June 29 th , EOC Special Business Meeting minutes	A motion to approve the draft June 29 th , Special Business Meeting minutes was made by Peoples-Stokes and seconded by Kaushal.							
	The motion passed with EOC members voting as follows:							
	Ayes: Merchant, Sewell, Zeimer, Peoples-Stokes, Kaushal, Foley, Navarro, Medlen.							
	Nays: None Abstentions: None							
	Absent: Gudino, McKee.							
Action:	Zeimer presented case to extend CSBG 2022 base contracts into 2023.							
 Ratify proposal to extend next year's CSBG 2022 base 	 During Special Meeting on August 16th, Executive Committee passed the extension, but the full board must ratify before it goes into effect. 							
contracts	 Kaushal asked if that would change site visit schedule. Zeimer assured that annual site visits will remain the same. 							
	Morris underlined how helpful the two-year model will be from an administrative perspective.							
	A motion to ratify the CSBG 2022 base contracts was made by Kaushal and seconded by Merchant.							
	The motion passed with EOC members voting as follows:							
	Ayes: Merchant, Sewell, Zeimer, Peoples-Stokes, Kaushal, Foley, Navarro, Medlen.							
	Nays: None Abstentions: None							
	Absent: Gudino, McKee.							

TOPIC	RECOMMENDATION / SUMMARY						
Action: Ratify CSB Strategic Plan (approved at EOC Special Called Meeting August 16, 2022)	 Zeimer went over the CSB Strategic Plan. The initial plan was passed during the August 16th Special Meeting. However, it needs to be ratified by the main board to go into effect. A motion to ratify the EOC's CSB Strategic Plan was made by Peoples-Stokes and seconded by Navarro. The motion passed with EOC members voting as follows: Ayes: Merchant, Sewell, Zeimer, Peoples-Stokes, Kaushal, Foley, Navarro, Medlen. Nays: None Abstentions: None Absent: Gudino, McKee. 						
Action: Discuss 2022-2023 Executive Committee Elections Vote for 2022-2023 Executive Committee Election Board Members Secretary Vice Chair Chair	 Zeimer went over voting procedures for Executive Committee Elections over Zoom. Zeimer nominated Desiré Medlen for Secretary. Medlen accepted the nomination. Medlen voted in as Secretary. Zeimer nominated Devlyn Sewell for Vice Chair and Sewell accepted. Zeimer went over expected duties of Vice Chair. Sewell voted in as Vice Chair. Nomination for Renee Zeimer was made in the chat for the Chair position. Zeimer voted in as Chair. A motion to accept the new Executive Committee was made by Kaushal and seconded by Peoples-Stokes. The motion passed with EOC members voting as follows: Ayes: Merchant, Sewell, Zeimer, Peoples-Stokes, Kaushal, Foley, Navarro, Medlen. Nays: None Abstentions: None 						
Discuss: On-site subcontractor monitoring visits timeline, signups, and next steps	 Absent: Gudino, McKee. Zeimer stated Staff will reach out for site visit scheduling. Cleveland brought up a list of subcontractors EOC members need to visit. EOC members claimed what sites they would like to visit. Members can visit more than one site and staff will accompany EOC site visits. 						
Fiscal Reports: > 2020 CSBG CARES expenditure report > 2021 CSBG June 2022 expenditure reports > 2021 CSBG July 2022 expenditure reports	 Morris went over 2020 CSBG Expenditure Report as of May 2022. Morris went over 2021 CSBG as of July, more money will be expended as Backpack items are purchased. Morris went over LIHEAP reports as of the end of 2021 and updated contracts as of March 2022. LIHEAP amounts will now be presented quarterly. 						

TOPIC	RECOMMENDATION / SUMMARY
 LIHEAP/ Weatherization reports October 1, 2021-December 31, 2021 LIHEAP/ Weatherization reports January 1, 2022 - March 31, 2022 	
Action: > Community Action Month Board of Supervisors Meeting > Community Action Month Roundtable Event	 Kaur presented information on the EOC's presentation for Community Action Month's Board of Supervisors meeting. Stuart updated the EOC with agenda of Board of Supervisors meeting. Stuart noted COIVD-19 distancing and mask protocols were in place due to a rise in local cases. Stuart showed the video prepared by staff member Amanda Cleveland highlighting work from subcontractors throughout the year. Reich updated the group about the Roundtable Event moving to virtual only, due to a rise in local COVID-19 cases. Reich shared the 1-hour program agenda. Reich and Kaur presented virtual background made by staff member Cleveland and EOC member Medlen. A motion needed to be made to authorize use of the background for all members. Staff assured the group instructions for installing the background on their personal Zoom set up will be provided. Zeimer went over detailed agenda overview for the Roundtable Event and staff clarified Zoom details.
	A motion to approve the Community Action Month virtual background was made by Peoples-Stokes and seconded by Navarro. The motion passed with EOC members voting as follows: Ayes: Mckee, Merchant, Sewell, Zeimer, Peoples-Stokes, Kaushal, Navarro, Medlen. Nays: None Abstentions: None Absent: Gudino, Nelson, Foley.

TOPIC	RECOMMENDATION / SUMMARY
Reports:	CSB Director None. EOC Chair None. CSB Staff None. EOC Members None.
Next Steps	 Next Steps Staff with reach out to Patricia J. Campbell to let her know of board approval. Staff will send out a solid schedule for subcontractor site visits. Cleveland will update other staff about motions passed at meeting.
> Evaluate the Meeting	We did it.

Comm	nunity Services Block Grant				N1								
Month	nly Expenditures												
	CARES Contract # 20F-3646												
	MAR 27, 2020 - AUG 31, 2022	1											
	st 31, 2022 (not closed out)												
Line		sub	CAA CARES	FEB	MAR	APR	MAY	JUN	JUL	AUG	YTD	YTD	
Item	Description	object	Budget	2022	2022	2022	2022	2022	2022	2022	Total	Balance	%
	ADMINISTRATIVE COSTS:				***************************************							Datanee	
1	Salaries and Wages	1011	30,877	702.50	798.09	437.05	-	2,049.46	4,312.77	-	34,031	(3,154)	110%
2	Fringe Benefits		22,539.00	313.81	427.03	269.88	-	1,431.74	2,834.75	-	18,831	3,708	84%
	Total Administrative Costs		53,416	1,016	1,225.11	706.93	-	3,481.20	7,147.52	-	52,862	554	99%
	PROGRAM COSTS:											~	
1	Salaries and Wages	1011	54,733,00			2 256 22							
		1011		-	-	3,256.33	-	- 1		879	60,191	(5,458)	110%
2	Fringe Benefits		39,954	-	-	7,373.90	-	-		587	43,921	(3,967)	110%
3	Operating Expenses		44,089	4,419.00	462.20	-				9,440	22,401	21,688	51%
	Subcontractor Services	2310	996,989	3,519.00	84,964.07	118,656.08	75,255.12	23,352.80	139,075.92	79,253	897,705	99,284	90%
1	Bay Area Community Resources		78,869	2,520			888.00		6,300.00	2,100	40,165	38,704	51%
2	Bay Area Legal Aid		99,999			15,120.00	23,218.00			5,870	99,999	-	100%
3	Contra Costa County Health Services Dept.		66,999		55,058.54	11,928.83					66,987	12	100%
4	Contra Costa Interfaith Housing		74,000	999		***************************************					74,999	(999)	101%
	Greater Richmond Interfaith Program		49,001			16,566.34		6,848.66	17,557.94	8,027	49,000	1	100%
6	Lao Family Community Development		98,999					9,027.00		3,700	85,348	13,651	86%
7	Loaves and Fishes of Contra Costa		66,492		5,119.13	5,816.56	24,829.98		12,173.00		66,492	0	100%
8	Monument Crisis Center		69,999		9,380.00				9,335.62	6,775	41,771	28,228	60%
9	Monument Impact		78,869		5,983.72						78,869	(0)	100%
10	Opportunity Junction, Inc		60,922	~~~		33,077.10	16,950.00				53,897	7,025	88%
	Shelter Inc of Contra Costa		60,922		· · · · · · · · · · · · · · · · · · ·				52,723.69		58,569	2,353	96%
	St Vincent de Paul of Contra Costa County		64,999			33,219.21		902.14	31,779.19		65,901	(902)	101%
	STAND! For Families Free of Violence		60,922			2,928.04	9,369.14	6,575.00	9,206.48		50,605	10,317	83%
14	The Conta Costa Clubhouses, Inc.		65,997		9,422.68					52,781	65,104	893	99%
	Total Program Costs		1,135,765	7,938	85,426.27	129,286.31	75,255.12	23,352.80	139,075.92	90,159	1,024,217	111,548	90%
	Total Expenditures		1,189,181	8.954	86,651.38	129,993,24	75,255.12	26,834.00	146,223,44	90,159	1,077,079	112,102	91%

Co	mmunity Services Block Grant	T									
Мо	nthly Expenditures										
202	0 Contract # 20F-3646 DISC										
Aug	gust 31, 2022 (not closed out)										
Line		sub	Total						YTD	YTD	
Item	Description	object	Budget	Apr 2022	May 2022	Jun 2022	Jul 2022	Aug 2022	Total	Balance	%
	Subcontractor Services										
1	Opportunity Junction, Inc	2310	2,883.57				2,883.57		2,883.57	_	100%
2	Monument Impact	2310	2,883.57							2,883.57	0%
3	The Contra Costa Clubhouse Inc	2310	2,883.57		2,883.57				2,883.57	-,	100%
4	CC Interfaith (Hope Solutions)	2310	2,883.57		2,883.57				2,883.57	_	100%
5	White Pony Express	2310	2,883.57		2,883.57				2,883.57	-	100%
6	Shelter Inc of Contra Costa	2310	2,883.57		1,632.22				1,632.22	1.251.35	57%
7	CC Health Services Homeless Program	2310	2,883.57						2,884.00	(0.43)	100%
8	Loaves and Fishes of Contra Costa	2310	2,883.57		1,238.47				2,883.57	- 1	100%
9	Monument Crisis Center	2310	2,883.57		,		2,883.57		2,883.57	-	100%
10	St. Vincent de Paul of Contra Costa County	2310	2,883.57		688.12				2,198.39	685.18	76%
11	Lao Family Community Development	2310	2,883.57	2,779.61					2,779.61	103.96	96%
12	Bay Area Community Resources	2310	2,883.57				2,883.57		2,883.57	_	100%
13	Rising Sun Center For Opportunity	2310	2,883.57		2,227.88		, , , , ,		2,883.57	_	100%
14	Great Richmond Interfaith Program	2310	2,883.57		1,478.28		143.78		1,622.06	1,261.51	56%
	Total		40,369.98	2,779.61	15,915.68	-	8,794.49	•	34,184.84	6,185.14	85%

Com	nunity Services Block Grant			T	T	T	T	T	Т	T	T	, 	,	1
	hly Expenditures		1	_										
2022	Contract # 22F-5007	<u> </u>									ļ			
Term	: Jan 1, 2022 through May 31, 2023			<u> </u>								-		
				 		 								
Line		sub	Original											
Item	Description	object	Budget	Aug 2021	Sep 2021	Oct	Nov	Dec	Jan	Feb	Mar	YTD		
	ADMINISTRATIVE COSTS:	Object	Buuget	2021	2021	2021	2021	2021	2022	2022	2022	Total	Balance	% Spent
	Salaries and Wages	1011	15,818	1,342	-	_		-						
				2,542			-	-	-	-	-	1,342	14,476	8%
	Fringe Benefits		11,547	861	_	-	-	-	-	-	-	861	10,686	7%
3	Other Costs-Indirect Costs		70,500	6,531	-	-	-	-	-	-	-	6,531	63,969	9%
	Total Administrative Costs		97,865	8,734		-	-	-	-	-	-	8,734	89,131	9%
	PROGRAM COSTS:													
1	Salaries and Wages	1011	246,255									-	246,255	0%
	Subtotal Program		138,588	16,809	-	-	_	_	_	-		16,809	121,779	12%
	Student Interns		107,667	= 7,000				VII.A. (4. 1. 1. 1. 1. 1. 1. 1. 1. 1. 1. 1. 1. 1.				10,609	107,667	0%
													107,007	0%
	Fringe Benefits		115,167	8,472	-	-	-	-	-	-	-	8,472	106,695	7%
	Operating Expenses		5,682	-	-	-	-	-	•	-	-	-	5,682	0%
4	Out-of-State Travel		-	-	-	-	-	-	-	-	•	-	-	
5	Subcontractor Services		409,000	-	-	-	-	-	-	-	-	-	409,000	0%
	Opportunity Junction, Inc	2310	36,000	-	-	-	-	-	_		-	_	36,000	0%
2	GRIP	2310	26,000	-	-	-	-	_	-	-	-		26,000	0%
	The Contra Costa Clubhouse Inc	2310	35,200	-	-	-	-	-	-	-	-	-	35,200	0%
	CC Interfaith (Hope Solutions)	2310	36,200	-	-	-	-	-	-	-	-	-	36,200	0%
	White Pony Express	2310	37,000	-	-	-	-	-	-		-	-	37,000	0%
	Bay Area Legal Aid (BALA)	2310	29,000	-	-	-	_	-	-	-	-	_	29,000	0%
-	STAND!	2310	33,000	-	-	-	-	-	-	-	-	-	33,000	0%
8	Loaves and Fishes of Contra Costa	2310	27,000	-	-	-	-	-	-	-	-	-	27,000	0%
-	Monument Crisis Center	2310	33,200	-	-	-	-	-	-	-	-	-	33,200	0%
	St. Vincent de Paul	2310	26,200	-	-	-	-		-	-	-	-	26,200	0%
	Lao Family Community Development	2310	32,200	-	-	-	-	-	-		_	-	32,200	0%
	Bay Area Community Resources	2310	30,000	-	-	-	-	-	_	-	-	-	30,000	0%
	Rising Sun Center For Opportunity	2310	28,000	-		-	-	-	-	-	-	-	28,000	0%
	Total Program Costs		776,104	25,282	-	_	-	-	•	-	-	25,282	750,822	3%
	Total Expenditures		873,969	34,016								34,016	839,953	4%



State of California-Health and Human Services Agency DEPARTMENT OF COMMUNITY SERVICES AND DEVELOPMENT 2389 Gateway Oaks Drive, Suite 100, Sacramento, CA 95833 Telephone: (916) 576-7109 | Fax: (916) 263-1406 www.csd.ca.gov

GAVIN NEWSOM GOVERNOR

Dear Executive Director:

The purpose of this letter is to notify you that on August 29, 2022, the Department of Community Services and Development (CSD) received additional Community Services Block Grant (CSBG) funds for Fiscal Year (FY) 2022 from the U.S. Department of Health and Human Services (HHS).

The source of the additional CSBG funds is the one percent of FY 2022 CSBG funding withheld by HHS for discretionary projects. Because HHS did not utilize the funds for discretionary projects, HHS has elected to distribute the one percent funding allocation to states. California's share of the one percent funding distribution is \$605,101, bringing the final 2022 CSBG allocation to \$62,658,955.

Attached is the 2022 CSBG Contract Amendment 2 for the term of January 1, 2022 through May 31, 2023. Due to the increased CSBG contract amount, all agencies must submit a revised CSD 425 CSBG Budget Series reflecting the amount identified on the 2022 CSBG Allocation Spreadsheet listed under the column labeled "Total 2022 Contract." A revised CSD 641 is optional if there are changes to your current work plan.

The budget and work plan forms may be accessed through CSD's <u>Local Agencies Portal</u>, located under the "Forms" tab after selecting "CSBG." Please refer to the contract checklist, which itemizes the contract deliverables that must be returned to CSD.

CSD looks forward to a continued productive partnership so that, together, we can effectively administer our critical programs and services designed to strengthen the economic security of vulnerable Californians.

Sincerely,

JASON WIMBLEY Chief Deputy Director

2022 Community Services Block Grant (CSBG) Contract Amendment 2 Checklist

General Comments and Requirements:

Contact your assigned Field Operations Representative immediately if this Agreement requires corrections. To access the DocuSign form, click on the following link: <u>Local Agencies Portal</u>.

Contract Amendment Packet:

The completed contract packet (list of documents/forms below) must be returned to CSD to execute the contract. Please use the checkboxes below to indicate the completed documents/forms are included:

Submitted contract via DocuSign, which includes the signed Contract Face Sheet (STD 213) with the name and title of the individual authorized to sign the Agreement
Current insurance documents or Self-Insurance Authority Certification if not already on file with CSD. New evidence of insurance (ACORD 25) is required if current insurance expires during the contract term, or if the amount of insurance needs to be increased.
Board resolution. (Not applicable if a general board resolution has already been submitted and is not specific to the program, program year, or contract number, and does not contain any changes).

Please submit your completed contract packet within 30 days (45 days for public agencies) from the release of the contract via DocuSign.

Contract Amendment 2 Deliverables:

The following **contract amendment deliverables** (as applicable) must be completed and returned to your Field Representative within 30 calendar days for private non-profit agencies and 45 calendar days for public agencies from the date of this contract release. Please use the checkboxes below to indicate the completed documents/forms are included:

☐ Completed 425 Budget Series Forms, ensuring all numbers match the Allocation Spreadsheet posted to the Local Agencies Portal.

- CSBG Contract Budget Summary (CSD 425.S)
- o CSBG Budget Support Personnel Costs (CSD 425.1.1)
- o CSBG Budget Support Non-Personnel Costs (CSD 425.1.2)
- o CSBG Budget Support Other Agency Operating Funds (CSD 425.1.3)
- o CSBG Contract Budget Narrative (CSD 425.1.4)

2022 Community Services Block Grant (CSBG) Contract Amendment 2 Checklist

o CSBG Annual Work Plan (CSD 641) (If applicable)

Please return your completed <u>contract deliverables</u> (as applicable) via email to your assigned Field Operations Representative.

All forms are located on the **Forms** page under the **CSBG tab** of the CSD's Local Agencies Portal at: <u>Local Agencies Portal</u>.

Attachment A

126,822

26,152

2,708,233

State of California
Department of Community Services and Development
2022 CSBG Allocation
Non-CAAs

NATIVE AMERICAN INDIANS

TOTAL

Agency	Contract Number	First Release (8/9/21)	Second Release (5/20/22)*	Third Release (8/29/22)	Total 2022 Contract
Karuk Tribe (NAI-LPA) (Core Funding)	22F-5101	42,000	0	0	42,000
Karuk Tribe (NAI-LPA)	22F-5102	81,891	32,182	914	114,987
NCIDC, Inc. (NAI-LPA) (Core Funding)	22F-5103	122,000	0	0	122,000
NCIDC, Inc./LIFE (NAI-LPA) (Core Funding)	(Included v	vith NCIDC be	elow)		
NCIDC, Inc. (NAI-LPA)	22F-5104	2,016,115	59,297	21,880	2,097,292
LA Co. Executive Office of the Board of Supervisors	22F-5105	293,253	35,343	3,358	331,954

2,555,259

PROJECT BUDGETS						
NAI	NAI - Discretionary	Total 2022 Contract				
42,000	0	42,000				
83,987	31,000	114,987				
122,000	0	122,000				
2,066,292 300,954	31,000 31,000	2,097,292 331,954				
2,615,233	93,000	2,708,233				

MIGRANT & SEASONAL FARMWORKERS

Agency	Contract Number	First Release (8/9/21)	Second Release (5/20/22)*	Third Release (8/29/22)	Total 2022 Contract
California Human Development Corporation	22F-5201	1,506,947	50,947	15,423	1,573,317
Proteus, Inc.	22F-5202	2,424,220	63,088	24,811	2,512,119
Central Valley Opportunity Center, Inc.	22F-5203	589,675	7,805	6,035	603,515
Center for Employment Training	22F-5204	2,031,103	57,884	20,788	2,109,775
TOTAL		6.551.945	179.724	67.057	6.798.726

PROJECT BUDGETS						
MSFW	MSFW - Discretionary	Total 2022 Contract				
1,542,317	31,000	1,573,317				
2,481,119	31,000	2,512,119				
603,515	0	603,515				
2,078,775	31,000	2,109,775				
6,705,726	93,000	6,798,726				

LIMITED PURPOSE AGENCIES (DISCRETIONARY FUNDS)

Agency		First Release (8/9/21)	Second Release (5/20/22)*	Third Release (8/29/22)	Total 2022 Contract
Community Design Center	22F-5301	174,886	683	528	176,097
Del Norte Senior Center, Inc.	22F-5302	141,224	683	528	142,435
Rural Community Assistance Corporation	22F-5303	189,677	683	528	190,888
TOTAL		505,787	2,049	1,584	509,420

PROJECT BUDGETS						
DISC	N/A	Total 2022 Contract				
176,097	0	176,097				
142,435	0	142,435				
190,888	0	190,888				
509,420	0	509,420				

^{*}The Second Release consists of additional funds due to an increase in the CSBG award and discretionary funds to enhance or expend direct services, agency capacity, or disaster related services.

Attachment A

State of California
Department of Community Services and Development
2022 CSBG Allocation
CAAs

							P	ROJECT BUDGE	TS
County			First Release (8/9/21)	Second Release (5/20/22)*	Third Release (8/29/22)	Total 2022 Contract	CAA	CAA - Discretionary	Total 2022 Contract
Alameda	Berkeley Community Action Agency	22F-5001	274,202	34,629	2,806	311,637	280,637	31,000	311,637
Alameda	City of Oakland, Human Services Department	22F-5002	1,391,569	49,419	14,242	1,455,230	1,424,230	31,000	1,455,230
Alpine	Inyo Mono Advocates for Community Action, Inc.	22F-5003	1,344	17	14	1,375	1,375	0	1,375
Amador/Tuolumne	Amador-Tuolumne Community Action Agency	22F-5004	268,469	34,553	2,747	305,769	274,769	31,000	305,769
Butte	Community Action Agency of Butte County, Inc.	22F-5005	371,228	35,914	3,799	410,941	379,941	31,000	410,941
Calaveras/Mariposa Colusa	Calaveras-Mariposa Community Action Agency SEE GLENN COUNTY	22F-5006	267,779	34,545	2,740	305,064	274,064	31,000	305,064
Contra Costa	Contra Costa Employment & Human Services Dept/CSB	22F-5007	873,970	42,568	8,945	925,483	894,483	31,000	925,483
Del Norte	Del Norte Senior Center, Inc.	22F-5008	52,584	31,696	538	84,818	53,818	31,000	84,818
El Dorado	El Dorado County Health and Human Services Agency	22F-5009	293,811	34,889	3,007	331,707	300,707	31,000	331,707
Fresno	Fresno County Economic Opportunities Commission	22F-5010	1,905,650	56,224	19,504	1,981,378	1,950,378	31,000	1,981,378
Glenn/Colusa/Trinity	Glenn County Community Action Department	22F-5011	269,282	34,564	2,756	306,602	275,602	31,000	306,602
Humboldt	Redwood Community Action Agency	22F-5012	276,589	34,661	2,831	314,081	283,081	31,000	314,081
Imperial	Campesinos Unidos, Inc.	22F-5013	321,966	35,261	3,296	360,523	329,523	31,000	360,523
Inyo/Mono	Inyo Mono Advocates for Community Action, Inc.	22F-5014	265,960	34,520	2,722	303,202	272,202	31,000	303,202
Kern	Community Action Partnership of Kern	22F-5015	1,530,496	51,258	15,664	1,597,418	1,566,418	31,000	1,597,418
Kings	Kings Community Action Organization, Inc.	22F-5016	309,457	35,095	3,167	347,719	316,719	31,000	347,719
Lake/Mendocino	North Coast Opportunities, Inc.	22F-5017	561,536	38,433	5,746	605,715	574,715	31,000	605,715
Lassen/Plumas/Sierra	Plumas County Community Development Commission	22F-5018	267,437	34,539	2,738	304,714	273,714	31,000	304,714
Los Angeles	Foothill Unity Center, Inc.	22F-5019	331,185	35,383	3,390	369,958	338,958	31,000	369,958
Los Angeles	Long Beach Community Action Partnership	22F-5020	808,733	41,705	8,277	858,715	827,715	31,000	858,715
Los Angeles	County of Los Angeles Dept. of Public Social Services	22F-5021	6,239,069	113,582	63,856	6,416,507	6,385,507	31,000	6,416,507
Los Angeles	City of Los Angeles Community Investment for Families Dept.	22F-5022	6,756,987	120,444	69,155	6,946,586	6,915,586	31,000	6,946,586
Madera	Community Action Partnership of Madera County, Inc.	22F-5023	286,748	34,796	2,935	324,479	293,479	31,000	324,479
Marin	Community Action Marin	22F-5024	277,112	34,668	2,836	314,616	283,616	31,000	314,616
Mariposa	SEE CALAVERAS COUNTY								
Mendocino	SEE LAKE COUNTY								
Merced	Merced County Community Action Agency	22F-5025	513,137	37,792	5,252	556,181	525,181	31,000	556,181
Modoc/Siskiyou	Modoc-Siskiyou Community Action Agency	22F-5026	269,282	34,564	2,756	306,602	275,602	31,000	306,602
Mono	SEE INYO COUNTY								
Monterey	Monterey County Community Action Partnership	22F-5027	514,145	37,806	5,262	557,213	526,213	31,000	557,213
Napa	Community Action Napa Valley	22F-5028	294,879	34,903	3,018	332,800	301,800	31,000	332,800
Nevada	Nevada County Dept. of Housing & Community Services		278,748	34,689	2,853	316,290	285,290	31,000	316,290
Orange	Community Action Partnership of Orange County Project GO, Inc.		2,808,423	68,173	28,744	2,905,340	2,874,340	31,000	2,905,340
Placer	Project GO, Inc.		343,522	35,547	3,516	382,585	351,585	31,000	382,585
Plumas	SEE LASSEN COUNTY								
Riverside	Community Action Partnership of Riverside County	22F-5032	2,672,059	66,369	27,348	2,765,776	2,734,776		2,765,776
Sacramento	Sacramento Employment and Training Agency	22F-5033	1,815,891	55,035	18,586	1,889,512	1,858,512		1,889,512
San Benito	San Benito County H&HSA, CS & WD	22F-5034	275,298	34,644	2,818	312,760	281,760	31,000	312,760

Page 1 of 2 August 29, 2022

County

State of California
Department of Community Services and Development
2022 CSBG Allocation
CAAs

Agency

Attachment A

Contract

First

Release

Second

Release

Third

Release

Total 2022

County	Agency	Number Release (8/9/21) Release (5/20/22)* Release (8/29/22) Contract		CAA	Discretionary	Contract			
San Bernardino	Community Action Partnership of San Bernardino County	22F-5035	2,766,917	67,623	28,319	2,862,859	2,831,8	59 31,000	2,862,859
San Diego	County of San Diego, H&HSA, CAP	22F-5036	3,427,251	76,364	35,077	3,538,692	3,507,6	92 31,000	3,538,692
San Francisco	Urban Services YMCA	22F-5037	878,653	42,631	8,993	930,277	899,2	77 31,000	930,277
San Joaquin	San Joaquin County Dept. of Aging & Community Services	22F-5038	1,001,853	44,261	10,254	1,056,368	1,025,3	31,000	1,056,368
San Luis Obispo	CAP of San Luis Obispo County, Inc.	22F-5039	305,707	35,046	3,129	343,882	312,8	31,000	343,882
San Mateo	San Mateo County Human Services Agency	22F-5040	465,921	37,167	4,768	507,856	476,8	56 31,000	507,856
Santa Barbara	Community Action Commission of Santa Barbara County	22F-5041	544,516	38,208	5,573	588,297	557,2	97 31,000	588,297
Santa Clara	Sacred Heart Community Service	22F-5042	1,454,766	50,255	14,889	1,519,910	1,488,9	10 31,000	1,519,910
Santa Cruz	Community Action Board of Santa Cruz County, Inc.	22F-5043	298,195	34,947	3,052	336,194	305,1	94 31,000	336,194
Shasta	Shasta County Community Action Agency	22F-5044	307,734	35,074	3,149	345,957	314,9	57 31,000	345,957
Sierra	SEE LASSEN COUNTY								
Siskiyou	SEE MODOC COUNTY								
Solano	Community Action Partnership of Solano, JPA	22F-5045	395,290	36,232	4,046	435,568	404,5	31,000	435,568
Sonoma	Community Action Partnership of Sonoma County	22F-5046	461,030	37,102	4,719	502,851	471,8	51 31,000	502,851
Stanislaus	Central Valley Opportunity Center, Inc.	22F-5047	787,054	41,418	8,055	836,527	805,5	27 31,000	836,527
Sutter	Sutter County Community Action Agency	22F-5048	276,561	34,661	2,831	314,053	283,0	53 31,000	314,053
Tehama	Tehama County Community Action Agency	22F-5049	293,419	34,884	3,003	331,306	300,3	31,000	331,306
Trinity	SEE GLENN COUNTY								
Tulare	Community Services & Employment Training, Inc.	22F-5050	923,427	43,222	9,451	976,100	945,1	31,000	976,100
Tuolumne	SEE AMADOR COUNTY								
Ventura	Community Action of Ventura County, Inc.	22F-5051	700,758	40,275	7,172	748,205	717,2	31,000	748,205
Yolo	County of Yolo Health and Human Services Agency	22F-5052	302,667	35,006	3,098	340,771	309,7	71 31,000	340,771
Yuba	Yuba County Community Services Commission	22F-5053	280,035	34,706	2,866	317,607	286,6	31,000	317,607
	· ·	ļ			<u> </u>				
TOTAL, all counties			49,860,301	2,271,967	510,308	52,642,576	51,030,5	76 1,612,000	52,642,576

^{*}The Second Release consists of additional funds due to an increase in the CSBG award and discretionary funds to enhance or expend direct services, agency capacity, or disaster related services.

Page 2 of 2 August 29, 2022

PROJECT BUDGETS

CAA -

CAA

Total 2022

DocuSign Envelope ID: 7D7A80F3-8B3D-4EA8-99A1-68A6CE5514ED

STATE OF CALIFORNIA - DEPARTMENT OF GENERAL SERVICES

STANDARD AGREEMENT - AMENDMENT

STD. 213A (Rev. 10/2019) CSD Rev (12/2019)

		AGREEMENT 1	NUMBER	AMENDMENT NUMBER	PURCHASING AUTHORITY NUMBER (if applicable)
		22	2F-5007	2	
1.	This Agree	ement is ent	ered into betwee	n the State Agency and	the Contractor named below
	STATE AGENO Departme		nunity Services	and Development	
	CONTRACTO	R NAME			
	Contra C	osta Emplo	yment & Huma	n Services Departmen	t/Community Services Bureau
2.	The term of		January 1, 2022	through May 31, 2023	
	Agreemen	t is:	J , ·		
3.	The maxin	num amoun	t Total	\$925,483.00	
	of this Agi	reement is:	10141	Ψ020, 100.00	
4.	The partie	s mutually a	gree to this ame	ndment as follows. All	actions noted below are by this reference made a
	part of the	Agreement	and incorporate	d herein:	
				ent payable to Contractor an increase of \$8,945.00	by the State has changed from
	All other te	erms and cond	ditions shall remai	in the same.	

Documents can be accessed at https://providers.csd.ca.gov/.

All other terms and conditions shall remain the same.

IN WITNESS WHEREOF, this Agreement has been executed by the parties hereto.

CONT	CALIFORNIA Department of General Services Use Only				
CONTRACTOR NAME (If other than an individual, state	e whether a corporatio	n, partnership, d	etc.)		
Contra Costa Employment & Human Service CONTRACTOR BUSINESS ADDRESS, CITY, STATE ZIT 40 Douglas Drive, Martinez, CA 94553		ommunity So	ervices Bureau		
PRINTED NAME OF PERSON SIGNING		TITLE			
CONTRACTOR AUTHORIZED SIGNATURE DATE SIGNED				I hereby certify that all conditions for exemption have been complied with, and	
STATE OF	CALIFORNIA			the document is exempt from the Department of General Services approval.	
CONTRACTING AGENCY NAME					
Department of Community Services and Dev	elopment				
CONTRACTING AGENCY ADDRESS	CITY	STATE	ZIP		
2389 Gateway Oaks Drive, Suite 100 Sacramento CA 95833			95833		
PRINTED NAME OF PERSON SIGNING					
Chris Vail	Chief Financial Officer				
CONTRACTING AGENCY AUTHORIZED SIGNATURE		DATE SIGN	ED	Exempt per	

Staff Recommendation for \$8,945 Discretionary Funds

2022 CalCAPA Annual Conference in San Diego - November 1-4

- \$1600 per person (includes airfare, lodging, registration fee, ground transportation and food)
- Recommendation: Send Ajit, as he is First Vice President of CalCAPA Board of Directors and it is customary for the home agency to pay for travel expenses.

Incentives for Participation for Low-Income Population in Three Public Hearings:

- Public Hearing will be used to inform the 2023 Community Assessment and subsequent 2022-2024 Community Action Plan
- Steps to Success Messenger Bags or Backpacks: Include daily calendar, journal, pens, healthy snacks, hand sanitizer, portfolio for notes and taking to interviews, printed resources, tag for bag
- 100 bags at \$73.45 each \$7,345

Summary:

Training: \$1,600.00

Incentives: \$7,345.00

Total: 60.04F.00

Total: \$8,945.00

COUNTY OF CONTRA COSTA, CALIFORNIA

Single Audit Reports

For the Year Ended June 30, 2021



COUNTY OF CONTRA COSTA, CALIFORNIA
Single Audit Reports
For the Year Ended June 30, 2021

Table of Contents

	Page
Independent Auditor's Report on Internal Control Over Financial Reporting and on	
Compliance and Other Matters Based on an Audit of Financial Statements	1
Performed in Accordance With Government Auditing Standards	1
Independent Auditor's Report on Compliance for Each Major Federal Program;	
Report on Internal Control Over Compliance; and Report on Schedule of Expenditures of	
Federal Awards Required by the Uniform Guidance; Schedule of Expenditures of Federal and	
State Awards Provided by the California Department of Aging; Schedule of Child Nutritional	
Program Revenues; and Schedules of Revenue and Expenditures Provided by the California	
Department of Community Services and Development	3
Schedule of Expenditures of Federal Awards	6
Schedule of Experiantiles of Federal Awards	0
Notes to the Schedule of Expenditures of Federal Awards	11
Schedule of Findings and Questioned Costs	14
Supplemental Schedules:	
Schedule of Expenditures of Federal and State Awards	
Provided by the California Department of Aging	17
Schedule of Child Nutritional Program Revenues	18
Schedules of Revenue and Expenditures Provided by the	
California Department of Community Services and Development	19
Corrective Action Plan	31
Summary Schedule of Prior Year Findings	33



Independent Auditor's Report on Internal Control Over Financial Reporting and on Compliance and Other Matters Based on an Audit of Financial Statements Performed in Accordance With Government Auditing Standards

To the Board of Supervisors of the County of Contra Costa Martinez, California

We have audited, in accordance with the auditing standards generally accepted in the United States of America and the standards applicable to financial audits contained in *Government Auditing Standards* issued by the Comptroller General of the United States, the financial statements of the governmental activities, the business-type activities, the aggregate discretely presented component units, each major fund, and the aggregate remaining fund information of the County of Contra Costa, California (County), as of and for the year ended June 30, 2021, and the related notes to the financial statements, which collectively comprise the County's basic financial statements, and have issued our report thereon dated February 15, 2022. Our report includes a reference to other auditors who audited the financial statements of the First 5 Contra Costa Children and Families Commission and the Housing Authority of the County of Contra Costa, as described in our report on the County's financial statements. This report does not include the results of the other auditors' testing of internal control over financial reporting or compliance and other matters that are reported on separately by those auditors.

Internal Control Over Financial Reporting

In planning and performing our audit of the financial statements, we considered the County's internal control over financial reporting (internal control) as a basis for designing audit procedures that are appropriate in the circumstances for the purpose of expressing our opinions on the financial statements, but not for the purpose of expressing an opinion on the effectiveness of the County's internal control. Accordingly, we do not express an opinion on the effectiveness of the County's internal control.

A deficiency in internal control exists when the design or operation of a control does not allow management or employees, in the normal course of performing their assigned functions, to prevent, or detect and correct, misstatements on a timely basis. A material weakness is a deficiency, or a combination of deficiencies, in internal control, such that there is a reasonable possibility that a material misstatement of the entity's financial statements will not be prevented, or detected and corrected on a timely basis. A significant deficiency is a deficiency, or a combination of deficiencies, in internal control that is less severe than a material weakness, yet important enough to merit attention by those charged with governance.

Our consideration of internal control was for the limited purpose described in the first paragraph of this section and was not designed to identify all deficiencies in internal control that might be material weaknesses or significant deficiencies and therefore, material weaknesses or significant deficiencies may exist that have not been identified. Given these limitations, during our audit we did not identify any deficiencies in internal control that we consider to be material weaknesses. We did identify a certain deficiency in internal control, described in the accompanying Schedule of Findings and Questioned Costs as Finding 2021-001 that we consider to be a significant deficiency.

Compliance and Other Matters

As part of obtaining reasonable assurance about whether the County's financial statements are free from material misstatement, we performed tests of its compliance with certain provisions of laws, regulations, contracts, and grant agreements, noncompliance with which could have a direct and material effect on the financial statements. However, providing an opinion on compliance with those provisions was not an objective of our audit, and accordingly, we do not express such an opinion. The results of our tests disclosed no instances of noncompliance or other matters that are required to be reported under *Government Auditing Standards*.

County's Response to Findings

The County's response to the findings identified in our audit is described in the in the accompanying corrective action plan. The County's responses were not subjected to the auditing procedures applied in the audit of the financial statements and, accordingly, we express no opinion on them.

Purpose of this Report

The purpose of this report is solely to describe the scope of our testing of internal control and compliance and the results of that testing, and not to provide an opinion on the effectiveness of the entity's internal control or on compliance. This report is an integral part of an audit performed in accordance with *Government Auditing Standards* in considering the entity's internal control and compliance. Accordingly, this communication is not suitable for any other purpose.

Walnut Creek, California

Macias Gini & O'Connell LAP

February 15, 2022



Independent Auditor's Report on Compliance for Each Major Federal Program;
Report on Internal Control Over Compliance; Report on Schedule of Expenditures of
Federal Awards Required by the Uniform Guidance; Schedule of Expenditures of Federal and
State Awards Provided by the California Department of Aging; Schedule of Child Nutritional
Program Revenues; and Schedules of Revenue and Expenditures Provided by the
California Department of Community Services and Development

To the Board of Supervisors of the County of Contra Costa Martinez, California

Report on Compliance for Each Major Federal Program

We have audited the County of Contra Costa, California's (County) compliance with the types of compliance requirements described in the *OMB Compliance Supplement* that could have a direct and material effect on each of the County's major federal programs for the year ended June 30, 2021. The County's major federal programs are identified in the summary of auditor's results section of the accompanying schedule of findings and questioned costs.

The County's basic financial statements include the operations of the Housing Authority of the County of Contra Costa (Housing Authority), which expended \$184,825,418 in federal awards which is not included in the County's schedule of expenditures of federal awards during the year ended June 30, 2021. Our audit, described below, did not include the operations of the Housing Authority because the Housing Authority engaged other auditors to perform an audit in accordance with Title 2 U.S. Code of Federal Regulations Part 200, *Uniform Administrative Requirements, Cost Principles, and Audit Requirements for Federal Awards* (Uniform Guidance).

Management's Responsibility

Management is responsible for compliance with federal statutes, regulations, and the terms and conditions of its federal awards applicable to its federal programs.

Auditor's Responsibility

Our responsibility is to express an opinion on compliance for each of the County's major federal programs based on our audit of the types of compliance requirements referred to above. We conducted our audit of compliance in accordance with auditing standards generally accepted in the United States of America; the standards applicable to financial audits contained in *Government Auditing Standards*, issued by the Comptroller General of the United States; and the audit requirements of the Uniform Guidance. Those standards and the Uniform Guidance require that we plan and perform the audit to obtain reasonable assurance about whether noncompliance with the types of compliance requirements referred to above that could have a direct and material effect on a major federal program occurred. An audit includes examining, on a test basis, evidence about the County's compliance with those requirements and performing such other procedures as we considered necessary in the circumstances.

We believe that our audit provides a reasonable basis for our opinion on compliance for each major federal program. However, our audit does not provide a legal determination of the County's compliance.

Opinion on Each Major Federal Program

In our opinion, the County complied, in all material respects, with the types of compliance requirements referred to above that could have a direct and material effect on each of its major federal programs for the year ended June 30, 2021.

Report on Internal Control Over Compliance

Management of the County is responsible for establishing and maintaining effective internal control over compliance with the types of compliance requirements referred to above. In planning and performing our audit of compliance, we considered the County's internal control over compliance with the types of requirements that could have a direct and material effect on each major federal program to determine the auditing procedures that are appropriate in the circumstances for the purpose of expressing an opinion on compliance for each major federal program and to test and report on internal control over compliance in accordance with the Uniform Guidance, but not for the purpose of expressing an opinion on the effectiveness of internal control over compliance. Accordingly, we do not express an opinion on the effectiveness of the County's internal control over compliance.

A deficiency in internal control over compliance exists when the design or operation of a control over compliance does not allow management or employees, in the normal course of performing their assigned functions, to prevent, or detect and correct, noncompliance with a type of compliance requirement of a federal program on a timely basis. A material weakness in internal control over compliance is a deficiency, or a combination of deficiencies, in internal control over compliance, such that there is a reasonable possibility that material noncompliance with a type of compliance requirement of a federal program will not be prevented, or detected and corrected, on a timely basis. A significant deficiency in internal control over compliance is a deficiency, or a combination of deficiencies, in internal control over compliance with a type of compliance requirement of a federal program that is less severe than a material weakness in internal control over compliance, yet important enough to merit attention by those charged with governance.

Our consideration of internal control over compliance was for the limited purpose described in the first paragraph of this section and was not designed to identify all deficiencies in internal control over compliance that might be material weaknesses or significant deficiencies. We did not identify any deficiencies in internal control over compliance that we consider to be material weaknesses. However, material weaknesses may exist that have not been identified.

The purpose of this report on internal control over compliance is solely to describe the scope of our testing of internal control over compliance and the results of that testing based on the requirements of the Uniform Guidance. Accordingly, this report is not suitable for any other purpose.

Report on Schedule of Expenditures of Federal Awards Required by the Uniform Guidance; Schedule of Expenditures of Federal and State Awards Provided by the California Department of Aging; Schedule of Child Nutritional Program Revenues; and Schedules of Revenue and Expenditures Provided by the California Department of Community Services and Development

We have audited the financial statements of the governmental activities, the business-type activities, the aggregate discretely presented component units, each major fund, and the aggregate remaining fund information of the County as of and for the year ended June 30, 2021, and the related notes to the financial statements, which collectively comprise the County's basic financial statements. We issued our report thereon dated February 15, 2022, which contained unmodified opinions on those financial statements. Our audit was conducted for the purpose of forming opinions on the financial statements that collectively comprise the basic financial statements. The accompanying schedule of expenditures of federal awards,

schedule of expenditures of federal and state awards provided by the California Department of Aging, schedule of child nutritional program revenues, and schedules of revenue and expenditures provided by the California Department of Community Services and Development (collectively, Supplemental Schedules), as listed in the table of contents, are presented for the purposes of additional analysis as required by the Uniform Guidance and the State of California, respectively, and are not a required part of the basic financial statements. Such information is the responsibility of management and was derived from and relates directly to the underlying accounting and other records used to prepare the basic financial statements. The information has been subjected to the auditing procedures applied in the audit of the financial statements and certain additional procedures, including comparing and reconciling such information directly to the underlying accounting and other records used to prepare the basic financial statements or to the basic financial statements themselves, and other additional procedures in accordance with auditing standards generally accepted in the United States of America. In our opinion, the Supplemental Schedules are fairly stated in all material respects in relation to the basic financial statements as a whole.

Macias Gini & O'Connell AP
Walnut Creek, California
September 19, 2022

Federal Grantor/ Pass-Through Entity/ Federal Program Title	Assistance Listing (AL) Number	Grant Identifying Number	Federal Expenditures	Amount Passed to Subrecipients
U.S. Department of Agriculture				
Supplemental Nutrition Assistance Program Cluster:				
Passed through State of California Department of Public Health				
Supplemental Nutrition Assistance Program	10,551	16-10165	\$ 1,004,746	\$ 290,635
Supplemental Nutrition Assistance Program	10,551	18-10551 Subtotal	38,066 1,042,812	290,635
Passed through State of California Department of Aging	10.561	GD 0001 05		
State Administrative Matching Grants for the Supplemental Nutrition Assistance Program State Administrative Matching Grants for the Supplemental Nutrition Assistance Program	10,561 10,561	SP-2021-07 CF-1920-07	59,339 1,641	57,224
out the state of t	10,501	Subtotal	60,980	57,224
Passed through State of California Department of Social Services		CD1 20/21 12		
State Administrative Matching Grants for the Supplemental Nutrition Assistance Program	10.561	CFL 20/21-12, CFET CFL 20/21-40	21,242,234	
Passed through State of California Department of Education		Cluster Subtotal	22,346,026	347,859
Child Nutrition Cluster:				
National School Lunch Program	10,555	N/A	150,127	-
Child and Adult Care Food Program	10.558	07-1195-1J	262,261	
Passed through State of California Department of Public Health WIC Special Supplemental Nutrition Program for Women, Infants, and Children	10.557	19-10143 A01,A02	4,649,635	
Passed through State of California Department of Food and Agriculture	10,557	101101101100	4,042,033	
Plant and Animal Disease, Pest Control, and Animal Care	10.025	AP20PPQFO000C010	68,861	_
Plant and Animal Disease, Pest Control, and Animal Care	10.025	AP19PPQFO000C546	16,666	-
Plant and Animal Disease, Pest Control, and Animal Care	10.025	AP19PPPQFO000C448	44,421	-
COVID-19 Plant and Animal Disease, Pest Control, and Animal Care	10.025	AP19PPQFO000C447, AP19PPQFO000C390 AP19PPOFO000C390.	505,653	-
COVID-19 Plant and Animal Disease, Pest Control, and Animal Care	10.025	AP20PPQFO000C460	292,347	_
COVID-19 Plant and Animal Disease, Pest Control, and Animal Care	10.025	AP21PPQFO000C001 AP20PPQFO000C368,	268,338	•
COVID-19 Plant and Animal Disease, Pest Control, and Animal Care	10.025	AP20PPQFO000C001 Subtotal	11,606 1,207,892	
Total U.S. Department of Agriculture			28,615,941	347,859
Community Development Block Grants / Entitlement Grants COVID-19 Community Development Block Grants / Entitlement Grants	14.218 14.218	B-17-UC-06002, B-18-UC- 06002, B-19-UC-06002, B-20- UC-060002, B-21-UC-060002 B-20-UW-060002	3,030,178 4,379,730	1,804,816 4,210,144
•		Cluster Subtotal	7,409,908	6,014,960
Emergency Solutions Grant Program	14.231	E-20-UC-060002	333,242	255,472
COVID-19 Emergency Solutions Grant Program	14.231	E-20-UW-060002	99,729	
Hama Investment Declarachies Drawson	14 220	Subtotal	432,971	255,472
Home Investment Partnerships Program Passed through State of California	14.239	M-20-DC-060231	2,741,582	•
Emergency Solutions Grant Program	14,231	19-ESG-13114	158,888	158,888
Passed through City of Oakland Housing Opportunities for Persons with AIDS	14.241	CA-H2-0F001	155,087	20.000
Total U.S. Department of Housing and Urban Development	17,473	C/4-112-01 001	10,898,436	30,000 6,459,320
J.S. Department of Justice		=		
Direct Program(s)				
COVID-19 Coronavirus Emergency Supplemental Funding Program	16.034	2020-VD-BX-1048	16,579	-
Services for Trafficking Victims	16.320	2018-VT-BX-K038	176,903	127,360
Services for Trafficking Victims	16.320	2018-VT-BX-K090 Subtotal	162,836 339,739	127,360
Enhanced Training and Services to End Violence and Abuse of Women Later in Life	16.528	N/A	7,022	3,991
Grants to Encourage Arrest Policies and Enforcement of Protection Orders Program	16.590	2015-WE-AX-0014	345,898	253,636
Grants to Encourage Arrest Policies and Enforcement of Protection Orders Program	16.590	2016-HI-AX-K003	465,560	340,870
DNA De data Bulantia December		Subtotal _	811,458	594,506
DNA Backlog Reduction Program DNA Backlog Reduction Program	16.741 16.741	2018-DN-BX-0091 2019-DN-BX-0084	41,293 108,559	-
And Andreas Medical at a section	10,741	Subtotal	149,852	
Edward Byrne Memorial Justice Assistance Grant Program	16.738	2017-DJ-BX-0936	45,920	7,111
Edward Byrne Memorial Justice Assistance Grant Program				
Levale Dy nie Memoria visite Pasistate Grant Hogian	16.738	2018-DJ-BX-0119	34,311	31,345
Levale By the Methodia state of Assistance Grant Foggan	16.738			

Federal Grantor/ Pass-Through Entity/ Federal Program Title	Assistance Listing (AL) Number	Grant Identifying Number	Federal Expenditures	Amount Passed to Subrecipients
U.S. Department of Justice (Continued)	(,	Grant Accountying (Validation)		- Capite Capitality
Passed through State of California Office of Emergency Services Crime Victim Assistance	16,575	VW19380070	\$ 371,222	\$ -
Crime Victim Assistance	16,575	XE19 02 0070 18VOCA	140,004	-
Crime Victim Assistance	16,575	XE20 03 0070 18VOCA	35,900	_
COVID-19 Crime Victim Assistance	16.575	XC19 02 0070 18VOCA	210,565	15,575
Crime Victim Assistance	16.575	XC 20 03 0070 18VOCA	76,163	76,163
Crime Victim Assistance	16.575	VW20390070	966,484	-
Crime Victim Assistance	16.575	HA19020070	77,579	
Crime Victim Assistance	16.575	UV19040070	79,857	-
Crime Victim Assistance	16.575	UV20050070	104,112	-
Crime Victim Assistance	16.575	HA20030070	76,101	
		Subtotal	2,137,987	91,738
Edward Byrne Memorial Justice Assistance Grant Program	16.738	BSCC 614-19	790,554	205,206
Edward Byrne Memorial Justice Assistance Grant Program	16.738	N/A	27,828	26,503
		Subtotal	818,382	231,709
Paul Coverdell Forensic Sciences Improvement Grant Program	16.742	CQ19150070	72,335	
Total U.S. Department of Justice			4,485,190	1,087,760
U.S. Department of Labor				8
Passed through State of California Employment Development Department COVID-19 WIOA National Dislocated Worker Grants/WIA National Emergency Grants	17.277	AA011003	252,823	-
Workforce Innovation and Opportunity Act (WIOA) Cluster:				
WIOA Adult Program	17.258	AA111003	1,380,078	377,166
WIOA Adult Program	17.258	AA011003	553,831	411,324
WIOA Adult Program	17,258	K9110004	92,639	411,324
	-1772-	Subtotal	2,026,548	788,490
WIOA Youth Activities	17.259	AA111003		
WIOA Youth Activities	17,259	AA011003	922,147 578,543	397,491
WION I VALL MORNING	17,239	Subtotal	1,500,690	274,210 671,701
WEGGET A 137 L F. LO.	1.7.800			
WIOA Dislocated Worker Formula Grants	17.278	AA111003	1,033,284	107,771
WIOA Dislocated Worker Formula Grants COVID-19 WIOA Dislocated Worker Formula Grants	17.278 17.278	AA011003 AA011003	1,118,431	385,334
COVID-17 WIOA Distocated Worker Politicia Grants	17.276	Subtotal	845,364 2,997,079	575,217 1,068,322
		Cluster Subtotal	6,524,317	2,528,513
Total U.S. Department of Labor				
AND			6,777,140	2,528,513
U.S. Department of Transportation				
Direct Program(s)		100 00		
COVID-19 Airport Improvement Program	20.106	AIP-06-0050-24	178,432	-
Airport Improvement Program	20.106	AIP 3-06-0050-030-2021	145,359	-
Airport Improvement Program	20.106 20.106	AIP 3-06-0050-025-2019	4,419,783	-
COVID-19 Airport Improvement Program COVID-19 Airport Improvement Program	20.106	AIP 3-06-0050-029-2021 AIP 3-06-0008-017-2021	57,000	-
COVID-19 Airport Improvement Program	20.106	AIP-06-0050-26	13,000 105,587	-
O The François improvement rogani	20.100	Subtotal	4,919,161	
Passed through State of California Department of Transportation				
Highway Planning and Construction Cluster:	****	17070		
Highway Planning and Construction	20.205	HSIPL-5928 (130)	1,469	-
Highway Planning and Construction	20.205	HSIP-5928 (145)	1,054,762	-
Highway Planning and Construction	20.205	BRLS-5928 (125)	211,242	-
Highway Planning and Construction	20.205	HSIP-5928 (155)	114,938	-
Highway Planning and Construction Highway Planning and Construction	20.205	BPMP-5928 (155) BRLS-5928 (128)	145,198	-
Highway Planning and Construction	20.205	ATPL-5928 (136)	652,100 1,523,834	888
Highway Planning and Construction	20,205	ATPL-5928 (147)	5,849	
Highway Planning and Construction	20,205	HSIPL-5928 (140)	110,241	
Highway Planning and Construction	20.205	STPL-5928 (148)	36,236	
Highway Planning and Construction	20,205	HSIPL-5928 (143)	29,640	-
Highway Planning and Construction	20,205	HSIPL-5928 (142)	26,007	-
Highway Planning and Construction	20.205	ATPL-5928 (151)	132,514	-
Highway Planning and Construction	20,205	HSIPL-5928 (144)	187,301	-
Highway Planning and Construction	20.205	BRLS-5928 (104)	320,767	-
Highway Planning and Construction	20,205	CMLNI-5928 (153)	4,858	-
Highway Planning and Construction	20.205	ER-32LO (517)	43,954	
		Cluster Subtotal	4,600,910	
Passed through State of California Office of Traffic Safety				
Minimum Penalties for Repeat Offenders for Driving While Intoxicated	20.608	AL20011	79,469	-
Minimum Penalties for Repeat Offenders for Driving While Intoxicated	20.608	AL21001	283,966	-
		Subtotal	363,435	-
Highway Safety Cluster:				
National Priority Safety Programs	20.616	N/A	387,311	-
National Priority Safety Programs	20.616	OP20008, OP21003	39,570	
* *		Cluster Subtotal	426,881	
Total U.S. Department of Transportation			10,310,387	
com one aspectation of a maporation			10,010,00/	<u>-</u>

Federal Grantor/ Pass-Through Entity/ Federal Program Title	Assistance Listing (AL) Number	Grant Identifying Number	Federal Expenditures	Amount Passed to Subrecipients
U.S. Department of Treasury				
Direct Program(s) Equitable Sharing COVID-19 Coronavirus Refief Fund	21.016 21.019	N/A N/A	\$ 5 113,711,426	\$ -
Passed through State of California Department of Finance COVID-19 Coronavirus Relief Fund	21.019	N/A	26,546,260	_
Passed through State of California Department of Housing and Community Development COVID-19 Emergency Rental Assistance Program	21.023	20-ERAP-004	45,000	
Total U.S. Department of Treasury			140,302,691	
Environmental Protection Agency				
<u>Direct Program(s)</u> The San Francisco Bay Water Quality Improvement Fund Total Environmental Protection Agency	66.126	N/A	357,551 357,551	
U.S. Department of Energy				
Passed through State of California Department of Community Services and Development Weathenzation Assistance for Low-Income Persons Total U.S. Department of Energy	81.042	20C-6004	104,788	
Total C.S. Department of Energy			104,788	
U.S. Department of Education Passed through State of California Department of Rehabilitation Rehabilitation Services - Vocational Rehabilitation Grants to States Total Department of Education	84.126	31446	912,139 912,139	
U.S. Department of Health and Human Services				
<u>Direct Program(s)</u> Health Center Program Cluster:				
Health Center Program (Community Health Centers, Migrant Health Centers, Health Care for the Homeless, and Public Housing Primary Care) Health Center Program (Community Health Centers, Migrant Health Centers, Health Care	93.224	H80CS0050-19-04	2,555,816	-
for the Homeless, and Public Housing Primary Care) COVID-19 Health Center Program (Community Health Centers, Migrant Health Centers,	93.224	H80CS0050-20-02	1,832,537	
Health Care for the Homeless, and Public Housing Primary Care) COVID-19 Health Center Program (Community Health Centers, Migrant Health Centers,	93.224	1H8FCS41183-01-00	41,824	8
Health Care for the Homeless, and Public Housing Primary Care) COVID-19 Health Center Program (Community Health Centers, Migrant Health Centers,	93,224	H8DC\$35572-01-01	561,450	***
Health Care for the Homeless, and Public Housing Primary Care)	93.224	H8CCS34226 Subtotal	69,035 5,060,662	<u>-</u>
COVID-19 Grants for New and Expanded Services Under the Health Center Program	93.527	H8ECS38713-01-01 Cluster Subtotal	411,499 5,472,161	
COVID-19 Provider Relief Fund and American Rescue Plan (ARP) Rural Distribution	93.498	N/A	25,120,009	
Grants to Provide Outpatient Early Intervention Services with Respect to HIV Disease Grants to Provide Outpatient Early Intervention Services with Respect to HIV Disease	93.918 93.918	N/A 20H7CHA37327C3 Subtotal	353,935 86,102 440,037	63,917 5,690
Flead Start Cluster:	02.600	8		69,607
Head Start Passed through California Health Advocates	93,600	N/A	24,314,732	6,394,839
Special Programs for the Aging - Title IV - and Title II - Discretionary Projects Passed through State of California Department of Aging	93.048	90MPPG0019-03-00	5,000	-
Aging Cluster: Special Programs for the Aging - Title VII, Chapter 3 - Programs for Prevention of Elder				
Abuse, Neglect, and Exploitation	93.041	AP-2021-07	14,257	14,140
Special Programs for the Aging - Title VII, Chapter 2 - Long Term Care Ombudsman Services for Older Individuals	93,042	AP-2021-07	57,635	56,395
Special Programs for the Aging - Title III, Part D - Disease Prevention and Health Promotion Services	93.043	AP-2021-07	78,327	25,450
Special Programs for the Aging - Title III, Part B - Grants for Supportive Services and Senior Centers	93,044	AP-2021-07	1,248,806	523,744
COVID-19 Special Programs for the Aging - Title III, Part B - Grants for Supportive Services and Senior Centers	93,044	CARES-07 Subtotal	269,065 1,517,871	212,894 736,638
Special Programs for the Aging - Title III, Part C - Nutrition Services	93.045	FFCRA-07	677,138	730,038
Special Programs for the Aging - Title III, Part C - Nutrition Services COVID-19 Special Programs for the Aging - Title III, Part C - Nutrition Services	93.045 93.045	AP-2021-07 CARES-07	1,931,597 773,012	510,772
National Provide Commission Commi	05.555	Subtotal	3,381,747	510,772
National Family Caregiver Support, Title III, Part E COVID-19 National Family Caregiver Support, Title III, Part E	93,052 93,052	AP-2021-07 CARES-07 Subtotal	522,696 139,992 662,688	522,696 135,871 658,567
Nutrition Services Incentive Program	93.053	AP-2021-07 Cluster Subtotal	437,122	
COVID-19 Medicare Enrollment Assistance Program	93.071	MI-2021-07	6,149,647 60,694	2,001,962
State Health Insurance Assistance Program	93.324	HI-2021-07	108,748	-

Federal Grantor/ Pass-Through Entity/ Federal Program Title	Assistance Listing (AL) Number	Grant Identifying Number	Federal Expenditures	Amount Passed to Subrecipients	
U.S. Department of Health and Human Services (Continued)	**		1,92		
Passed through California Health and Human Services COVID-19 Strengthening Public Health Systems and Services through National Partnerships to Improve and Protect the Nation's Health	93.421	28-932	\$ 100,000	\$ -	
Passed through State of California Department of Social Services Guardianship Assistance	93,090	N/A	1,589,381		
Adoption and Legal Guardianship Incentive Payments	93.603	CFL 20/21-93	218,960	-	
Stephanie Tubbs Jones Child Welfare Services Program Foster Care - Title IV-E	93,645 93,658	CFL 20/21-32 CFL 20/21-50	549,288 120,610	•	
Foster Care - Title IV-E	93.658	CFL 11/12-18	7,606,244	50,499	
Foster Care - Title IV-E	93,658	CFL 11/12-18, CFL 20/21-32	539,658	76,350	
Foster Care - Title IV-E Foster Care - Title IV-E	93.658 93,658	N/A CFL 20/21-14	7,467,649 401.245	-	
Foster Care - Title IV-E	93.658	CFL 20/21-59	82,388		
Adoption Assistance	93.659	Subtotal N/A	16,217,794 11,358,855	126,849	
•				_	
Social Services Block Grant Social Services Block Grant	93,667 93,667	N/A CFL 20/21-32	3,110,621 1,466,868		
		Subtotal	4,577,489		
Community-Based Child Abuse Prevention Grants	93,590	N/A	61,685	-	
John H. Chafee Foster Care Program for Successful Transition to Adulthood MaryLee Allen Promoting Safe and Stable Families Program	93.674 93.556	CFL 11/12-18; CFL 20/21-108 CFL 20/21-19, CFL 20/21-39	299,914 598,502	459,171	
Temporary Assistance for Needy Families	93,558	N/A	36,467,768	1,110,336	
Temporary Assistance for Needy Families	93.558	19-890-06	78,044	1,110,330	
Temporary Assistance for Needy Families	93.558	CFL 20/21-32	4,697,688		
		Subtotal	41,243,500	1,110,336	
Refugee and Entrant Assistance - State Administered Programs Refugee and Entrant Assistance - State Administered Programs	93,566 93,566	N/A 20-07-90899-00	96,168		
Kerugee and Entrant Assistance - State Administered Frograms	93,300	Subtotal	43,300 139,468	<u>:</u>	
Medicaid Cluster:					
COVID-19 Medical Assistance Program	93.778	CFL 20/21-24 CFL 20/21-24	1,115	-	
Medical Assistance Program Medical Assistance Program	93.778 93.778	CFL 20/21-25,-82	1,111,744 9,620.022		
		Subtotal	10,732,881		
Passed through California Department of Health Care Services Projects for Assistance in Transition from Homelessness (PATH)	93.150	1X06SM083731-01 15-10053 A02 (Core)	143,792	143,792	
HIV Care Formula Grants	93.917	18-10866 A01 (Supplemental)	658,546	1,884	
HIV Prevention Activities - Health Department Based	93.940	15-10939	435,164	901	
National Bioterrorism Hospital Preparedness Program National Bioterrorism Hospital Preparedness Program	93,889 93,889	14-10498 U3REP200652	316,842 8,217	-	
COVID-19 National Bioterrorism Hospital Preparedness Program	93.889	U3REP200652	8,217	<u> </u>	
Partition of the court of the c		Subtotal	333,276	<u>_</u>	
Passed through State of California Department of Child Support Services Child Support Enforcement	93.563	2001CACSES	12,106,972	-	
Passed through State of California Department of Community Services and Development Low-Income Home Energy Assistance	93,568	20B-2005 (WX)	506,329	_	
Low-Income Home Energy Assistance	93.568	20B-2005 (EHA 16)	363,420	-	
COVID-19 Low-Income Home Energy Assistance	93.568	20U-2554 CARES (EHA16)	201,360	-	
Low-Income Home Energy Assistance Low-Income Home Energy Assistance	93,568 93,568	21B-5005 (WX) 21B-5005 (EHA16)	529,846 245,110	-	
AND INVESTIGATION AND ADDRESS OF THE PROPERTY	70.000	Subtotal	1,846,065	<u> </u>	
Community Services Block Grant	93,569	20F-3007	524,815	294,375	
COVID-19 Community Services Block Grant	93,569	20F-3646	212,621	142,820	
Community Services Block Grant Community Services Block Grant	93.569 93.569	20F-3007 Discretionary 21F-4007	32,000 168,612	32,000 23,480	
		Subtotal	938,048	492,675	
Passed through State of California Department of Education - Child Development Program CCDF Program Cluster:					
Child Care and Development Block Grant	93.575	CAPP0010	2,278,268	-	
Child Care and Development Block Grant	93,575	CAPP9010	2,586,047	-	
Child Care and Development Block Grant	93,575	CCTR0025 Subtotal	380,145 5,244,460	:	
Child Care Mandatory and Matching Funds of the Child Care and Development Fund	93.596	CAPPOOLO	664,758	•	
Child Care Mandatory and Matching Funds of the Child Care and Development Fund	93,596	CAPP9010	511,842		
Child Care Mandatory and Matching Funds of the Child Care and Development Fund	93.596	CCTR0025	831,287		
		Subtotal Cluster Subtotal	2,007,887 7,252,347	<u> </u>	
Passed through State of California Department of Public Health	•	Janes Saston	, yaranga e i		
Public Health Emergency Preparedness COVID-19 Public Health Emergency Reponses: Cooperative Agreement for Emergency	93.069	14-10498 A04	984,977	-	
Response: Public Health Crisis Response	93,354	COVID-19-08	1,248,625	-	
Project Grants and Cooperative Agreements for Tuberculosis Control Programs	93.116	1907BASE00	163,836	441	
Disabilities Prevention	93.184	29-338-26	368,731	3,997	

Federal Grantor/ Pass-Through Entity/ Federal Program Title	Assistance Listing (AL) Number	Grant Identifying Number	Federal Expenditures	Amount Passed to Subrecipients
U.S. Department of Health and Human Services (Continued)				
Passed through State of California Department of Public Health (Continued)				
Childhood Lead Poisoning Prevention Projects - State and Local Childhood Lead Poisoning	3		-	
Prevention and Surveillance of Blood Lead Levels in Children	93.197	17-10220	\$ 75,179	\$ -
COVID-19 Immunization Cooperative Agreements	93.268	17-10316-A01	66,968	-
Immunization Cooperative Agreements	93.268	17-10316-A02	174,919	-
COVID-19 Immunization Cooperative Agreements	93.268	17-10316-A02 Subtotal	113,551 355,438	
COVID-19 Epidemiology and Laboratory Capacity for Infectious Diseases (ELC)	93.323	COVID-19 ELC66	5,615,933	-
COVID-19 Epidemiology and Laboratory Capacity for Infectious Diseases (ELC) COVID-19 Epidemiology and Laboratory Capacity for Infectious Diseases (ELC)	93,323 93,323	COVID-19 ELC08 COVID-19-0811	3,049,579 123,736	-
COVID-17 Epitedinology and East-rainly Capacity for Intections Diseases (ESC)	93.323	Subtotal	8,789,248	
Affordable Care Act (ACA) Maternal. Infant. and Early Childhood Home Visiting Program	93.505	15-10155	905,652	3,000
	75.505	13-10133	303,032	3,000
Medical Cluster: Medical Assistance Program	93,778	29-338-26	41.004	
Medical Assistance Program	93.778	CFL 11/12-18	41,284 4,356,748	-
Medical Assistance Program	93.778	N/A	30,762,860	
Medical Assistance Program	93.778	CFL 19/20-91	6,069,034	
Medical Assistance Program	93.778	AGMT 202007	895,610	9,734
		Subtotal	42,125,536	9,734
COVID-19 Hospital Preparedness Program (HPP) Ebola Preparedness and Response				
Activities	93.817	COVID 19-0802	165,079	_
	,,,,,,,,,,,,,,,,,,,,,,,,,,,,,,,,,,,,,,,	3311213	100,075	
Passed through Heluna Health COVID-19 Epidemiology and Laboratory Capacity for Infectious Diseases (ELC)	02 222	CM150CK000520 01 10	145 022	
COVID-19 Epidemiology and Laboratory Capacity for Infectious Diseases (ELC)	93,323 93,323	6NU50CK000539-01-10 6NU50CK000539-01-08	145,833 50,456	
COVID-17 Epidemiology and bacotalory Capacity for infectious Diseases (EBC)	93.323	Subtotal	196,289	
December of the second of the		Shoroni	150,205	·
Passed through County of Alameda HIV Emergency Relief Project Grants	93.914	Master 8697	1.026.024	100.005
COVID-19 HIV Emergency Relief Project Grants	93.914	15-10939	1,926,024 59,178	199,805 13,811
COVID-17 III V Estat Barrey Review 1 Toplet Charles	25.214	Subtotal	1,985,202	213,616
Providence in Public Florida Francisco Profession Tra			1,7-50,2-52	210,010
Passed through Public Health Foundation Enterprise Inc. Antimicrobial Resistance Surveillance in Retail Food Specimens	93,876	5U01FD005796-04	9,950	9,950
AND THE RESIDENCE OF THE PARTY	25.670	30011 2003730-04	3,550	3,550
Passed through State of California Department of Health Care Services	22.052	170073 4000500 A1		
Block Grants for Community Mental Health Services	93,958	1B09\$M082588-01	2,746,966	913,603
Passed through State of California Department of Alcohol and Drug Programs				
Block Grants for Prevention and Treatment of Substance Abuse	93,959	N/A	6,033,426	4,702,713
Passed through State of California Department of Public Health				
Maternal and Child Health Services Block Grant to the States	93.994	AGMT 202007	360,536	
Total U.S. Department of Health and Human Services			239,587,625	16,659,070
U.S. Department of Homeland Security				
Direct Program(s)	00.044	170 T		
Assistance to Firefighters Grant	97.044	AFG EMW 2020-FG-02290	83,138	-
Port Security Grant Program	97.056	N/A	13,937	-
Staffing for Adequate Fire and Emergency Response (SAFER)	97.083	SAFER EMW 2017-FH-00353	979,379	
Staffing for Adequate Fire and Emergency Response (SAFER)	97,083	SAFER EMW 2018-FH-00299	540,741	_
	- 1,7.12	Subtotal	1,520,120	
Passed through State of California Natural Resources				
Boating Safety Financial Assistance	97,012	N/A	3,192	
ENTER PARTY NAME OF THE PARTY	37,012	44/43	3,152	-
Passed through State of California Office of Emergency Services	0.00.6	D		
COVID-19 Disaster Grants - Public Assistance (Presidentially Declared Disasters)	97.036	PA-09-CA-4482-PW-00591	144,795	-
COVID-19 Disaster Grants - Public Assistance (Presidentially Declared Disasters) COVID-19 Disaster Grants - Public Assistance (Presidentially Declared Disasters)	97.036 97.036	PA-09-CA-4482-PW-00602 PA-09-CA-4482-PW-00609	276,467	•
COVID-19 Disaster Grants - Public Assistance (Presidentially Declared Disasters)	97.036	PA-09-CA-4482-PW-00607	384,174 417,331	-
COVID-19 Disaster Grants - Public Assistance (Presidentially Declared Disasters)	97.036	PA-09-CA-4482-PW-00791	2,006,732	•
,	31.000	Subtotal	3,229,499	
Possesson Management Berferman County	07.049			10.000
Emergency Management Performance Grants Emergency Management Performance Grants	97.042	2019-0003 2020-0006	124,425	18,000
Emorgency Management renormance Grants	97.042	Subtotal	101,555 225,980	18,000
The state of the s	an o			10,010
Homeland Security Grant Program	97.067	2017-0083	261,801	-
Homeland Security Grant Program Homeland Security Grant Program	97.067	2018-0054	155,892	70.600
	97,067	2019-0035	707,044	79,600
Passed through City and County of San Francisco	OF 0			
Homeland Security Grant Program	97.067	2019-0035	33,714	
		Subtotal	1,158,451	79,600
Fotal U.S. Department of Homeland Security		25	6,234,317	97,600
Total Expenditures of Federal Awards			\$ 448,586,205	\$ 27,180,122

COUNTY OF CONTRA COSTA, CALIFORNIA

Notes to the Schedule of Expenditures of Federal Awards For the Year Ended June 30, 2021

1. REPORTING ENTITY

The financial reporting entity, as defined by the Governmental Accounting Standards Board (GASB), consists of the primary government, which is the County of Contra Costa, California (County), organizations for which the primary government is financially accountable, and other organizations for which the nature and significance of their relationship with the primary government are such that exclusion would cause the reporting entity's financial statements to be misleading or incomplete.

2. SUMMARY OF SIGNIFICANT ACCOUNTING POLICIES

A. Basis of Accounting

Funds received under the various grant programs have been recorded within the general fund, special revenue funds, capital projects fund, and enterprise funds of the County. The County utilizes the modified accrual method of accounting for the general fund, special revenue funds, and capital projects fund and full accrual basis of accounting for the enterprise funds.

The accompanying schedule of expenditures of federal awards (SEFA) is presented in accordance with the requirements of Title 2 U.S. Code of Federal Regulations Part 200, *Uniform Administrative Requirements, Cost Principles, and Audit Requirements for Federal Awards* (Uniform Guidance). Therefore, some amounts presented in the SEFA may differ from amounts presented in, or used in, the preparation of the County's basic financial statements.

B. Schedule of Expenditures of Federal Awards

The accompanying SEFA presents the activity of all federal financial assistance programs of the County, except for the awards related to the County of Contra Costa Housing Authority (Housing Authority) that conducted a separate single audit in accordance with the Uniform Guidance. Federal financial assistance received directly from federal agencies, as well as any federal financial assistance passed through the State of California and other agencies, is included in the SEFA. The SEFA was prepared from only the accounts of various grant programs and therefore does not present the financial position, change in fund balance/net position, or results of operations of the County.

The SEFA also includes the grant identifying number as provided by the federal or pass-through grantors. If no such number was provided, the County denotes "N/A" on the SEFA.

C. Loan Programs

The County has provided loans under several U.S. Department of Housing and Urban Development programs. These loans are made to carry out activities for affordable housing and economic development. The programs are administered both internally and by servicing and trust arrangements with financial institutions to collect loan repayments. The funds will be returned to the County programs upon repayment of the principal and interest and will be recorded as program income at that time. Loans extended under the Community Development Block Grants/Entitlement Grants (CDBG) and the Home Investment Partnerships Program (HOME) by the County are not considered loans as described in 2 CFR section 200.502(b) Loans and Loan Guarantees (Loans).

COUNTY OF CONTRA COSTA, CALIFORNIA

Notes to the Schedule of Expenditures of Federal Awards (Continued)
For the Year Ended June 30, 2021

2. SUMMARY OF SIGNIFICANT ACCOUNTING POLICIES (Continued)

D. Other Cluster Designated by the State of California

The SEFA includes the State-designated Aging Cluster, which is different than Part 5 of the 2020 OMB Compliance Supplement, as permitted by the Uniform Guidance in 2 CFR 200.1. The State-designated Aging Cluster includes Assistance Listing numbers 93.041, 93.042, 93.043, 93.044, 93.045, 93.052, and 93.053.

3. SUMMARY OF FEDERAL EXPENDITURES OF THE HOUSING AUTHORITY

The Housing Authority's federal expenditures are excluded from the accompanying SEFA because they are separately audited by other auditors. Expenditures of federal awards of the Housing Authority for the fiscal year ended March 31, 2021, were as follows:

Federal Grantor	Assistance Listing Number	Through to recipients	Federal Expenditures		
Department of Housing and Urban Develop	ment (HUD):				
Housing Choice Voucher Program COVID-19 - CARES Act	14.871	\$ -	\$	159,811,157	
Administrative Fee Allocation	14.871	_		4,026,124	
Supplemental HCV HAP	14.871	-		3,664,138	
Mainstream Voucher Program	14.879	-		1,184,646	
COVID-19 - CARES Act					
Administrative Fee Allocation	14.879	-		16,729	
Subtotal Housing Voucher Cluster				168,702,794	
Continuum of Care Program	14.267	194,911		6,708,386	
Public and Indian Housing COVID-19 - CARES Act	14.850	-		5,261,864	
Supplemental Operating Funds	14.850	-		808,551	
Subtotal Public Housing				6,070,415	
Public Housing - Capital Fund Program	14.872	-		3,219,311	
Family Self Sufficiency Program	14.896			124,512	
Total expenditures of federal awards		\$ 194,911	\$	184,825,418	

4. INDIRECT COSTS

The County did not elect to use the 10% de minimis cost rate as covered in 2 CFR section 200.414 Indirect (F&A) Costs.

5. PROGRAM TOTALS

The following table summarizes programs funded by various sources or grants whose totals are not shown on the SEFA.

	Assistance		
	Listing		Federal
Federal Grantor/ Pass-Through Entity/ Federal Program Title	Number		Expenditures
State Administrative Matching Grants for the Supplemental Nutrition Assistan	ce Program (S	SNAP)	
Passed through State of California Department of Aging	10.561	\$	60,980
Passed through State of California Department of Social Services	10.561		21,242,234
Total State Administrative Matching Grants for the SNAP		\$	21,303,214
Emergency Solutions Grant Program			
Direct from U.S. Department of Housing and Urban Development	14.231	\$	333,242
Direct from U.S. Department of Housing and Urban Development (COVID-19)	14.231		99,729
Passed through State of California	14.231		158,888
Total Emergency Solutions Grant Program		\$	591,859
Edward Byrne Memorial Justice Assistance Grant Program			
Direct from U.S. Department of Justice	16.738	\$	80,231
Passed through State of California Office of Emergency Services	16.738	•	818,382
Total Edward Byrne Memorial Justice Assistance Grant Program	10.750	\$	898,613
COVID-19 Coronavirus Relief Fund			
Direct from U.S. Department of Treasury	21.019	\$	113,711,426
Passed through State of California Department of Finance	21.019		26,546,260
Total COVID-19 Coronavirus Relief Fund		\$	140,257,686
COVID-19 Epidemiology and Laboratory Capacity for Infectious Diseases (ELC))		
Passed through State of California Department Public Health	93,323	\$	8,789,248
Passed through Heluna Health	93.323	,	196,289
Total COVID-19 ELC	> 0.02	\$	8,985,537
Medicaid Cluster		Caracter de	
Medical Assistance Program:			
Passed through State of California Department of Social Services	93.778	\$	10,731,766
Passed through State of California Department of Social Services (COVID-19)	93.778	Ψ	1,115
Passed through State of California Department of Public Health	93.778		42,125,536
Total Medical Assistance Program	73.110	\$	52,858,417
2 Order 2 120 order 2 200 000 000 000 V A A V BA VALLA		-	

COUNTY OF CONTRA COSTA, CALIFORNIA Schedule of Findings and Questioned Costs For the Year Ended June 30, 2021

Section I Summary of Audit Results

•	Туре	of auditor's report issued on whether the financial nents audited were prepared in accordance with GAAP:	Unmodified
ē.	.,,,,,,,,,,,,,,,,,,,,,,,,,,,,,,,,,,,,,,	f- F	
]	Intern	al control over financial reporting:	
•		faterial weakness(es) identified?	No
•		ignificant deficiency(ies) identified that are	1
	n	ot considered to be material weaknesses?	Yes
1	Nonc	ompliance material to financial statements noted?	No
Federal .	Awar	ds:	
I	ntern	al control over major programs:	
•	· M	laterial weakness(es) identified?	No
•		gnificant deficiency(ies) identified that are	
	no	ot considered to be material weaknesses?	None reported
ī	Гуре	of auditor's report issued on compliance with major programs:	Unmodified
		udit findings disclosed that are required to be reported in lance with section 2 CFR 200.516(a)?	No
I	denti	fication of major programs:	A 1.10 Tile
	Nam	e of Federal Program or Cluster	Assistance Listing Number(s)
	(1)	WIC Special Supplemental Nutrition Program for Women, Infants, and Children	. 10.557
	(2)	Community Development Block Grants/Entitlement Grants	. 14.218
	(3)	Highway Planning and Construction	
	(4)	Coronavirus Relief Fund	
	(5)	Health Center Program Cluster:	
	()	Health Center program (Community Health Centers, Migrant	
		Health Centers, Health Care for the Homeless, and Public	
		Housing Primary Care)	93.224
		Grants for New and Expanded Services Under the Health	
		Center Program	93.527
	(6)	Provider Relief Fund and American Rescue Plan (ARP) Rural Distribution	93.498
	(7)	Temporary Assistance for Needy Families	93.558
	(0)	Child Support Enforcement	00.560
	(8)	Cinia Support Emorcement	93.563
	(8) (9)	Epidemiology and Laboratory Capacity for Infectious Diseases	
	(9)	**	

COUNTY OF CONTRA COSTA, CALIFORNIA

Schedule of Findings and Questioned Costs For the Year Ended June 30, 2021

Section I Summary of Audit Results (Continued)

Dollar threshold used to distinguish between Type A and Type B programs:

\$3,000,000

Auditee qualified as low-risk auditee?

Yes

Section II Financial Statement Findings

Finding 2021-001 – Accuracy of the Schedule of Expenditures of Federal Award Significant Deficiency

Criteria:

U.S. Code of Federal Regulations, Title 2, Part 200, section 510(b) Schedule of Expenditures of Federal Awards requires recipients of federal awards to prepare a schedule of expenditures of federal awards (SEFA) for the period covered by the entity's financial statements to accurately reflect federal awards expended and amounts provided to subrecipients for individual federal programs by assistance listing (AL) numbers.

Condition and Context:

During our audit, we identified various misstatements in the County's SEFA for the year ended June 30, 2021. The following lists the significant adjustments:

- The WIC Special Supplemental Nutrition Program for Women, Infants, and Children program (AL no. 10.557) misclassified 100% of its \$4,649,635 expenditures as COVID-19 funded.
- The Medical Assistance Program (AL no. 93.778) overstated expenditures by \$10,732,881, or 20% of the corrected amount.
- The Provider Relief Fund and American Rescue Plan (ARP) Rural Distribution program (AL no. 93.498) overstated expenditures by a net amount of \$828,348, or 3% of the corrected amount. This represents an overstatement of \$1,399,465 for funding received outside of the current reporting period and an understatement of \$571,117 for the County Fire's portion of the program.
- Public Health Emergency Preparedness program (AL no. 93.069) was overstated by \$4,298,204, or 436% of the corrected amount. Of the overstated amount, \$3,049,579 should have been reported as Epidemiology and Laboratory Capacity for Infectious Diseases (ELC) program (AL no. 93.323) and \$1,248,625 should have been reported as Public Health Emergency Response: Cooperative Agreement for Emergency Response: Public Health Crisis Response program (AL no. 93.354).
- Community Development Block Grants/Entitlement Grants (AL no. 14.218) originally reported \$3,030,178 of its non-COVID-19 funded expenditures under grant identifying number B-20-UC-060002. However, \$3,030,178 of the expenditures should have been reported under five other grant awards.

The County subsequently corrected the expenditure amounts reported in its fiscal year 2021 SEFA prior to its issuance.

COUNTY OF CONTRA COSTA, CALIFORNIA

Schedule of Findings and Questioned Costs For the Year Ended June 30, 2021

Cause:

Due to the coronavirus pandemic and other priorities, the County was challenged with staffing resources. In addition to turnover of staff, there was a need to allocate substantial County resources to address public health and safety needs while managing the significant inflow of new federal funds from the Coronavirus Aid, Relief, and Economic Security (CARES) Act.

Effect:

The County's SEFA serves as the basis in determining the audit scope, including the identification of major programs required to be audited in a given fiscal year.

Recommendation:

The County should reevaluate its process and controls for the preparation of the SEFA to ensure the completeness and accuracy of the SEFA. Considerations may include:

- Providing training or reference materials to personnel responsible for communicating federal expenditures and related information to the Office of the Auditor-Controller, to enhance understanding of SEFA reporting requirements;
- Enhancing reviews by the grant-administering departments prior to submission of program expenditures and related information to the Office of the Auditor-Controller; and
- Strengthening the review and monitoring functions, such as more detailed analytical reviews and/or reconciliations to supporting documents on a sampled basis.

Views of Responsible Officials:

Refer to the Corrective Action Plan section of this report for County management's response.

Section III Federal Award Findings and Questioned Costs

None reported.

COUNTY OF CONTRA COSTA, CALIFORNIA Schedule of Expenditures of Federal and State Awards Provided by the California Department of Aging For the Year Ended June 30, 2021

Program Title	Assistance Listing (AL) Number	Grant/ Contract Number	State Expenditures	Federal Expenditures
FEDERAL AND STATE AWARDS				
Aging Cluster				
Special Programs for the Aging - Title VII, Chapter 3 - Programs for Prevention of Elder Abuse, Neglect, and Exploitation	93.041	AP-2021-07	\$ -	\$ 14,257
Special Programs for the Aging - Title VII, Chapter 2 - Long Term Care Ombudsman Services for Older Individuals	93.042	AP-2021-07	-	57,635
Special Programs for the Aging - Title III, Part D - Disease Prevention and Health Promotion Services	93.043	AP-2021-07	-	78,327
Special Programs for the Aging - Title III, Part B - Grants for Supportive Services and Senior Centers	93.044	AP-2021-07	296,479	1,248,806
Special Programs for the Aging - Title III, Part B - Grants for Supportive Services and Senior Centers	93.044	CARES-07	-	269,065
Special Programs for the Aging - Title III, Part C - Nutrition Services	93.045	AP-2021-07	649,268	1,931,597
Special Programs for the Aging - Title III, Part C - Nutrition Services	93.045	CARES-07	-	773,012
Special Programs for the Aging - Title III, Part C - Nutrition Services	93.045	FFCRA-07	-	677,138
National Family Caregiver Support, Title III, Part E	93.052	AP-2021-07	-	522,696
National Family Caregiver Support, Title III, Part E	93.052	CARES-07	-	139,992
Nutrition Services Incentive Program	93.053	AP-2021-07		437,122
	Subtota	l Aging Cluster	945,747	6,149,647
Other Aging Programs				
State Administrative Matching Grants for the Supplemental Nutrition Assistance Program	10.561	SP-2021-07	-	59,339
State Administrative Matching Grants for the Supplemental Nutrition Assistance Program	10.561	CF-1920-07	-	1,641
State Health Insurance Assistance Program	93.324	HI-2021-07	211,441	108,748
Medicare Enrollment Assistance Program	93.071	MI-2021-07		60,694
Total Expenditures of Federal and State Awards			\$ 1,157,188	\$ 6,380,069
STATE AWARDS				
Special Deposit Fund (SDF) - State Facilities Citation Penalties	N/A	AP-2021-07	\$ 48,555	
Skilled Nursing Facility Quality and Accountability (SNFQAF)	N/A	AP-2021-07	71,089	
Public Health L&C Program Fund (PH L&C)	N/A	AP-2021-07	14,966	
Total Expenditures State Awards			\$ 134,610	

EHSD-Community Services Bureau Schedule of Child Nutritional Program Revenues For the Year Ended June 30, 2021

Child and Adult Care Food Program (CACFP) CFDA 10.558

The Child and Adult Care Food Program income represents the assistance received from the Federal government in relation to the maintenance of a subsidized food program.

The following is a summary of the total assistance received by the County and the various child development programs to which the funds were allocated for the fiscal year ended June 30, 2021.

		al Federal ssistance
State Funded Programs:		
General Child Care Program	\$	47,024
CA State Preschool Program		159,601
Other Programs:		
Head Start and Early Head Start	Will be the beautiful	55,636
Total Federal Assistance	\$	262,261

EHSD-Community Services Bureau

Supplemental Statement of Revenue and Expenditures (SSRE) CSD Contract No. 20F-3007 (Assistance Listing No. 93.569) For the Period January 1, 2020 through May 31, 2021

		1-Jan-20		1-Jul-20		Total	Total	
		through		through	Audited		Reported	Total
	3	0-Jun-20	3	1-May-21		Costs	Expenses	Budget
REVENUE								
Grant Revenue	\$	212,645	\$	664,207	\$	876,852		\$ 876,852
Total Revenue:		212,645		664,207		876,852		876,852
EXPENDITURES								
Administrative Costs								
Salaries & Wages		10,158		10,703		20,861	20,861	18,964
Fringe Benefits		5,748		6,999		12,747	12,747	13,844
Other Costs		66,446		2,815		69,261	69,261	69,261
Total Administrative Costs		82,352		20,517		102,869	102,869	102,069
Program Costs								
Salaries & Wages		102,449		132,895		235,344	235,344	235,346
Fringe Benefits		58,880		50,981		109,861	109,861	111,574
Operating Expenses		6,004		19,597		25,601	25,601	26,913
Out-of-State Travel		-		950		950	950	950
Subcontractor/Consultant Services		102,352		299,875		402,227	402,227	400,000
Total Program Costs	,	269,685		504,298		773,983	773,983	774,783
Total Expenses:	_\$_	352,037	\$	524,815	\$	876,852	\$ 876,852	\$ 876,852

EHSD-Community Services Bureau

Supplemental Statement of Revenue and Expenditures (SSRE)

CSD Contract No. 20F-3007 Discretionary (Assistance Listing No. 93.569)

For the Period January 1, 2020 through May 31, 2021

	1-Jan-21		Total		Total	
	through			Audited	Reported	Total
	31-May-21			Costs	Expenses	Budget
REVENUE						
Grant Revenue	\$	32,000	\$	32,000		\$ 32,000
Total Revenue:	5.	32,000		32,000		32,000
EXPENDITURES						
Program Costs						
Salaries & Wages		-		-	-	_
Fringe Benefits		-		-		-
Subcontractor/Consultant Services		32,000		32,000	32,000	32,000
Total Program Costs		32,000		32,000	32,000	32,000
Total Expenses:	\$	32,000	\$	32,000	\$ 32,000	\$ 32,000

^{*} No expenditures were incurred prior to January 1, 2021.

EHSD-Community Services Bureau

Supplemental Statement of Revenue and Expenditures (SSRE) CSD Contract No. 20F-3646 CARES (Assistance Listing No. 93.569) For the Period July 1, 2020 through June 30, 2021

	1-Jul-20			Total		Total	
	1	through		Audited	Reported		Total
	30-Jun-21		Costs		Expenses		Budget
REVENUE							
Grant Revenue	\$	297,295	\$	297,295	Sala		\$ 1,189,181
Total Revenue:		297,295		297,295			1,189,181
EXPENDITURES							
Administrative Costs							
Salaries & Wages		17,092		17,092		17,092	30,877
Fringe Benefits		9,705		9,705		9,705	22,539
Other Costs	.,	-		-		_	-
Total Administrative Costs		26,797		26,797		26,797	53,416
Program Costs							
Salaries & Wages		27,418		27,418		27,418	54,733
Fringe Benefits		15,586		15,586		15,586	39,954
Operating Expenses		-		-		-	44,089
Out-of-State Travel		-		-		-	-
Subcontractor/Consultant Services		142,820		142,820		142,820	996,989
Total Program Costs		185,824		185,824		185,824	1,135,765
Total Expenses:	\$	212,621	\$	212,621	\$	212,621	\$ 1,189,181

EHSD-Community Services Bureau

Supplemental Statement of Revenue and Expenditures (SSRE)

CSD Contract No. 20F-3646 Discretionary (Assistance Listing No. 93.569)

For the Period July 1, 2020 through June 30, 2021

	1-Jul-20 through 30-Jun-21		Total Audited Costs		Total Reported Expenses]	Total Budget
REVENUE							
Grant Revenue	\$	-	\$	-		\$	40,370
Total Revenue:				-			40,370
EXPENDITURES							
Program Costs							
Salaries & Wages		-		-	-		-
Fringe Benefits		-		-	-		-
Subcontractor/Consultant Services				_			40,370
Total Program Costs		-			_		40,370
Total Expenses:	\$	-	\$		\$ -	\$	40,370

EHSD-Community Services Bureau

Supplemental Statement of Revenue and Expenditures (SSRE)

CSD Contract No. 21F-4408 Discretionary (Assistance Listing No. 93.569)

For the Period July 1, 2020 through June 30, 2021

	1-Jul-20 through 30-Jun-21		Total Audited Costs		Total Reported Expenses]	Total Budget
REVENUE	15.						
Grant Revenue	\$	-	\$	-		\$	28,250
Total Revenue:		-		-			28,250
EXPENDITURES							
Program Costs							
Salaries & Wages		-		-	-		1,170
Fringe Benefits		-		_	-		854
Subcontractor/Consultant Services		_					26,226
Total Program Costs		-		-	-		28,250
Total Expenses:	\$		\$	-	\$ -	\$	28,250

EHSD-Community Services Bureau

Supplemental Statement of Revenue and Expenditures (SSRE)

CSD Contrat No. 21F-4007 (Assistance Listing No. 93.569)

For the Period July 1, 2020 through June 30, 2021

		1-Jul-20		Total	Total	
		through	Audited		Reported	Total
	3	30-Jun-21		Costs	Expenses	Budget
REVENUE						
Grant Revenue	\$	219,213	\$	219,213		\$ 876,852
Total Revenue:		219,213		219,213		876,852
EXPENDITURES						
Administrative Costs						
Salaries & Wages		3,184		3,184	3,184	19,561
Fringe Benefits		70		70	70	14,279
Other Costs		-		-	-	70,500
Total Administrative Costs		3,254		3,254	3,254	104,340
Program Costs						
Salaries & Wages		78,469		78,469	78,469	233,217
Fringe Benefits		56,494		56,494	56,494	108,134
Operating Expenses		6,915		6,915	6,915	22,112
Out-of-State Travel		-		-	-	_
Subcontractor/Consultant Services		23,480		23,480	23,480	409,049
Total Program Costs		165,358		165,358	165,358	772,512
Total Expenses:	\$	168,612	\$	168,612	\$ 168,612	\$ 876,852

EHSD-Community Services Bureau

Supplemental Statement of Revenue and Expenditures (SSRE) CSD Contract No. 20B-2005 (EHA16) (Assistance Listing No. 93,568) For the Period October 1, 2019 through June 30, 2021

	1-Oct-19 through 30-Jun-20		1-Jul-20 through 30-Jun-21		Total Audited Costs		Total Reported Expenses		Total Budget
REVENUE						_			
Grant Revenue	_\$_	537,514	\$	363,420	\$	900,934	NEW REAL PROPERTY.	\$	1,132,577
Total Revenue:		537,514		363,420		900,934			1,132,577
EXPENDITURES									
Assurance 16 Costs									
Assurance 16		159,916		98,013		257,929	257,929		257,929
Administrative Costs									
Administrative Costs		120,021		80,931		200,952	200,952		257,929
Total A-16/Administration Costs		279,937		178,944		458,881	458,881		515,858
Program Support Costs									
Intake		122,461		74,025		196,486	196,486		246,688
Outreach		99,757		54,423		154,180	154,180		154,180
Training & Technical Assistance		26,619		21.823		48,442	48,442		61,672
Total Program Support Costs		248,837		150,271		399,108	399,108		462,540
Program Services Costs									
ECIP Emergency Heating and Cooling Services		8,740		34,205		42,945	42,945		154,179
Total Expenses:	\$	537,514	\$	363,420	\$	900,934 \$	900,934	<u> </u>	1,132,577

EHSD-Community Services Bureau

Supplemental Statement of Revenue and Expenditures (SSRE)

CSD Contract No. 21B-5005 (EHA16) (Assistance Listing No. 93.568)

For the Period November 1, 2020 through June 30, 2022

		l-Nov-20 through 60-Jun-21	Total Audited Costs	Total Reported Expenses	 Total Budget
REVENUE			-		
Grant Revenue	_\$	245,110	\$ 245,110		\$ 1,028,290
Total Revenue:		245,110	245,110		1,028,290
EXPENDITURES					
Assurance 16 Costs					
Assurance 16		80,443	80,443	80,443	233,954
Administrative Costs					
Administrative Costs		26,210	26,210	26,210	233,954
Total A-16/Administration Costs		106,653	106,653	106,653	467,908
Program Support Costs					
Intake		66,482	66,482	66,482	224,153
Outreach		56,293	56,293	56,293	140,096
Training & Technical Assistance		15,682	15,682	15,682	56,038
Total Program Support Costs		138,457	138,457	138,457	420,287
Program Services Costs					
ECIP Emergency Heating and Cooling Services					140,095
Total Expenses:	_\$	245,110	\$ 245,110	245,110	\$ 1,028,290

EHSD-Community Services Bureau

Supplemental Statement of Revenue and Expenditures (SSRE) CSD Contract No. 20B-2005 (WX) (Assistance Listing No. 93.568) For the Period October 1, 2019 through June 30, 2021

	1	-Oct-19	1-Jul-20		Total	Total		
	through		through	Audited		Reported	Total	
	3	0-Jun-20	30-Jun-21		Costs	Expenses		Budget
REVENUE								
Grant Revenue	\$	773,767	\$ 506,329	\$	1,280,096		\$	1,280,226
Total Revenue:		773,767	506,329		1,280,096			1,280,226
EXPENDITURES								
Weatherization Program Costs								
Intake		23,720	31,563		55,283	55,283		102,418
Outreach		14,458	7,821		22,279	22,279		64,011
Training and Technical Assistance		40,122	15,078		55,200	55,200		64,011
Total Program Costs:		78,300	54,462		132,762	132,762		230,440
Weatherization Direct Program Costs								
Weatherization Activity Expenditures		695,467	451,867		1,147,334	1,147,334		1,049,786
Total Expenses:	\$	773,767	\$ 506,329	S	1,280,096	\$ 1,280,096	s	1,280,226

EHSD-Community Services Bureau

Supplemental Statement of Revenue and Expenditures (SSRE)
CSD Contract No. 21B-5005 (WX) (Assistance Listing No. 93.568)
For the Period November 1, 2020 through June 30, 2022

		l-Nov-20	Total	Total	l	
		through	Audited	Report	ed	Total
	3	30-Jun-21	Costs	Expens	ses	Budget
REVENUE	11		ATTEMPT TO THE			
Grant Revenue	\$	529,846	\$ 529,846			\$ 1,162,508
Total Revenue:	_	529,846	529,846			1,162,508
EXPENDITURES						
Weatherization Program Costs						
Intake		15,987	15,987	15,	987	93,001
Outreach		8,729	8,729	8,	729	58,125
Training and Technical Assistance		6,500	6,500	6,	500	58,125
Total Program Costs:		31,216	31,216	31,	216	209,251
Weatherization Direct Program Costs						
Weatherization Activity Expenditures		498,630	498,630	498,0	530	953,257
Total Expenses:	\$	529,846	\$ 529,846	\$ 529,8	346	\$ 1,162,508

EHSD-Community Services Bureau

Supplemental Statement of Revenue and Expenditures (SSRE)

CSD Contract No. 20U-2554 CARES (EHA16) (Assistance Listing No. 93.568)

For the Period July 1, 2020 through December 31, 2021

		1-Jul-20	Total	Total		
	through		Audited	Reported	Total	
	3	0-Jun-21	Costs	Expenses		Budget
REVENUE	X					
Grant Revenue	\$	201,360	\$ 201,360		\$	317,141
Total Revenue:		201,360	201,360			317,141
EXPENDITURES						
Assurance 16 Costs						
Assurance 16		58,712	58,712	58,712		58,712
Administrative Costs						
Administrative Costs		21,955	21,955	21,955		58,712
Total A-16/Administration Costs		80,667	80,667	80,667		117,424
Program Support Costs						
Intake		58,412	58,412	58,412		79,849
Outreach		46,765	46,765	46,765		49,906
Training & Technical Assistance		15,516	15,516	15,516		19,962
Business Continuation Plan Costs	yy:	-				50,000
Total Program Support Costs		120,693	120,693	120,693		199,717
Total Expenses:	\$	201,360	\$ 201,360	\$ 201,360	\$	317,141

EHSD-Community Services Bureau

Supplemental Statement of Revenue and Expenditures (SSRE)

CSD Contract No. 20C-6004 (Assistance Listing No. 81.042)

For the Period June 1, 2020 through June 30, 2021

		1-Jul-20	Total	Total	
		through	Audited	Reported	Total
	3	0-Jun-21	Costs	Expenses	Budget
REVENUE					
Grant Revenue	\$	104,788	\$ 104,788		\$ 125,000
Total Revenue:	_	104,788	104,788		125,000
EXPENDITURES					
Administration					
Administrative Costs		7,060	7,060	7,060	7,092
Training & Technical Assistance					
Training & Technical Assistance		3,082	3,082	3,082	14,626
Program Costs					
Intake		3,740	3,740	3,740	3,746
Outreach		335	335	335	2,498
Direct Program Activities		-	-	-	52,022
General Overhead Costs		5,749	5,749	5,749	12,488
Other Program Costs		83,801	83,801	83,801	4,995
Client Education		1,022	1,022	1,022	2,495
Health and Safety Activities		-	-	-	25,038
Total Program Costs	F 	94,647	94,647	94,647	103,282
Total Expenses:	\$	104,788	\$ 104,788	\$ 104,788	\$ 125,000

Contra Costa County

Robert R. Campbell Auditor-Controller

625 Court Street

Martinez, California 94553-1282

Phone (925) 335-8600

Fax (925) 646-2649



Harjit S. Nahal Assistant Auditor-Controller

Corrective Action Plan Year Ended June 30, 2021

Finding 2021-001 – Accuracy of the Schedule of Expenditures of Federal Award Significant Deficiency

The Office of the Auditor-Controller will work with the Office of the County Administrator and County departments to determine the best approach to ensure accuracy of the Countywide SEFA. Additionally, using available resources, the Office of the Auditor-Controller has implemented several processes and procedures to promote the quality of the reported SEFA information.

- The Office of the Auditor-Controller provides each department with a copy of the prior year SEFA
 and has each department address whether or not their prior year grants had any current year
 expenditures. If a prior year grant did not have any current year expenditures, the department
 provides an explanation.
- The Office of the Auditor-Controller compares the current year SEFA to the prior year SEFA to determine if any programs have been deleted. That comparison is then used to investigate any discrepancies.
- The Office of the Auditor-Controller requires departments to provide a schedule of any costs disallowed by grantors.
- In January 2023, the County is implementing a new finance system that will provide departments with grant tracking functionality.

The Office of the Auditor-Controller also has organized multiple venues for educating operating departmental staff in Single Audit reporting and compliance.

- On June 2, 2021, the County's external auditors conducted a work session for operating departmental staff to review Single Audit reporting requirements and deficiencies that were detected during the Fiscal Year End June 30, 2020, Single Audit process.
- The Office of the Auditor-Controller and the County's external auditors will be scheduling a work session for departmental staff to review Single Audit reporting requirements and deficiencies that were detected during the Fiscal Year End June 30, 2021, Single Audit process.

Effective with the Fiscal Year End June 30, 2021, Single Audit, departments with SEFA reporting findings are providing their corrective action plans for the prevention of future SEFA errors. The corrective action plans provided by the departments are as follows:

Health Services Department-WIC Special Supplemental Nutrition Program

In order to ensure that Public Health submits accurate SEFA information to the Office of the Auditor-Controller, Internal Audit division, management of Health Services-Public Health will conduct a final review of the completed SEFA prior to submission. To ensure that grants are reported under the correct program, the SEFA will also be compared to the prior year submission for accuracy. Public Health Finance will confirm the Countywide SEFA provided by Internal Audit for review prior to submission to the external auditors is accurate and complete.

New grants will be confirmed by Health Services-Public Health's management by reviewing Public Health's internal listing of all current grants (new and previous), to ensure all federal grants are reported on Public Health's SEFA listing.

Employment and Human Services Department-Medical Assistance Program

The Office of the Auditor-Controller compiles the Countywide SEFA from information provided by County departments. Due to a revision of the Employment and Human Services Department's SEFA during the audit of the program, expenditures were duplicated on the Countywide SEFA causing an overstatement of \$10,732,881. To ensure accuracy of the Countywide SEFA, the Office of the Auditor-Controller has implemented an additional process to ensure a second review is performed to prevent overstatements.

Health Services Department-Provider Relief Fund and American Rescue Plan Rural Distribution

The Health Services Department will require appropriate finance managers to make sure that any new and latest Federal guidelines on SEFA reporting for COVID-19 grants are followed. This process will ensure that grants are reported accurately in the correct reporting period.

Health Services Department-Public Health Emergency Preparedness Program

In order to ensure that Public Health Finance provides the correct AL# on their SEFA, accountants will be required to confirm the correct AL# with the grantor. This documentation will be required to be submitted with Single Audit Questionnaire packet and will be verified during Health Services-Public Health's management review. Management will compare the AL# provided by the grantor against what was provided by the accountant to verify accuracy in their SEFA reporting.

Conservation and Development Department-Community Development Block Grants/Entitlement Grants

County CDBG staff will continue to report total expenditures for the program for the fiscal year. Moving forward, County CDBG staff will provide all the grant agreement award numbers that are associated to the program year that a project appears in the County's CDBG Action Plan. For example, if a project was awarded CDBG funds in the FY 2019/20 program year (which would be associated with the B-19 grant agreement number) and that project has expenditures in FY 22/23, County CDBG staff would report in the FY 22/23 SEFA those expenditures but also indicate and include in the SEFA the B-19 grant agreement number.

Contra Costa County

Robert R. Campbell Auditor-Controller

625 Court Street Martinez, California 94553-1282 Phone (925) 335-8600 Fax (925) 646-2649



Harjit S. Nahal Assistant Auditor-Controller

Schedule of Prior Year Findings and Questioned Costs Year Ended June 30, 2021

Financial Statement Findings:

None reported.

Federal Audit Findings:

Finding 2018-001-Wage Rate Requirements:

(Significant Deficiency in Internal Control Over Compliance) Highway Planning and Construction (HPC) Program Assistance Listing Number 20.205

Current Status:

Public Works identified procedure and documentation improvements to ensure compliance with the Wage Rate Requirement and that all certified payroll is received prior to the issuance of payment to the contractor. The "checklist" utilized in the review and approval process of invoices will be revised to include certified payroll for both the primary contractor and all subcontractors. Invoices are not approved for payment until the checklist is completed. We have identified two opportunities to include additional notation to the contractor regarding the requirement for certified payroll. A specific notice will be made to the front of the Special Provisions to point out Section 7-1.03K(3) Certified Payroll Records of the Caltrans Standard Specifications to the contractor's attention, specifying the requirement for weekly certified payroll, including all subcontractors, as part of the invoicing process and prior to any approval for payments. An additional item will be added on the Preconstruction Checklist to the contractor regarding the requirement of certified payroll.

As of June 30, 2021, modifications to the forms identified, training for staff, and implementation was still in progress. Implementation, including finalizing updated forms, was completed in September 2019. However, additional staff training, including updating staff procedures manual, and procedure modifications were identified to ensure implementation of corrective action. In November 2021, corrective action included updating contract language to incorporate a note to the Special Notices section of the Special Provisions, updating the staff procedures manual, and annual training of project managers and resident engineers. Also, additional documentation is required for subcontractors and a 10% deduction for an omission of a certified payroll report to ensure implementation of corrective action.

Contact person responsible for corrective action plan:

Diana Oyler, Chief of Fiscal Services Contra Costa County Public Works Department

Joe Yee, Deputy Director Contra Costa County Public Works Department

2022 CSBG ONSITE PROGRAM MONITORING VISITS

EOC Member	Subrecipient
Monisha Merchant	Monument Crisis Center
Ajit Kaushal	White Pony & Shelter Inc Bay Area Legal Aid
Sofia Navarro	Monument Impact SI Program & Loaves and
	Fishes
Latonia Peoples Stokes	Opportunity Junction & St. Vincent de Paul
Desire Medlen	Opportunity Junction & St. Vincent de Paul
Brendan Foley** (needs virtual option)	Hope Solutions & Contra Costa Clubhouse
Devlyn Sewell	Rising Sun
Renee Zeimer	STAND! And BACR
Noe Gudino	Lao Family Community Development
Alison McKee	Greater Richmond Interfaith Program

Note: The agencies shown here with a strike-through are not current subrecipients for the 2022-23 CSBG Contract Year.

Scheduling: Christina will reach out to each EOC member/team to schedule the visit. Christina will be accompanying each EOC member/Team on the visit and will set up Zoom for those who cannot attend in person. Visits will occur between October 17 and November 18. (Some will be scheduled by the 10/13/22 meeting and will be shared then).

Tools: There is an onsite monitoring tool for use by EOC and Christina and a File Review Tool to be used by Christina. These are included in your 10/13/2022 EOC Meeting Packet

Supplemental Documents: Each member/team will have a copy of the close out budgets for the 2021-22 contract year to discuss during the visit and a copy of the 2022-23 contract service plan for the subrecipient.

Non-Compliances: Any need for corrections identified by these visits will require a corrective action plan by the subreceipient that will be due one month from the date the report is submitted to them. Staff will manage this part of the process and report out to the EOC in January.



Contra Costa County Employment & Human Services Department Community Services Bureau



		CSBG Site Moni	toring Evalua	ation	
	Site Location: Site Representative: EOC Representative:			Date of Visit: Title: Time of Visit	
	CSB Representative: Purpose of Facility			21-23 CSBG Amount	
Attac	h Mission Statement or Brochur	e(s)			
Does	the Service Provider Mission Sup	oport the EOC Mission	Statement?	Yes 🗌	No 🗌
Site P	rogram(s) (Check all Applicable	Programs):			
	Education		Medical		
	☐ Job Training		Probation		
	Housing		After School	ol Program	
	Emergency Shelter Childo	are	Tutoring		
	Transportation		Others: skil	ll-building	
Interv	ation served (i.e. families, specif riew Questions: ow does your program receive r				ach, Schools, Corrections
S	elf, Other)				
➤ H	ow many client(s) does the facili	ty support? Daily:	Weekly:	Monthly:	Annual:
> N	umber staff employed:	Volunteers:			
► Is	staffing fully in place for your C	SBG funded program?	If not, why?		
> v	/hat screening criteria are used t	to determine eligibility	?		
> v	/hat obstacles do your clients fa	ce before, during, and	after your progra	m? (i.e. unemplo	yment, housing, etc)
⊳ Ir	general, is your program well k	nown and received po	sitively in the com	nmunity?	
	/hat issues/barriers have you en nese problems? Are any of these	•	•		you taking to address

> Are there other issues or facets of your program of which you would like the EOC to be aware?



Contra Costa County Employment & Human Services Department Community Services Bureau



Environment Observation:

	Lowest	-		Н	lighest
1. Was the facility clean?	1	2	3	4	5
2. Was the staff professional and easily to be identified?	1	2	3	4	5
3. Was the facility organized and professional?	1	2	3	4	5
4. How were the clients interacting with staff?	1	2	3	4	5
5. What is your overall perception of the facility?	1	2	3	4	5

Contract Service Activities:	
Activity:	Status:
Review of 2021-22 Closeout Budgets:	
Did Provider Spend Down Entire Contract?	If not, explain:
NOTES:	
mprovement(s) / Recommendations:	



File REVIEW Tool:

CSBG Client File Requirements

County/Staf	taff Name: Name of Client:	Date:
Program:	Revie	wed by:
☐ Appli	plication for services (agency specific)	
	o Collect demographics (CSBG Annual Report- Module 4	All Characteristics)
0	The state of the public of the	
0	o File must have copies of income verification for eligibil	ity confirmation and audit purposes
0	o Residency verification (lives in the county) or homeles	s (hotel receipt or self-
	declaration/perjury statement)	
	NOTE: CSBG does not require legal status or legal resid	lency for services to be provided
0	o Copies of ID or verification of identity	
□ Intak	ake Assessment	
0	o Based on Service Domain	
0	 Intake – Entrance to program date 	
0	o Assessment period: Monthly or Quarterly	
0	 Exit- Upon completion of program (track outcomes) 	
0	o Outcomes documented for CSBG Annual Report (Modu	le 4)
□ Case l	se Notes	
0	o Completed when having any contact with the client in-	person, by phone, by mail or referral(s
	status/completion.	
0	3	e notes will be reviewed by
	audit/monitoring by funder.	
□ Docui	cuments	
0	1 / 1	
0	1	
0	1	ncies/partners
0	1 1	1
0	1 8 8	
0	, 8	d by client/family to meet case plan
	sed Cases	
0	r	
0	P	
0	the state of the s	al a sin a
0	<i>y</i> 01 0 7	_
0	o Retain records/file for a 5-year period, after closing the	e case.

Quarterly Reviews

CSBG Contract Renewal - New Content Added to Service Plans

Note for EOC: New content added to Service Plan agreements require County Counsel approval prior to becoming finalized into executed contracts.

Funding Disclaimer

Funding for this Contract is contingent upon CSD CSBG funding allocated and awarded to Contra Costa County. Funding terms and conditions are subject to change at the discretion of CSD.

Program Monitoring

A. Program Monitoring

a. Monitoring Frequency

Monitoring will take place during the Contract term and will occur on an ongoing basis throughout the term. A full-scale on-site monitoring review will be conducted annually. On-site visits will be scheduled and conducted randomly throughout the Contract term.

b. Monitoring Methods

A variety of inspection methods may be used to evaluate the contractor's performance, including, but not limited to:

- Desk reviews, including a review of contractor's quarterly reports;
- On-site evaluations and monitoring;
- Review of contractor's administrative, programmatic and fiscal records;
- Review of participant case files; and
- Evaluation of complaints from any source.

c. On-Site Visits

The on-site review may be on either an announced or unannounced basis. When visits are announced or pre-scheduled, the County will schedule a mutually agreed upon date and time with the contractor. Prior to the on-site visit, the County will provide contractor with a Checklist of Documents requested that will be reviewed during the visit. The County will ask that the contractor staff be present during the entirety of the visit to answer questions and also have all identified documents available for review. Unannounced site visits are performed as deemed necessary by the

County and are intended to give the County assurance that observations made during announced visits are representative of the agency's on-going operating practices.

d. Monitoring Reports

A Monitoring Report shall be issued to the contractor within ten (10) business days after the site visit. The report shall include a letter that identifies the contract number, the date of the on-site visit, the name of County who conducted the monitoring, and the period for which monitoring occurred, and in general terms, the findings resulting from the monitoring conducted.

e. Documentation

During the term of the Contract, the County must maintain on file all monitoring tools and supporting documentation used to conduct the Contract monitoring and prepare the monitoring report. Additionally, any Corrective Action Plans and supporting documentation should be maintained in the Contract folder.

- f. Fiscal and administrative monitoring will be conducted by EHSD Administrative staff and not CSBG Program staff. Refer to section IV. Sub recipient monitoring below. *Note for EOC: section IV created by EHSD Admin Fiscal.*
- B. County may place Contractor on a Corrective Action Plan if it is determined through program and fiscal monitoring the Contractor has failed to comply with contractual provisions outlined in this Contract.

Note to EOC: content taken from CSB Quality Assurance Monitoring Plan for CSBG

Attestation Form

County will reimburse Contractor for its actual allowable costs incurred performing program services requested on County Demand Form D-15 and supported by evidence of provision of eligible services as documented on Attachment B, Monthly Fiscal Expenditure Report CSD 425 Budget Form (Rev 10/19). Contractor will also provide Attachment F, Invoice Attestation 45 CFR 75.403 2CFR 200.403 Form with each monthly D-15. *Note for EOC: Attestation form created by EHSD Admin Fiscal*.

Quarterly Report Deadlines

Contractor will submit quarterly reports of quantifiable data, including enrollment, completion, and outcomes to ensure all objectives are met at the end of the grant year on Attachment C, CSBG Quarterly Report Form, attached hereto and incorporated herein. Quarterly Reports are due as follows. *Note for EOC: Quarterly template created by CSB staff.*

- Quarter 1 from March 2023 to May 2023 due on June 12, 2023
- Quarter 2 from June 2023 to August 2023 due on September 8, 2023
- Quarter 3 from September 2023 to November 2023 due on December 8, 2023
- Quarter 4 from December 2023 to February 2024 due on March 8, 2024

ATTESTATION

Compliance with 45 CFR 75.403 (g), 2 CFR 200.403 Undocumented accrued liabilities are not billed to EHSD Invoice Payment

I acknowledge, with my signature below, that the current attached invoice and supporting documentation represent allowable expenditures for the period this invoice is submitted.

I understand that I must provide detailed documentation to support all allowable costs billed.

I understand that if I receive reimbursement and/or a refund/credit for a previously submitted allowable cost, I must notify Employment and Human Service Department (EHSD) immediately and provide copies of the reimbursement and/or refund with reference to the paid invoice. EHSD will advise the proper handling of the reimbursement and/or refund/credit.

I declare under the penalty of perjury, under the laws of the state of California, that what I stated above is true and correct.

Contract Name		Contract N	umber
Subrecipient _			
	Printed Name		Signature
Contractor			
	Printed Name		Signature
Title			
Date			

ECFR 45 CFR 75.403

Except where otherwise authorized by statute, costs must meet the following general criteria in order to be allowable under Federal awards:

- (a) Be necessary and reasonable for the performance of the Federal award and be allocable thereto under these principles.
- (b) Conform to any limitations or exclusions set forth in these principles or in the Federal award as to types or amount of cost items.
- (c) Be consistent with policies and procedures that apply uniformly to both federally-financed and other activities of the non-Federal entity.
- (d) Be accorded consistent treatment. A cost may not be assigned to a Federal award as a direct cost if any other cost incurred for the same purpose in like circumstances has been allocated to the Federal award as an indirect cost.
- (e) Be determined in accordance with generally accepted accounting principles (GAAP), except, for state and local governments and Indian tribes only, as otherwise provided for in this part.
- (f) Not be included as a cost or used to meet cost sharing or matching requirements of any other federally-financed program in either the current or a prior period. See also § 75.306(b).
- (g) Be adequately documented. See also §§ 75.300 through 75.309.

2 CFR 200.403 Factors affecting allowability of costs.

Except where otherwise authorized by statute, costs must meet the following general criteria in order to be allowable under Federal awards:

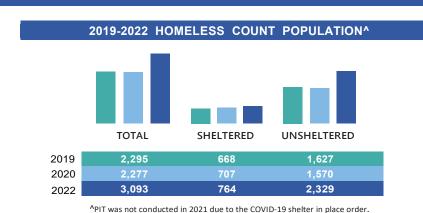
- (a) Be necessary and reasonable for the performance of the Federal award and be allocable thereto under these principles.
- (b) Conform to any limitations or exclusions set forth in these principles or in the Federal award as to types or amount of cost items.
- (c) Be consistent with policies and procedures that apply uniformly to both federally-financed and other activities of the non-Federal entity.
- (d) Be accorded consistent treatment. A cost may not be assigned to a Federal award as a direct cost if any other cost incurred for the same purpose in like circumstances has been allocated to the Federal award as an indirect cost.
- (e) Be determined in accordance with generally accepted accounting principles (GAAP), except, for state and local governments and Indian tribes only, as otherwise provided for in this part.
- (f) Not be included as a cost or used to meet cost sharing or matching requirements of any other federally-financed program in either the current or a prior period. See also § 200.306(b).
- (g) Be adequately documented. See also §§ 200.300 through 200.309 of this part.
- (h) Cost must be incurred during the approved budget period. The Federal awarding agency is authorized, at its discretion, to waive prior written approvals to carry forward unobligated balances to subsequent budget periods pursuant to § 200.308(e)(3).

CONTRA COSTA

2022 HOMELESS POINT-IN-TIME COUNT & SURVEY

Every year, Contra Costa County conducts a comprehensive count of people experiencing homelessness to measure the prevalence of homelessness across the county. This data is important to help identify local needs, determine the best practices for our community, and compare our experiences with other communities in the bay area.

The 2022 Point-in-Time Count was a community-wide effort to identify sheltered and unsheltered people in the county on the night of February 23rd, 2022. In the weeks following the street count, a survey was administered to 326 people experiencing homelessness; the majority of which were unsheltered the night of the count. This data captures the experiences and characteristics of the unsheltered population and supplements the full count data.



LENGTH OF TIME IN CONTRA COSTA COUNTY*



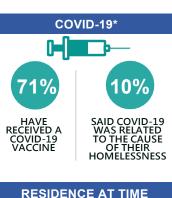
5% < 1 YEAR

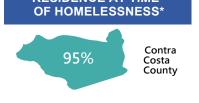
13% 1-4 YEARS

5%

5% 77% 5-9 YEARS 10 YEARS+

AGE					
	4% UNDER 18 YEARS				
7% 18-24 YEARS	89% 25 YEARS+				





	GENDER			
55 %	Q 41%	5 %		
MALE	FEMALE G	QUESTIONING TRANSGENDER ENDER NON- BINARY		
LODTOLA LOTATUO:				

LGBTQIA+ STATUS*

5%

OF SURVEY RESPONDENTS IDENTIFIED AS LGBTQIA+

RACE/ETHNICITY

TOP RESPONSES[△]

51%	32%	
WHITE	BLACK	
	9% AMERICAN INDIAN/ALASKA NATIVE	
24%	76%	

76% NON-LATINX

Total

2022 SHELTERED/ UNSHELTERED POPULATION

25%

75%
UNSHELTERED

2019 & 2022 TOTAL UNSHELTERE	D
POPULATION BY CITY & REGION	

POPULATIO	N BY CITY & R	EGION
City	2019	2022
WE	ST COUNTY	
Crockett	12	6
El Cerrito	8	31
El Sobrante	16	13
Hercules	1	0
North Richmond	38	31
Pinole	3	53
Richmond	333	632
Rodeo	41	27
San Pablo	58	84
Total	510	877
CEN ⁻	TRAL COUNTY	
Alamo	N/A	3
Clayton	N/A	0
Concord	350	436
Danville	N/A	8
Lafayette	3	6
Martinez	156	106
Moraga	N/A	4
Orinda	N/A	2
Pacheco	10	30
Pleasant Hill	59	58
San Ramon	1	27
Walnut Creek	99	74
Total	678	754
EA	ST COUNTY	
Antioch	226	342
Bay Point	57	23
Bethel Island	1	0
Brentwood	14	69
Discovery Bay	N/A	0
Oakley	13	43
Pittsburg	128	221



698

439

LATINX

SLEEP SETTING ON THE NIGHT OF **THE COUNT***



TFNT



20% **EMERGENCY**

SHELTER



OUTDOORS

STREETS/

PARKS

15%







RECREATIONAL VFHICL F

CAR

TRANSITIONAL VAN HOUSING

ABANDONED **BUILDING**

HOUSEHOLD BREAKDOWN

SINGLE ADULTS



21% Sheltered

79% Unsheltered

2,877 Individuals in 2,668 Households

PEOPLE IN FAMILIES



70% Sheltered

30% Unsheltered

74 Families with 213 Members

UNACCOMPANIED CHILDREN AND TRANSITION-AGE YOUTH



18%

82% Unsheltered

Sheltered 213 Individuals in 183 Households

SELECT POPULATIONS

CHRONIC HOMELESSNESS



27% Sheltered

73% Unsheltered

1,567 Individuals

VETERANS



27% Sheltered

Unsheltered 130 Individuals

SERIOUS MENTAL ILLNESS



24% Sheltered

76% Unsheltered

1,287 Individuals

FIRST EPISODE OF HOMELESSNESS*

21%

ARE EXPERIENCING THEIR FIRST EPISODE OF HOMELESSNESS

DURATION OF CURRENT EPISODE OF HOMELESSNESS*



3% 1-30

DAYS

12% 1-11 **MONTHS**

85%

A YEAR OR MORE

AGE AT FIRST EPISODE OF HOMELESSNESS'



4% 0-17

18% 18-24

78%

25+

PRIMARY CONDITION THAT LEAD TO HOMELESSNESS+ TOP 6 RESPONSESA*

27%

ARGUMENT WITH FAMILY/ FRIEND/ROOMATE

23%

EVICTION/ **FORECLOSURE**

20% SUBSTANCE

USE

14% MENTAL **HEALTH ISSUES**

12% FAMILY/DOMESTIC VIOLENCE

12% DIVORCE/ **SEPARATION**

SELF REPORTED **HEALTH+***

Current health conditions that may affect the housing stability or employment of those experiencing homelessness.



PSYCHIATRIC OR EMOTIONAL CONDITIONS



ALCOHOL & DRUG USE



PTSD



CHRONIC HEALTH PROBLEMS



PHYSICAL DISABILITY



DEVELOPMENTAL DISABILITY



INJURY

TRAUMATIC BRAIN

ILLNESS

DISABLING CONDITIONS*





LEAST ONE DISABLING CONDITION

A disabling condition is defined by HUD as a developmental disability, HIV/AIDS, or a long-term physical or mental impairment that impacts a person's ability to live independently but could be improved with stable housing.

FOSTER CARE*

15%

Of survey respondents have been in the foster care system.

EMPLOYMENT STATUS*

12%

Of survey respondents were currently unemployed.

JUSTICE SYSTEM INVOLVEMENT*

of survey respondents spent one or more nights in jail/ prison in the past year.

SELECT POPULATION DEFINITIONS

CHRONICALLY HOMELESS

An individual with one or more disabling conditions or a family with a head of household with a disabling condition who:

» Has been continuously homeless for 1 year or more and/or; » Has experienced 4 or more episodes of

homelessness within the past 3 years.

VETERANS

Persons who have served on active duty in the Armed Forces of the United States. This does not include inactive military reserves or the National Guard unless the person was called up to active duty.

FAMILIES

A household with at least one adult member (persons 18 or older) and at least one child member (persons under 18).

UNACCOMPANIED YOUTH & YOUNG ADULTS

Youth under the age of 18 and young adults between the ages of 18 and 24 years old (TAY) who are experiencing homelessness and living without a parent or legal guardian.

For more information about Contra Costa County's Continuum of Care on Homelessness, please visit: https://cchealth.org/h3/coc/ Source: Applied Survey Research, 2022, Contra Costa County Homeless Census & Survey, Watsonville, CA.

⁺ Multiple response question, results may not add up to 100%.

 $[\]Delta$ Only displaying top responses, all response data is available upon request.

Survey data is representative of the unsheltered population. Note: Some percentages have been round to ensure the total equals 100%.



BOARD OF DIRECTORS

August 29, 2022

Carol Ann Barber Linda Best Maria Capote Raushanah Davis Kevin Dilworth Marc Gallo Kathy Jones Young Kim Kenneth Leung Pamela Powers Renee Reid Matt Riley Donna Rucker Tara Dale Sanders Justin Santiago Tom Ramirez Matt Tillman Karolyn Wilhelmsen

CCC Community Services Bureau Attn: Christina Reich 1470 Civic Ct., ste 200 Concord, CA 94520

Dear Christina and staff,

On behalf of all of us at Opportunity Junction, I want to express my deepest gratitude for your recent donation of COVID-19 PPE Supplies, received on 8/19/2022.

ADVISORY COUNCIL

Iris Archuleta Keith Archuleta Jodi Avina Jacqueline Bhagavan Christine Bonifacio Sandy Bustillo George Carter Val Davis Osbaldo Garcia Sue George Hon. Steven Glazer Hon. Federal Glover Dr. Laurie Huffman Jim Jakel

Rick Kaiser Christine Lambert Angela Lowrey Curtis McAdams Meryl Natchez Richard Pagano Sharon Pappas Nancy Parent Ricardo M. Perez Laurie Phillips Adriana Ponce-Matteucci Ashrita Prasad Juan Prieto Debra Rivera Hon. Kevin Romick Jackie Seeno

Ame Simonsen

Tonya Smith

René Tucker David Wahl

Charlotte Will Alma Williams

Thanks to you and other consistent and generous supporters, we have been able to sustain and expand our job training offerings this year. We now offer Certified Nursing Assistant job training in our Antioch office (in addition to partnering to provide the training at Mt. Diablo Adult Education). And our Administrative Careers Training program has returned to the office, where graduates can once again ring the bell when they leave with a job.



None of this would be possible without supporters like you.

We appreciate your commitment to improving our community, and we thank you for your generosity.

With gratitude,



Alexis Bonn Director of Development

Opportunity Junction is a nonprofit, charitable organization and is tax exempt under section 501(c)(3) of the Internal Revenue Code. Our tax ID number is #68-0459131. No goods or services were provided in connection with this donation.

www.OpportunityJunction.org | 3102 Delta Fair Boulevard, Antioch, CA 94509 | 925.776.1133

Opportunity Junction helps motivated Contra Costa job seekers develop the skills and confidence to launch careers that lead to financial security.